

PHOTOGRAPHS OF THE TEST CONFIGURATION

CONDUCTED EMISSION TEST

(For PART 22) (TEST MODE B)









RADIATED EMISSION TEST

(For PART 22)

(TEST MODE A) (X AXIS)









RADIATED EMISSION TEST

(For PART 22) (TEST MODE A) (Y AXIS)







RADIATED EMISSION TEST

(For PART 22)

(TEST MODE A) (Z AXIS)

