

Appendix B. Test Photos

FCC ID: VQF-RT3592BC8 Page No. : 1 of 10





1. Photographs of Conducted Emissions Test Configuration

Test Mode: Mode 1 (Ant. A)



FRONT VIEW



REAR VIEW

FCC ID: VQF-RT3592BC8 Page No. : 2 of 10





Test Mode: Mode 2 (Ant. B)



FRONT VIEW



REAR VIEW

FCC ID: VQF-RT3592BC8 Page No. : 3 of 10





2. Photographs of Radiated Emissions Test Configuration

Test Configuration: 9kHz ∼30MHz

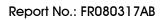


FRONT VIEW



REAR VIEW

FCC ID: VQF-RT3592BC8 Page No. : 4 of 10





Test Configuration: 30MHz~1GHz
Test Mode: Mode 1 / Mode 3 (Ant. A)



FRONT VIEW



REAR VIEW

FCC ID: VQF-RT3592BC8 Page No. : 5 of 10





Test Configuration: 30MHz~1GHz
Test Mode: Mode 2 / Mode 4 (Ant. B)




FRONT VIEW



REAR VIEW

FCC ID: VQF-RT3592BC8 Page No. : 6 of 10





Test Configuration: Above 1GHz
Test Mode: Mode 1 (Ant. A)



FRONT VIEW




REAR VIEW

FCC ID: VQF-RT3592BC8 Page No. : 7 of 10







REAR VIEW

FCC ID: VQF-RT3592BC8 Page No. : 8 of 10





Test Configuration: Above 1GHz
Test Mode: Mode 2 (Ant. B)



FRONT VIEW



REAR VIEW

FCC ID: VQF-RT3592BC8 Page No. : 9 of 10







REAR VIEW

FCC ID: VQF-RT3592BC8 Page No. : 10 of 10