
6D photo






Surface mount type: $7.4 \times 7.0 \text{ mm}$ (Typical), H = 1.3 mm (Max)

External photo






Please refer to the Label figure for the contents of the label notation.

Module(Front)

External photo





Module(Back)