APPENDIX C. TEST SETUP PHOTOGRAPHS & EUT PHOTOGRAPHS


Test Setup PhotographsBody Back 0mm (Antenna Open)







Body Right



Body Bottom








Body Right



Body Bottom





DEPTH OF THE LIQUID IN THE PHANTOM—ZOOM IN

Note: The position used in the measurement were according to IEEE 1528




EUT PHOTOGRAPHS


TOP VIEW OF EUT



BOTTOM VIEW OF EUT







LEFT VIEW OF EUT








OPEN VIEW OF EUT-1





OPEN VIEW OF EUT-3





INTERNAL VIEW OF EUT-2







INTERNAL VIEW OF EUT-4



