Appendix A 50074443 001



Page 1 of 5

Appendix A: Photographs of the Test Set-Up


A	PPENDIX A: PHOTOGRAPHS OF THE TEST SET-UP	. 1
	PHOTOGRAPH 1: SET-UP FOR RADIO SPECTRUM TEST	2
	PHOTOGRAPH 2: SET-UP FOR RADIATED SPURIOUS EMISSION, BELOW 1GHZ	. 2
	PHOTOGRAPH 3: SET-UP FOR RADIATED SPURIOUS EMISSION, 1GHZ~18GHZ	. 3
	PHOTOGRAPH 4: SET-UP FOR RADIATED SPURIOUS EMISSION, 18GHZ ~ 26.5GHZ	. 3
	PHOTOGRAPH 5: SET-UP FOR CONDUCTED EMISSION ON AC MAINS	. 4
	PHOTOGRAPH 6: SET-UP FOR RADIATED EMISSION, BELOW 1GHz	. 4
	PHOTOGRAPH 7: SET-UP FOR RADIATED EMISSION, ABOVE 1GHZ	. 5

Produkte Products Appendix A 50074443 001




Page 2 of 5

Photograph 1: Set-up for Radio Spectrum Test




Photograph 2: Set-up for Radiated Spurious Emission, Below 1GHz



Appendix A



Produkte Products **50074443 001** Page 3 of 5






Produkte Products

Appendix A 50074443 001

Page 4 of 5

Photograph 5: Set-up for Conducted Emission on AC Mains



Photograph 6: Set-up for Radiated Emission, Below 1GHz



Appendix A



Produkte Products 50074443 001

Page 5 of 5

Photograph 7: Set-up for Radiated Emission, Above 1GHz

