

Date : 2007-08-14 Page 1 of 19 No. : HM159608 **Applicant (STD003):** ShenZhen TWF Hobby Co., Ltd. NO. 418 B Building Light Industrial Products City, Liyuan Road, Luohu, ShenZhen, China **Manufacturer:** ShenZhen TWF Hobby Co., Ltd. NO. 418 B Building Light Industrial Products City. Liyuan Road, Luohu, ShenZhen, China **Description of Samples:** Product: Transmitter + Receiver Brand Name: ESKY Model Number: EK2-0406A/EK2-0420A FCC ID: VK2-ESKYSZ09 **Date Samples Received:** 2007-07-19 Date Tested: 2007-07-28 **Investigation Requested:** Perform ElectroMagnetic Interference measurement in accordance with FCC 47CFR [Codes of Federal Regulations] Part 95: 2006 and TIA 603 for FCC Certification. **Conclusions:** The submitted product COMPLIED with the requirements of Federal Communications Commission [FCC] Rules and Regulations Part 95. 72.130MHz, 72.170MHz, 72.210MHz, 72.450MHz, 72.490MHz, **Fundamental frequencies:** 72.530MHz, 72.790MHz, 72.830MHz, 72.870MHz. (Please refer Section 2.2 of this report which indicates which Fundamental Carrier Frequency was actually tested.) **Remarks:** 

LEE Kam Chuen, ElectroMagnetic Compatibility Department For and on behalf of The Hong Kong Standards and Testing Centre Ltd.

The Hong Kong Standards and Testing Centre Ltd. 10 Dai Wang Street, Taipo Industrial Estate, N.T., Hong Kong Tel: (852) 2666 1888 Fax: (852) 2664 4353 Homepage: www.hkstc.org E-mail: hkstc@hkstc.org This report shall not be reproduced unless with prior written approval from the Hong Kong Standards and Testing Centre Ltd.


For full text of "Conditions of Issuance of Test Report", please refer to overleaf or refer to the website of Homepage.



Date	: 2007-08-14	Page 2 of 19
No.	: HM159608	
CONI	'ENT:	
	Cover Content	Page 1 of 19 Page 2 of 19
<u>1.0</u>	General Details	
1.1	Test Laboratory	Page 3 of 19
1.2	Applicant Details Applicant Manufacturer	Page 3 of 19
1.3	Equipment Under Test [EUT] Description of EUT operation	Page 4 of 19
1.4	Date of Order	Page 4 of 19
1.5	Submitted Samples	Page 4 of 19
1.6	Test Duration	Page 4 of 19
1.7	Country of Origin	Page 4 of 19
<u>2.0</u>	Technical Details	
2.1	Investigations Requested	Page 5 of 19
2.2	Test Standards and Results Summary	Page 5 of 19
<u>3.0</u>	Test Results	
3.1	Field Strength of Fundamental Emissions	Page 6-7 of 19
3.2	Field Strength of Spurious Emissions	Page 8-10 of 19
3.3	Emission Bandwidth	Page 11-12 of 19
3.4	Frequency Stability	Page 13-14 of 19
	Appendix A	
	List of Measurement Equipment	Page 15 of 19
	Appendix B	

The Hong Kong Standards and Testing Centre Ltd. 10 Dai Wang Street, Taipo Industrial Estate, N.T., Hong Kong Tel: (852) 2666 1888 Fax: (852) 2664 4353 Homepage: www.hkstc.org E-mail: hkstc@hkstc.org









The Hong Kong Standards and Testing Centre Ltd. 10 Dai Wang Street, Taipo Industrial Estate, N.T., Hong Kong Tel: (852) 2666 1888 Fax: (852) 2664 4353 Homepage: www.hkstc.org E-mail: hkstc@hkstc.org



No. : HM159608

## 1.0 General Details

## 1.1 Test Laboratory

The Hong Kong Standards and Testing Centre Ltd. EMC Laboratory 10 Dai Wang Street, Taipo Industrial Estate New Territories, Hong Kong

## 1.2 Applicant Details Applicant

ShenZhen TWF Hobby Co., Ltd. NO. 418 B Building Light Industrial Products City, Liyuan Road, Luohu, ShenZhen, China

## Manufacturer

ShenZhen TWF Hobby Co., Ltd. NO. 418 B Building Light Industrial Products City, Liyuan Road, Luohu, ShenZhen, China



The Hong Kong Standards and Testing Centre Ltd. 10 Dai Wang Street, Taipo Industrial Estate, N.T., Hong Kong Tel: (852) 2666 1888 Fax: (852) 2664 4353 Homepage: www.hkstc.org E-mail: hkstc@hkstc.org

This report shall not be reproduced unless with prior written approval from The Hong Kong Standards and Testing Centre Ltd. For Conditions of Issuance of this test report, please refer to the overleaf or Homepage

Page 4 of 19



No. : HM159608

Page 5 of 19

## 1.3 Equipment Under Test [EUT] Description of Sample

Model Name: Manufacturer: Brand Name: Model Number: Input Voltage:

Transmitter + Receiver ShenZhen TWF Hobby Co., Ltd. ESKY EK2-0406A/EK2-0420A 12Vd.c ("AA" size battery x 8)

## 1.3.1 Description of EUT Operation

The Equipment Under Test (EUT) is a ShenZhen TWF Hobby Co., Ltd., Transmitter + Receiver. The transmitter is a 6 button transmitter. The EUT continues to transmit while button is being pressed, Modulation by IC, and type is pulse modulation.

## 1.4 Date of Order

2007-07-19 Submitted Sample(s): 1 Sample 1.6 Test Duration 2007-07-28 1.7 Country of Origin China

> The Hong Kong Standards and Testing Centre Ltd. 10 Dai Wang Street, Taipo Industrial Estate, N.T., Hong Kong Tel: (852) 2666 1888 Fax: (852) 2664 4353 Homepage: www.hkstc.org E-mail: hkstc@hkstc.org



No. : HM159608

Page 6 of 19

## 2.0 <u>Technical Details</u>

## 2.1 Investigations Requested

Perform ElectroMagnetic Interference measurement in accordance with FCC 47CFR [Codes of Federal Regulations] Part 95: 2005 and TIA 603 for FCC Certification.

EMISSION Results Summary							
Test Condition	Test Condition Test Requirement Test Method				Result		
			Severity	Pass	Failed		
Field Strength of Fundamental Emissions	FCC 47CFR 95.639	TIA 603	N/A	$\boxtimes$			
Field Strength of Spurious Emissions	FCC 47CFR 95.635	TIA 603	N/A	$\boxtimes$			
Emission Bandwidth	FCC 47CFR 95.633	TIA 603	N/A	$\boxtimes$			
Frequency Stability	FCC 47CFR 95.623	TIA 603	N/A	$\square$	Ē		

## 2.2 Test Standards and Results Summary Tables

Note: N/A - Not Applicable

#### Remark:

Since the same PCBs, Circuit design only use different type of crystals, Only 72.130MHz & 72.870MHz were completely tested in the whole report.

This transmitter is designed for use only in the Radio Control Service. The operating frequency is factory defined and will not include a plug-in crystal with external access to the user. User may not modify the operating frequency by plug-in/change crystal.



The Hong Kong Standards and Testing Centre Ltd. 10 Dai Wang Street, Taipo Industrial Estate, N.T., Hong Kong Tel: (852) 2666 1888 Fax: (852) 2664 4353 Homepage: www.hkstc.org E-mail: hkstc@hkstc.org



Page 7 of 19

## Date : 2007-08-14

### No. : HM159608

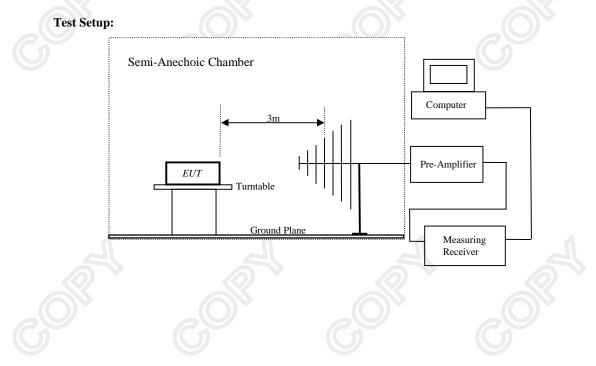
## 3.0 <u>Test Results</u>

3.1 Field Strength of Fundamental Emissions

Test Requirement: Test Method: Test Date: Mode of Operation: FCC 47CFR 95.639 TIA 603 2007-07-28 Tx mode

#### **Test Method:**

- 1) The EUT was placed 0.8m above the ground plane of semi-anechoic Chamber\*. Measurements in both horizontal and vertical polarities were performed. During the test, EUT output power was maximized by: having the EUT continuously working, rotating turntable, varying antenna height from 1m to 4m in both horizontal and vertical polarizations.
- 2) The EUT is replaced by a substitution antenna (positioned at the EUT's phase or volume center), which is connected to a signal generator. The signal is again 'peaked' and the signal generator output adjusted until the level, noted in step one, is again measured on the receiving device. This signal generator output level is shown in Test Results of the following page.
- \*: Semi-anechoic chamber located on the G/F of HKSTC with a metal ground plane filed with the FCC pursuant to section 2.948 of the FCC rules, with Registration Number: 607756.



The Hong Kong Standards and Testing Centre Ltd. 10 Dai Wang Street, Taipo Industrial Estate, N.T., Hong Kong Tel: (852) 2666 1888 Fax: (852) 2664 4353 Homepage: www.hkstc.org E-mail: hkstc@hkstc.org



No. : HM159608

**Test Result:** 

 Ambient Temperature: 20°C
 Atmospheric Pressure: 102kPa
 Relative Humidity: 40%

 The highest field strength measured at the fundamental frequency at a distance of 3 meters.
 Fundamental Frequency
 Field Strength of

 Transmitter output power noted using
 Field Strength of
 Transmitter output power noted using

		Fundamental Emission at 3m	antenna substitution method
$\mathbf{C}$	[MHz]	[dBµV/m]	[mW]
	72.130	107.8	5.72

The highest field strength measured at the fundamental frequency at a distance of 3 meters.

Fundamental Frequency	Field Strength of	Transmitter output power noted using	
	Fundamental Emission at 3m	antenna substitution method	
[MHz]	[dBµV/m]	[mW]	
72.870	109.4	8.26	





The Hong Kong Standards and Testing Centre Ltd. 10 Dai Wang Street, Taipo Industrial Estate, N.T., Hong Kong Tel: (852) 2666 1888 Fax: (852) 2664 4353 Homepage: www.hkstc.org E-mail: hkstc@hkstc.org

This report shall not be reproduced unless with prior written approval from The Hong Kong Standards and Testing Centre Ltd. For Conditions of Issuance of this test report, please refer to the overleaf or Homepage

Page 8 of 19



No. : HM159608

#### 3.2 Field Strength of Spurious Emissions

Test Requirement:	FCC 47CFR 95.635
Test Method:	TIA 603
Measurement Distance:	3m (Semi-Anechoic Chamber)
Frequency range:	30MHz – 1GHz for transmitting mode
	Test instrumentation resolution bandwidth 120kHz (30MHz – 100MHz)
Test Date:	2007-07-28
Mode of Operation:	Receive antenna scan height 1-4m, polarization Vertical / Horizontal
Tuned Frequency:	72.130MHz & 72.870MHz

#### **Test Requirement:**

The power of each unwanted emission should be less than the transmitter power (TP) by at least 56+10Log (TP) on any frequency removed from the center of the authorized bandwidth by more than 250%.

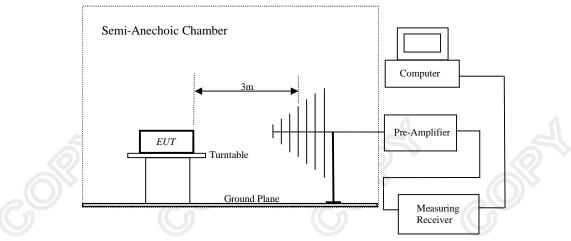
#### **Below 30MHz Test Procedure:**

For testing performed with the loop antenna, testing was performed in accordance to TIA 603. The center of the loop was positioned 1m above the ground and positioned with tits plane vertical at the specie distance from the EUT. During testing the loop was rotated about its vertical axis for maximum response at each azimuth and also investigated with the loop positioned in the horizontal plane.

#### Above 30MHz Test Procedure:

The procedure used was TIA603. The receiver was scanned from 30MHz to 1GHz. When an emission was found, the table was rotated to produce the maximum signal strength. An initial pre-scan was performed for in peak detection mode using the receiver. The EUT was measured for both the Horizontal and Vertical polarities and performed a pre-test three orthogonal planes. For intentional radiators, measurements of the variation of the input power or the radiated signal level of the fundamental frequency component of the emission, as appropriate, shall be performed with the supply voltage varied between 85% and 115% of the normal rated supply voltage. The worst case emissions were reported.

#### **Test Setup:**



The Hong Kong Standards and Testing Centre Ltd. 10 Dai Wang Street, Taipo Industrial Estate, N.T., Hong Kong Tel: (852) 2666 1888 Fax: (852) 2664 4353 Homepage: www.hkstc.org E-mail: hkstc@hkstc.org

This report shall not be reproduced unless with prior written approval from The Hong Kong Standards and Testing Centre Ltd. For Conditions of Issuance of this test report, please refer to the overleaf or Homepage

Page 9 of 19



No. : HM159608

Test Result:

Ambient Temperature: 20°C

Atmospheric Pressure: 102kPa

Relative Humidity: 40%

Field Strength of Spurious Emissions

Nominal Transmit Frequency: 72.130MHz

Calculation of FCC Limit: FS-[56 + 10Log (TP)] : where, TP = measured transmitter power (W); FS = Fundamental field strength  $(dB\mu V/m)$ 

Limit:  $107.8 dB\mu V/m - [56 + 10Log (5.72mW/1000)] = 74.2 dB\mu V/m$ 

Measured Emissions					
Frequency	Spurious Emission of EUT				
(MHz)	$\mathrm{dB}\mu\mathrm{V/m}$				
57.7	50.6				
86.5	47.9				
144.2	54.2				
216.4	47.7				
504.9	51.9				

Calculated measurement uncertainty: 30MHz to 1GHz: 5.2dB



The Hong Kong Standards and Testing Centre Ltd. 10 Dai Wang Street, Taipo Industrial Estate, N.T., Hong Kong Tel: (852) 2666 1888 Fax: (852) 2664 4353 Homepage: www.hkstc.org E-mail: hkstc@hkstc.org

This report shall not be reproduced unless with prior written approval from The Hong Kong Standards and Testing Centre Ltd. For Conditions of Issuance of this test report, please refer to the overleaf or Homepage

Page 10 of 19



No. : HM159608

Test Result:

Ambient Temperature: 20°C

Atmospheric Pressure: 102kPa

Relative Humidity: 40%

Field Strength of Spurious Emissions

Nominal Transmit Frequency: 72.870MHz

Calculation of FCC Limit: FS-[56 + 10Log (TP)] : where, TP = measured transmitter power (W); FS = Fundamental field strength  $(dB\mu V/m)$ 

Limit:  $109.4 dB\mu V/m - [56 + 10Log (8.26mW/1000)] = 74.2 dB\mu V/m$ 

Measured Emissions					
Frequency	Spurious Emission of EUT				
(MHz)	$\mathrm{dB}\mu\mathrm{V/m}$				
52.3	48.6				
87.4	42.3				
145.7	51.1				
218.6	44.8				
510.0	51.5				

Calculated measurement uncertainty: 30MHz to 1GHz: 5.2dB



The Hong Kong Standards and Testing Centre Ltd. 10 Dai Wang Street, Taipo Industrial Estate, N.T., Hong Kong Tel: (852) 2666 1888 Fax: (852) 2664 4353 Homepage: www.hkstc.org E-mail: hkstc@hkstc.org

This report shall not be reproduced unless with prior written approval from The Hong Kong Standards and Testing Centre Ltd. For Conditions of Issuance of this test report, please refer to the overleaf or Homepage

Page 11 of 19



No. : HM159608

Page 12 of 19

## 3.3 Emission Bandwidth

Test Requirement: Test Method: Test Date: Mode of Operation: FCC 47CFR 95.633 TIA 603 2007-07-26 Tx Mode

#### **Test Requirement:**

An R/C transmitter is allowed to transmit any appropriate non-voice emission, which meets the emission limitations for an R/C transmitter. The authorized bandwidth for any emission type transmitted by an R/C transmitter is 8kHz.

The power of each unwanted emission shall be less than the transmitter power (TP) by:

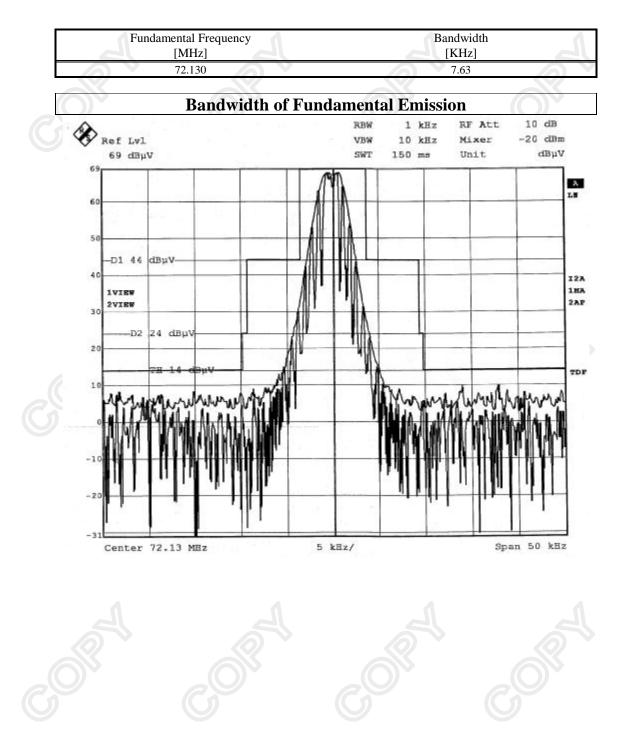
- (1) At least 25dB (decibels) on any frequency removed from the center of the authorized bandwidth by more than 50% up to and including 100% of the authorized bandwidth.
- (2) At least 45dB on any frequency removed from the center of the authorized bandwidth by more than 100% up to and including 125% of the authorized bandwidth.
- (3) At least 55dB on any frequency removed from the center of the authorized bandwidth by more than 125% up to and including 250% of the authorized bandwidth.
- (4) At least 56+10log(T)dB on any frequency removed from the center of the authorized bandwidth by more than 250%.



The Hong Kong Standards and Testing Centre Ltd. 10 Dai Wang Street, Taipo Industrial Estate, N.T., Hong Kong Tel: (852) 2666 1888 Fax: (852) 2664 4353 Homepage: www.hkstc.org E-mail: hkstc@hkstc.org



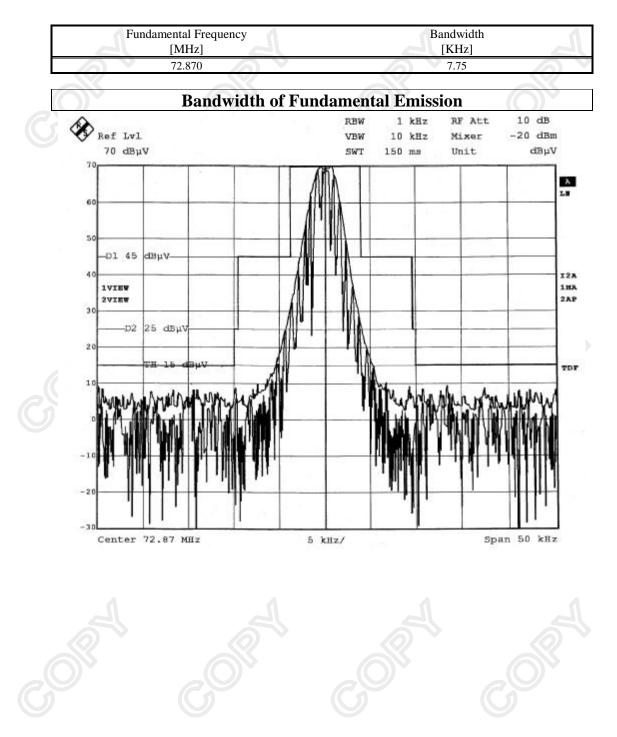
No. : HM159608



The Hong Kong Standards and Testing Centre Ltd. 10 Dai Wang Street, Taipo Industrial Estate, N.T., Hong Kong Tel: (852) 2666 1888 Fax: (852) 2664 4353 Homepage: www.hkstc.org E-mail: hkstc@hkstc.org



No. : HM159608



The Hong Kong Standards and Testing Centre Ltd. 10 Dai Wang Street, Taipo Industrial Estate, N.T., Hong Kong Tel: (852) 2666 1888 Fax: (852) 2664 4353 Homepage: www.hkstc.org E-mail: hkstc@hkstc.org



Page 15 of 19

#### 3.4 Frequency Stability

Test Requirement: Test Method: Test Date: Mode of Operation: Test Requirement: FCC 47CFR 95.623 TIA 603 2007-07-26 Tx Mode All other R/C transmitters that transmit in the 72-76MHz frequency band must be maintained within a frequency tolerance of 0.002% (20ppm)

#### **Test Method:**

Frequency measurements were made as follows:

- (a) at 10 degree intervals of temperatures between -20°C and +55°C at the manufacturer's rated supply voltage, and
- (b) at +20°C temperature and  $\pm 15\%$  supply voltage variations.

Note, for handheld equipment that is only capable of operating from internal batteries, reduce the primary supply voltage to the battery operating end point. The manufacturer should specify the battery operating endpoint voltage of the equipment.

#### **Test Result:**

Frequency Stability Under Low Voltage Conditions

Nominal	transmit freq	uency: 72	2.130MHz
---------	---------------	-----------	----------

Nominal transmit frequency. 72.1500012						
TEST CONDITIONS		Measured	Frequency drift	Frequency drift	Frequency error	
T <sub>nom</sub> : 20°C		frequency (MHz)	(kHz)	(ppm)	Limit (kHz)	
U <sub>nom</sub> :	12.0V	72.13030	-0.30000	-4.15914	1.443	
	11.0V	72.13030	-0.30000	-4.15914	1.443	
	10.0V	72.12975	0.25000	3.46598	1.443	
	9.0V	72.13073	-0.73000	-10.12051	1.443	
U <sub>cut-off</sub>	: 6.0V	72.13073	-0.73000	-10.12051	1.443	

#### Nominal transmit frequency: 72.870MHz

TEST CON	NDITIONS	Measured	Frequency drift	Frequency drift	Frequency error
T <sub>nom</sub> :	20°C	frequency (MHz)	(kHz)	(ppm)	Limit (kHz)
U <sub>nom</sub> :	12.0V	72.87006	-0.06000	-0.82338	0.450
	11.0V	72.87006	-0.06000	-0.82338	1.450
	10.0V	72.87006	-0.06000	-0.82338	1.450
ľ	9.0V	72.86993	0.07000	0.96062	1.450
U <sub>cut-off</sub>	: 6.0V	72.86993	0.07000	0.96062	1.450

The Hong Kong Standards and Testing Centre Ltd.

10 Dai Wang Street, Taipo Industrial Estate, N.T., Hong Kong Tel: (852) 2666 1888 Fax: (852) 2664 4353 Homepage: www.hkstc.org E-mail: hkstc@hkstc.org

This report shall not be reproduced unless with prior written approval from The Hong Kong Standards and Testing Centre Ltd.

For Conditions of Issuance of this test report, please refer to the overleaf or Homepage



Page 16 of 19

## Frequency Stability Under Extreme Temperature

		Nominal Transmit Frequency: 72.130MHz				
TEST COL	TEST CONDITIONS		Frequency	Frequency	Frequency error	
		Frequency (MHz)	Drift (kHz)	Drift (ppm)	Limit (kHz)	
T <sub>max</sub> :55°C	U <sub>nom</sub> : 12.0V	72.13084	0.84	11.65	1.450	
T:50°C	U <sub>nom</sub> : 12.0V	72.13063	0.63	8.73	1.450	
T:40°C	U <sub>nom</sub> : 12.0V	72.13065	0.65	9.01	1.450	
T:30°C	U <sub>nom</sub> : 12.0V	72.13045	0.45	6.24	1.450	
T <sub>nom</sub> :20°C	U <sub>nom</sub> : 12.0V	72.13030	0.30	4.16	1.450	
T:10°C	U <sub>nom</sub> : 12.0V	72.13035	0.35	4.85	1.450	
T:0°C	U <sub>nom</sub> : 12.0V	72.13036	0.36	4.99	1.450	
T:-10°C	U <sub>nom</sub> : 12.0V	72.13060	0.60	8.32	1.450	
T:-20°C	U <sub>nom</sub> : 12.0V	72.13052	0.52	7.21	1.450	
T <sub>min</sub> :-30°C	U <sub>nom</sub> : 12.0V	72.13063	0.63	8.73	1.450	
Maxi	imum Frequency	error/drift	0.84	11.65	1.450	

Frequency Stability Under Extreme Temperature

		Nomir	Nominal Transmit Frequency: 72.870MHz				
TEST CONDITIONS		3dB point	Frequency	Frequency	Frequency error		
		Frequency (MHz)	Drift (kHz)	Drift (ppm)	Limit (kHz)		
T <sub>max</sub> :55°C	U <sub>nom</sub> : 12.0V	72.86976	-0.24	-3.29	1.450		
T:50°C	U <sub>nom</sub> : 12.0V	72.86981	-0.19	-2.61	1.450		
T:40°C	U <sub>nom</sub> : 12.0V	72.86976	-0.24	-3.29	1.450		
T:30°C	U <sub>nom</sub> : 12.0V	72.86977	-0.23	-3.16	1.450		
T <sub>nom</sub> :20°C	U <sub>nom</sub> : 12.0V	72.87006	0.06	0.82	1.450		
T:10°C	U <sub>nom</sub> : 12.0V	72.87032	0.32	4.39	1.450		
T:0°C	U <sub>nom</sub> : 12.0V	72.87015	0.15	2.06	1.450		
T:-10°C	U <sub>nom</sub> : 12.0V	72.87044	0.44	6.04	1.450		
T:-20°C	U <sub>nom</sub> : 12.0V	72.87050	0.50	6.86	1.450		
T <sub>min</sub> :-30°C	U <sub>nom</sub> : 12.0V	72.87052	0.52	7.14	1.450		
Maxi	mum Frequency	error/drift	0.52	7.14	1.450		



The Hong Kong Standards and Testing Centre Ltd. 10 Dai Wang Street, Taipo Industrial Estate, N.T., Hong Kong Tel: (852) 2666 1888 Fax: (852) 2664 4353 Homepage: www.hkstc.org E-mail: hkstc@hkstc.org



No. : HM159608

### Appendix A

#### List of Measurement Equipment

EQP NO.	DESCRIPTION	MANUFACTURER	MODEL NO.	SERIAL NO.	LAST CAL	DUE CAL
EM007	SPECTRUM ANALYZER	HEWLETT PACKARD	HP85660B	3144A21192	2006/12/29	2007/12/29
EM008	SPECTRUM ANALYZER DISPLAY	HEWLETT PACKARD	HP85662A	3144A20514	2006/12/29	2007/12/29
EM009	QUASIPEAK ADAPTOR	HEWLETT PACKARD	HP85650A	3303A01702	2006/12/29	2007/12/29
EM010	RF PRESELECTOR	HEWLETT PACKARD	HP85685A	3221A01410	2006/12/29	2007/12/29
EM011	ATTENUATOR/SWITCH	HEWLETT PACKARD	HP11713A	2508A10595	2006/12/29	2007/12/29
EM012	PRE-AMPLIFIER	HEWLETT PACKARD	HP8449B	3008A00262	2006/12/29	2007/12/29
EM020	HORN ANTENNA	ETS-LINGGREN	3115	4032	2006/07/11	2008/07/11
EM022	LOOP ANTENNA	ETS-LINGGREN	6502	1189-2424	2006/07/26	2008/07/26
EM181	EMI TEST RECEIVER	ROHDE & SCHWARZ	ESIB 7	100072	22007/06/08	2008/06/08
EM215	MULTIDEVICE CONTROLER	ETS-LINGGREN	2090	00024676	N/A	N/A
EM216	MINI MAST SYSTEM	ETS-LINGGREN	2075	00026842	N/A	N/A
EM217	ELECTRIC POWERED TURNTABLE	ETS-LINGGREN	2088	00029144	N/A	N/A
EM218	ANECHOIC CHAMBER	ETS-LINGGREN	FACT-3		2007/05/02	2008/05/02
EM219	BICONILOG ANTENNA	ETS-LINGGREN	3142C	00029071	2006/02/01	2008/02/01
EM229	EMI TEST RECEIVER	ROHDE & SCHWARZ	ESIB 40	100248	2007/07/11	2008/07/11
EM243	TEMP & HUMIDITY CHAMBER	KOMEG	K-MHG-120R	HKC050016	2005/05/22	2008/05/22

#### Line Conducted

EQP NO.	DESCRIPTION	MANUFACTURER	MODEL NO.	SERIAL NO.	LAST CAL	DUE CAL
EM181	EMI TEST RECEIVER	ROHDE & SCHWARZ	ESIB 7	100072	22007/06/08	2008/06/08
EM197	LISN	ETS-LINGGREN	4825/3	1193	2006/09/25	2007/09/25
EM154	SHIELDING ROOM	SIEMENA MATSUSHITA COMPONENTS	N/A	803-740-057- 99A	2006/01/12	2008/01/12

#### **Remarks:-**

- CM Corrective Maintenance
- N/A Not Applicable or Not Available
- TBD To Be Determined



The Hong Kong Standards and Testing Centre Ltd. 10 Dai Wang Street, Taipo Industrial Estate, N.T., Hong Kong Tel: (852) 2666 1888 Fax: (852) 2664 4353 Homepage: www.hkstc.org E-mail: hkstc@hkstc.org

This report shall not be reproduced unless with prior written approval from The Hong Kong Standards and Testing Centre Ltd.

#### For Conditions of Issuance of this test report, please refer to the overleaf or Homepage

Page 17 of 19



Appendix **B** 

**Photographs of EUT** 



**Inner Circuit Top View** 



**Inner Circuit Bottom View** 







The Hong Kong Standards and Testing Centre Ltd. 10 Dai Wang Street, Taipo Industrial Estate, N.T., Hong Kong Tel: (852) 2666 1888 Fax: (852) 2664 4353 Homepage: www.hkstc.org E-mail: hkstc@hkstc.org





#### **Photographs of EUT**

Page 19 of 19



## \*\*\*\*\* End of Test Report \*\*\*\*\*



The Hong Kong Standards and Testing Centre Ltd. 10 Dai Wang Street, Taipo Industrial Estate, N.T., Hong Kong Tel: (852) 2666 1888 Fax: (852) 2664 4353 Homepage: www.hkstc.org E-mail: hkstc@hkstc.org