

No. 1 Workshop, M-10, Middle section, Science & Technology Park, Shenzhen, Guangdong, China 518057

Telephone: +86 (0) 755 2601 2053 Report No.: SHEM170800571903

Fax: +86 (0) 755 2671 0594 Page: 1 of 87
Email: ee.shenzhen@sgs.com

1 Cover Page

RF TEST REPORT

Application No.:	SHEM1708005719CR		
Applicant:	Voxx Accessories Corporation		
FCC ID:	VIXHSDB1		
IC:	21578-HSDB1		
Equipment Under Test NOTE: The following sa	t (EUT): Imple(s) was/were submitted and identified by the client as		
Product Name:	Wi-Fi Video Doorbell		
Model No.(EUT):	HSDB1		
Standards:	FCC PART 15 Subpart C: 2016 RSS-247 Issue 2 (February 2017) RSS-Gen Issue 4 (November 2014)		
Date of Receipt:	2017-03-16		
Date of Test:	2017-03-27 to 2017-03-28		
Date of Issue:	2017-07-05		
Test Result:	Pass*		

^{*}In the configuration tested, the EUT detailed in this report complied with the standards specified above.

EMC Laboratory Manager

The manufacturer should ensure that all products in series production are in conformity with the product sample detailed in this report. If the product in this report is used in any configuration other than that detailed in the report, the manufacturer must ensure the new system complies with all relevant standards. Any mention of SGS International Electrical Approvals or testing done by SGS International Electrical Approvals in connection with, distribution or use of the product described in this report must be approved by SGS International Electrical Approvals in writing.

This document is issued by the Company subject to its General Conditions of Service printed overleaf, available on request or accessible at www.sgs.com/terms.and.conditions.htm and, for electronic format documents, subject to Terms and Conditions for Electronic Documents at www.sgs.com/terms.ed-document.htm. Attention is drawn to the limitation of liability, indemnification and jurisdiction issues defined therein. Any holder of this document is advised that information contained hereon reflects the Company's findings at the time of its intervention only and within the limits of Client's instructions, if any. The Company's sole responsibility is to its Client and this document does not exonerate parties to a transaction from exercising all their rights and obligations under the transaction. documents. This document cannot be reproduced except in full, without prior written approval of the Company. Any unauthorized alteration, forgery or falsification of the content or appearance of this document is unlawful and offenders may be prosecuted to the fullest extent of the law. Unless otherwise stated the results shown in this test report refer only to thesample(s) tested and such sample(s) are retained for 90 days only



Report No.: SHEM170800571903

Page: 2 of 87

	Revision Record					
Version	Chapter	Date	Modifier	Remark		
00	Co-license	2017-07-05	/	Copy Base on SHEM170700461703		

Authorized for issue by:		
Engineer	Forychon	2017-07-06
	Foray Chen /Project Engineer	Date
Reviewer	Exic Fu	2017-07-12
	Parlam Zhan /Reviewer	Date



Report No.: SHEM170800571903

Page: 3 of 87

2 Test Summary

Test Item	FCC Requirement	IC Requirement	Test method	Result
Antenna Requirement	FCC Part 15, Subpart C Section 15.203/15.247 (c)	RSS-Gen Section8.1.3		PASS
AC Power Line Conducted Emission	FCC Part 15, Subpart C Section 15.207	RSS-Gen Clause 8.8	ANSI C63.10 (2013) Section 6.2	N/A
Minimum 6dB Bandwidth	FCC Part 15, Subpart C Section 15.247 (a)(2)	RSS-247 Clause 5.2(1)	ANSI C63.10 (2013) Section 11.8.1	PASS
Conducted Peak Output Power	FCC Part 15, Subpart C Section 15.247 (b)(3)	RSS-247 Clause 5.4(4)	ANSI C63.10 (2013) Section 11.9.1.2	PASS
Power Spectrum Density	FCC Part 15, Subpart C Section 15.247 (e)	RSS-247 Clause 5.2(2)	ANSI C63.10 (2013) Section 11.10.2	PASS
RF Conducted Spurious Emissions and Band-edge	FCC Part 15, Subpart C Section 15.247(d)	RSS-247 Clause 5.5	ANSI C63.10 (2013) Section 11.11&11.13.3.2	PASS
Radiated Spurious Emissions and Band-edge	FCC Part 15, Subpart C Section 15.209&15.205	RSS-247 Clause 5.5	ANSI C63.10 (2013) Section 6.4&6.5&6.6&6.10	PASS
99% Occupied bandwidth		RSS-Gen Clause 6.6	RSS-Gen Issue 4 section 6.6	PASS

Note1: This report was an additional report copied from the report SHEM170700461703, just changing the company and model name.



Report No.: SHEM170800571903

Page: 4 of 87

3 Contents

		Page
1	1 COVER PAGE	1
2	2 TEST SUMMARY	3
		4
3		
4	4 GENERAL INFORMATION	5
	4.1 CLIENT INFORMATION	5
	4.2 GENERAL DESCRIPTION OF E.U.T	5
	4.3 TECHNICAL SPECIFICATIONS	5
	4.4 Test Mode	5
		6
		6
		6
		7
	4.9 MEASUREMENT UNCERTAINTY	7
5	5 EQUIPMENTS USED DURING TEST	8
6	6 TEST RESULTS	9
	6.1 E.U.T. TEST CONDITIONS	9
	6.6 PEAK POWER SPECTRAL DENSITY	
	6.7 CONDUCTED SPURIOUS EMISSIONS AND BAND-E	DGE
	6.7.1 Conducted spurious emission	
	6.8 RADIATED SPURIOUS EMISSIONS AND BAND-ED	GE
	*	
	O	
	6.9 99% OCCUPIED BANDWIDTH	80
7	7 TEST SETUP PHOTOGRAPHS	87
Q	8 FUT CONSTRUCTIONAL DETAILS	87



Report No.: SHEM170800571903

Page: 5 of 87

4 General Information

4.1 Client Information

Applicant:	Voxx Accessories Corporation	
Address of Applicant:	3502 Woodview Trace, Suite 220, Indianapolis, Indiana 46268	
Manufacturer:	Voxx Accessories Corporation	
Address of Manufacturer:	3502 Woodview Trace, Suite 220, Indianapolis, Indiana 46268	
Factory:	Hangzhou Hikvision Technology Co., Ltd. Hangzhou Hikvision Electronics Co., Ltd.	
Address of Factory:	No.700, Dongliu Road, Binjiang District, Hangzhou Ctiy,Zhejiang, 310052, China No.299, Qiushi Road,Tonglu Economic Development Zone,Tonglu County, Hangzhou,Zhejiang,310052,China.	

4.2 General Description of E.U.T.

Product Description:	Fixed product with 2.4G WiFi function	
EUT Power Supply:	AC 16V~24V, 0.3A MAX, 5W MAX	
Test Voltage:	AC 24V from Support Units	

4.3 Technical Specifications

Operation Frequency:	802.11 b/g/n(HT20): 2412MHz~2462MHz 802.11 n(HT40): 2422MHz~2452MHz
Modulation Technique:	802.11 b: DSSS(CCK, DQPSK, DBPSK) 802.11 g/n(HT20/n(HT40): OFDM(64QAM, 16QAM, QPSK, BPSK)
Data Rate:	802.11 b: 1/2/5.5/11Mbps 802.11 g: 6/9/12/18/24/36/48/54Mbps 802.11n(HT20)/n(HT40): MCS0-MCS7
Number of Channel:	802.11 b/g/n(HT20): 11 802.11 n(HT40): 7
Antenna Type:	Integral
Antenna Gain:	3.5 dBi

4.4 Test Mode

Test Mode	Description of Test Mode
Engineering mode	Using test software to control EUT working in continuous transmitting in max power level



Report No.: SHEM170800571903

Page: 6 of 87

4.5 Test Channel

	802.11 b/g/n20(HT20)				80.	2.11 n40(HT	10)	
	Channel Fraguency		Data rate			Channel	Frequency	Doto roto
	Channel	Frequency	b	g	n(HT20)	Charmer	Frequency	Data rate
lowest channel	CH01	2412MHz	1Mbps	6Mbps	MCS0	CH03	2422MHz	MCS0
Middle channel	CH06	2437MHz	1Mbps	6Mbps	MCS0	CH06	2437MHz	MCS0
Highest channel	CH11	2462MHz	1Mbps	6Mbps	MCS0	CH09	2452MHz	MCS0

Remark: Preliminary tests were performed in all tests in different data rata and antenna configurations at lowest channel, the data rates of worse case as above were chosen for final test.

4.6 Description of Support Units

The EUT has been tested with support equipments as below.

Description	Manufacturer	Model No.	Supplied By		
Laptop	Lenovo	ThinkPad X100e	SGS		
Serial port adapter plate	/	Test Plate 3	SGS		
Voltage regulator	DEBAO	TDGC 2	SGS		

Parameter of power:

Power:	Rated Input:	AC 220V			
	Rated Output:	AC 0~250\	AC 0~250V		
	Cable length:	AC port:	80 cm (2 wires)		
		DC port:	50 cm		

Software name	Manufacturer	Version	Supplied By
SecureCRT	VanDyke	V 6.2.0	SGS

4.7 Test Location

All tests were performed at:

SGS-CSTC Standards Technical Services Co., Ltd., Shenzhen Branch

No. 1 Workshop, M-10, Middle Section, Science & Technology Park, Shenzhen, Guangdong, China. 518057.

Tel: +86 755 2601 2053 Fax: +86 755 2671 0594



Report No.: SHEM170800571903

Page: 7 of 87

4.8 Test Facility

The test facility is recognized, certified, or accredited by the following organizations:

• CNAS (No. CNAS L2929)

CNAS has accredited SGS-CSTC Standards Technical Services Co., Ltd. Shenzhen Branch EMC Lab to ISO/IEC 17025:2005 General Requirements for the Competence of Testing and Calibration Laboratories (CNAS-CL01 Accreditation Criteria for the Competence of Testing and Calibration Laboratories) for the competence in the field of testing.

A2LA (Certificate No. 3816.01)

SGS-CSTC Standards Technical Services Co., Ltd., Shenzhen EMC Laboratory is accredited by the American Association for Laboratory Accreditation(A2LA). Certificate No. 3816.01.

VCCI

The 10m Semi-anechoic chamber and Shielded Room of SGS-CSTC Standards Technical Services Co., Ltd. have been registered in accordance with the Regulations for Voluntary Control Measures with Registration No.: G-823, R-4188, T-1153 and C-2383 respectively.

• FCC -Designation Number: CN1178

SGS-CSTC Standards Technical Services Co., Ltd., Shenzhen EMC Laboratory has been recognized as an accredited testing laboratory.

Designation Number: CN1178. Test Firm Registration Number: 406779.

• Industry Canada (IC)

Two 3m Semi-anechoic chambers and the 10m Semi-anechoic chamber of SGS-CSTC Standards Technical Services Co., Ltd. Shenzhen Branch EMC Lab have been registered by Certification and Engineering Bureau of Industry Canada for radio equipment testing with Registration No.: 4620C-1, 4620C-2, 4620C-3.

4.9 Measurement Uncertainty

No.	Parameter	Measurement Uncertainty
1	Radio Frequency	< ±1 x 10 ⁻⁵
2	Total RF power, conducted	< ±1.5 dB
3	RF power density, conducted	< ±3 dB
4	Spurious emissions, conducted	< ±3 dB
5	All emissions, radiated	< ±6 dB (Below 1GHz) < ±6 dB (Above 1GHz)
6	Temperature	< ±1°C
7	Humidity	< ±5 %
8	DC and low frequency voltages	< ±3 %



Report No.: SHEM170800571903

Page: 8 of 87

5 Equipments Used during Test

Item	Test Equipment	Manufacturer	Model No.	Serial No.	Cal. Date	Cal. Due date
1	Spectrum Analyzer	R&S	FSP-30	2705121009	2017-01-14	2018-01-13
2	Spectrum Analyzer	Agilent	N9020A	MY51240197	2017-07-03	2018-07-02
3	Power meter	R&S	NRP	101641	2017-01-14	2018-01-13
4	Power Sensor	R&S	NRP-Z22	101096	2016-08-06	2017-08-05
5	Signal Generator	R&S	SMR40	100555	2017-07-03	2018-07-02
6	Signal Generator	Agilent	N5182A	MY50143776	2017-07-03	2018-07-02
7	Communication Tester	R&S	CMW500	1201.0002K75	2016-12-24	2017-12-23
8	Switcher	Tonscend	JS0806	JS0806-2	/	/
9	Splitter	Anritsu	MA1612A	M12265	/	/
10	Coupler	e-meca	803-S-1	900-M01	/	/
11	High-low Temperature Cabinet	Suzhou Zhihe	TL-40	50110050	2016-09-11	2017-09-10
12	AC Power Stabilizer	WOCEN	6100	51122	2017-01-14	2018-01-13
13	DC Power Supply	QJE	QJ30003SII	3573/4/3	2017-01-14	2018-01-13
14	EMI Test Receiver	R&S	ESU40	100109	2017-02-13	2018-01-15
15	Active Loop Antenna (9kHz to 30MHz)	R&S	FMZB1519	1519-034	2017-02-13	2018-01-15
16	Broadband Antenna (25MHz to 2GHz)	Schwarzbeck	VULB9168	9168-313	2017-02-13	2018-01-15
17	Broadband Antenna (25MHz to 3GHz)	R&S	HL562	100227	2016-08-30	2017-08-29
18	Horn Antenna (1 -18GHz)	R&S	HF906	100284	2017-02-13	2018-01-15
19	Horn Antenna (1 - 18GHz)	Schwarzbeck	BBHA9120D	9120D-679	2017-02-13	2018-01-15
20	Horn Antenna (14 - 40GHz)	Schwarzbeck	BBHA 9170	BBHA917-0373	2017-02-13	2018-01-15
21	Pre-amplifier (9KHz – 2GHz)	LNA6900	TESEQ	71033	2017-02-13	2018-01-15
22	Pre-amplifier (1 – 26.5GHz)	Schwarzbeck	SCU-F0118-G40- BZ4-CSS(F)	10001	2017-01-14	2018-01-13
23	Pre-amplifier (14 – 40GHz)	Schwarzbeck	SCU-F1840-G35- BZ3-CSS(F)	10001	2017-01-14	2018-01-13
24	Tunable Notch Filter	Wainwright	WRCT800.0/880.0- 0.2/40-5SSK	170397 169777 169780 192507	/	/
25	High pass Filter	FSCW	HP 12/2800-5AA2	19A45-02	/	/
26	EMI test receiver	Rohde & Schwarz	ESR7	101391	2016-12-29	2017-12-28
27	Line impedance stabilization network	SCHWARZBECK	NSLK8127	8127490	2017-01-14	2018-01-13
28	Line impedance stabilization network	EMCO	3816/2	00034161	2017-01-14	2018-01-13
29	RE test Cable	/	/	RE01 RE02 RE06	2016-12-29	2017-12-28
30	RE test Cable	/	/	CE01	2016-12-29	2017-12-28

This document is issued by the Company subject to its General Conditions of Service printed overleaf, available on request or accessible at www.sgs.com/terms_and_conditions.htm and, for electronic format documents, subject to Terms and Conditions for Electronic Documents at www.sgs.com/terms_e-document.htm. Attention is drawn to the limitation of liability, indemnification and jurisdiction issues defined therein. Any holder of this document is advised that information contained hereon reflects the Company's findings at the time of its intervention only and within the limits of Client's instructions, if any. The Company's sole responsibility is to its Client and this document does not exonerate parties to a transaction from exercising all their rights and obligations under the transaction



Report No.: SHEM170800571903

Page: 9 of 87

6 Test Results

6.1 E.U.T. test conditions

Requirements:

15.31(e) For intentional radiators, measurements of the variation of the input power or the radiated signal level of the fundamental frequency component of the emission, as appropriate, shall be performed with the supply voltage varied between 85% and 115% of the nominal rated supply voltage. For battery operated equipment, the equipment tests shall be performed using a new battery.

Operating Environment:

Temperature:	20.0 -25.0 °C
Humidity:	35-75 % RH
Atmospheric Pressure:	99.2 -102 kPa

Test frequencies:

According to the 15.31(m) Measurements on intentional radiators or receivers, other than TV broadcast receivers, shall be performed and. if required reported for each band in which the device can be operated with the device operating at the number of frequencies in each band specified in the following table:

Frequency range over which	Number of	Location in the range of
device operates	frequencies	operation
1 MHz or less	1	Middle
1 to 10 MHz	2	1 near top and 1 near bottom
More than 10 MHz	3	1 near top. 1 near middle and 1 near bottom

Pursuant to Part 15.31(c) For swept frequency equipment, measurements shall be made with the frequency sweep stopped at those frequencies chosen for the measurements to be reported.



Report No.: SHEM170800571903

Page: 10 of 87

6.2 Antenna Requirement

Standard requirement:

An intentional radiator shall be designed to ensure that no antenna other than that furnished by the responsible party shall be used with the device. The use of a permanently attached antenna or of an antenna that uses a unique coupling to the intentional radiator, the manufacturer may design the unit so that a broken antenna can be replaced by the user, but the use of a standard antenna jack or electrical connector is prohibited

The conducted output power limit specified in paragraph (b) of this section is based on the use of antennas with directional gains that do not exceed 6 dBi. Except as shown in paragraph (c) of this section, if transmitting antennas of directional gain greater than 6 dBi are used, the conducted output power from the intentional radiator shall be reduced below the stated values in paragraphs (b)(1), (b)(2), and (b)(3) of this section, as appropriate, by the amount in dB that the directional gain of the antenna exceeds 6 dBi.

EUT Antenna:

The antenna is integral antenna and no consideration of replacement. The gain of the antenna is less than 3.5 dBi





Report No.: SHEM170800571903

Page: 11 of 87

6.3 Conducted Emissions on Mains Terminals

Frequency Range:

150 KHz to 30 MHz

Limit:

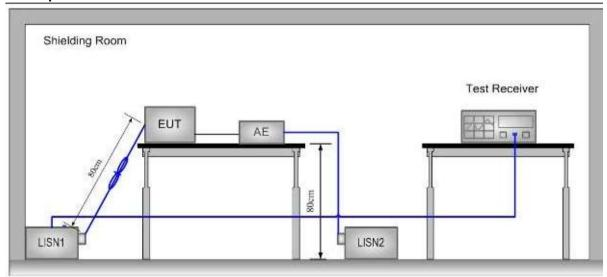
Frequency range	Class B Limits: dB (μV)				
MHz	Quasi-peak	Average			
0.15 to 0.50	66 to 56	56 to 46			
0.50 to 5	56	46			
5 to 30	60	50			

Note1: The limit decreases linearly with the logarithm of the frequency in the

range 0.15 MHz to 0.50MHz.

Note2: The lower limit is applicable at the transition frequency.

Test Setup:



Ground Reference Plane

Test Procedure:

- 1) The mains terminal disturbance voltage was measured with the EUT in a shielded room.
- 2) The EUT was connected to AC power source through a LISN 1 (Line Impedance Stabilization Network) which provides 50Ω/50µH + 5Ω linear impedance. The power cables of all other units of the EUT were connected to a second LISN, which was bonded to the ground reference plane in the same way as the LISN for the unit being measured. A multiple socket outlet strip was used to connect multiple power cables to a single LISN provided the rating of the LISN was not exceeded
- 3) The tabletop EUT was placed upon a non-metallic table 0.8m above the ground reference plane. And for floor-standing arrangement, the EUT was placed on the horizontal ground reference plane, but separated from metallic contact with the ground reference plane by 0.1m of insulation.
- 4) The test was performed with a vertical ground reference plane. The rear of the EUT shall be 0.4 m from the vertical ground reference plane. The vertical ground reference plane was bonded to the horizontal ground reference plane. The LISN was placed 0.8 m from the boundary of the unit under test and bonded to a ground reference plane for LISN mounted on top of the ground reference plane. This distance was between the closest points of the LISN and the EUT. The mains lead of EUT excess 0.8m was folded back and forth parallel to the lead so as to form a horizontal bundle with a length between 0.3m and 0.4m. All other units of the EUT and associated

This document is issued by the Company subject to its General Conditions of Service printed overleaf, available on request or accessible at www.sgs.com/terms and conditions.htm and, for electronic format documents, subject to Terms and Conditions for Electronic Documents at www.sgs.com/terms e-document.htm. Attention is drawn to the limitation of liability, indemnification and jurisdiction issues defined therein. Any holder of this document is advised that information contained hereon reflects the Company's findings at the time of its intervention only and within the limits of Client's instructions, if any. The Company's sole responsibility is to its Client and this document does not exonerate parties to a transaction from exercising all their rights and obligations under the transaction.



Report No.: SHEM170800571903

Page: 12 of 87

equipment were at least 0.8 m from the LISN.

Remark: Pre-scan was performed with peak detected on all ports, Quasi-peak & average measurements were performed at the frequencies at which maximum peak emission level were detected. Pretest under all modes; choose the worst case mode (802.11b in Middle channel) record on the report. Please see the attached Quasi-peak and Average test results.

Test Result: N/A

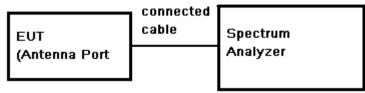


Report No.: SHEM170800571903

Page: 13 of 87

6.4 6dB Occupied Bandwidth

Test Configuration:



Test Procedure:

- 1) Place the EUT on the table and set it in transmitting mode.
- 2) Remove the antenna from the EUT and then connect a low loss RF cable from the antenna port to the spectrum analyzer.
- 3) Set the spectrum analyzer as RBW=100KHz, VBW≥3* RBW, Detector=Peak, Trace mode= Max hold, Sweep=Auto couple.
- 4) Mark the peak frequency and -6dB (upper and lower) frequency.
- 5) Repeat above procedures until all frequency measured was complete.

Limit: ≥ 500 kHz

Test Result: Pass

Test Data:

Test Mode	Test Channel	EBW[MHz]	Limit	Verdict
11B	2412	9.446	0.5	PASS
11B	2437	8.871	0.5	PASS
11B	2462	9.929	0.5	PASS
11G	2412	16.43	0.5	PASS
11G	2437	16.41	0.5	PASS
11G	2462	16.48	0.5	PASS
11N20SISO	2412	17.72	0.5	PASS
11N20SISO	2437	17.68	0.5	PASS
11N20SISO	2462	17.70	0.5	PASS
11N40SISO	2422	36.05	0.5	PASS
11N40SISO	2437	35.22	0.5	PASS
11N40SISO	2452	36.19	0.5	PASS



Report No.: SHEM170800571903

Page: 14 of 87

Test plot as follows:





802.11 b Channel: 2437

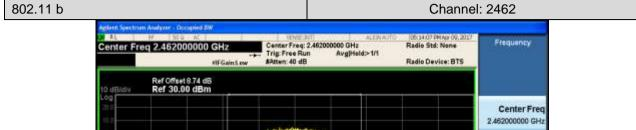


This document is issued by the Company subject to its General Conditions of Service printed overleaf, available on request or accessible at www.sgs.com/terms and conditions.htm and, for electronic format documents, subject to Terms and Conditions for Electronic Documents at www.sgs.com/terms e-document.htm. Attention is drawn to the limitation of liability, indemnification and jurisdiction issues defined therein. Any holder of this document is advised that information contained hereon reflects the Company's findings at the time of its intervention only and within the limits of Client's instructions, if any. The Company's sole responsibility is to its Client and this document does not exonerate parties to a transaction from exercising all their rights and obligations under the transaction



Report No.: SHEM170800571903

Page: 15 of 87





802.11 g Channel: 2412



This document is issued by the Company subject to its General Conditions of Service printed overleaf, available on request or accessible at www.sgs.com/terms and conditions.htm and, for electronic format documents, subject to Terms and Conditions for Electronic Documents at www.sgs.com/terms e-document.htm. Attention is drawn to the limitation of liability, indemnification and jurisdiction issues defined therein. Any holder of this document is advised that information contained hereon reflects the Company's findings at the time of its intervention only and within the limits of Client's instructions, if any. The Company's sole responsibility is to its Client and this document does not exonerate parties to a transaction from exercising all their rights and obligations under the transaction



Report No.: SHEM170800571903

Page: 16 of 87



802.11 g Channel: 2462



This document is issued by the Company subject to its General Conditions of Service printed overleaf, available on request or accessible at www.sgs.com/terms and conditions.htm and, for electronic format documents, subject to Terms and Conditions for Electronic Documents at <a href="https://www.sgs.com/terms e-document.htm. Attention is drawn to the limitation of liability, indemnification and jurisdiction issues defined therein. Any holder of this document is advised that information contained hereon reflects the Company's findings at the time of its intervention only and within the limits of Client's instructions, if any. The Company's sole responsibility is to its Client and this document does not exonerate parties to a transaction from exercising all their rights and obligations under the transaction



Report No.: SHEM170800571903

Page: 17 of 87





802.11 n (HT20) Channel: 2437



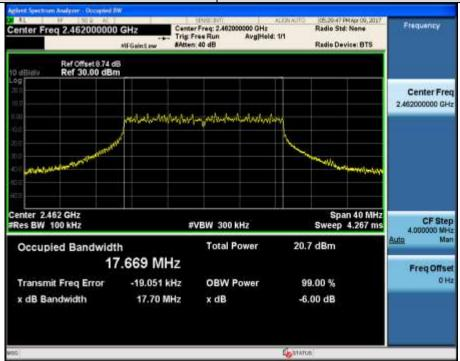
This document is issued by the Company subject to its General Conditions of Service printed overleaf, available on request or accessible at www.sgs.com/terms and conditions.htm and, for electronic format documents, subject to Terms and Conditions for Electronic Documents at <a href="https://www.sgs.com/terms e-document.htm. Attention is drawn to the limitation of liability, indemnification and jurisdiction issues defined therein. Any holder of this document is advised that information contained hereon reflects the Company's findings at the time of its intervention only and within the limits of Client's instructions, if any. The Company's sole responsibility is to its Client and this document does not exonerate parties to a transaction from exercising all their rights and obligations under the transaction



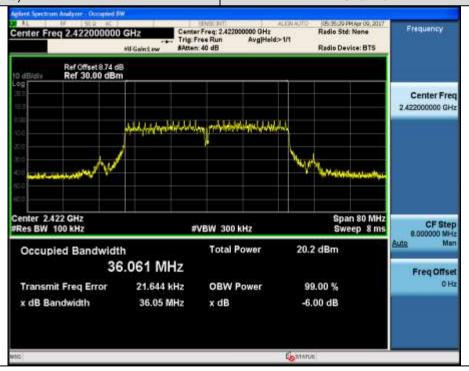
Report No.: SHEM170800571903

Page: 18 of 87





802.11 n (HT40) Channel: 2422



This document is issued by the Company subject to its General Conditions of Service printed overleaf, available on request or accessible at www.sgs.com/terms and conditions.htm and, for electronic format documents, subject to Terms and Conditions for Electronic Documents at www.sgs.com/terms e-document.htm. Attention is drawn to the limitation of liability, indemnification and jurisdiction issues defined therein. Any holder of this document is advised that information contained hereon reflects the Company's findings at the time of its intervention only and within the limits of Client's instructions, if any. The Company's sole responsibility is to its Client and this document does not exonerate parties to a transaction from exercising all their rights and obligations under the transaction



Report No.: SHEM170800571903

Page: 19 of 87





802.11 n (HT40) Channel: 2452



This document is issued by the Company subject to its General Conditions of Service printed overleaf, available on request or accessible at www.sgs.com/terms and conditions.htm and, for electronic format documents, subject to Terms and Conditions for Electronic Documents at www.sgs.com/terms e-document.htm. Attention is drawn to the limitation of liability, indemnification and jurisdiction issues defined therein. Any holder of this document is advised that information contained hereon reflects the Company's findings at the time of its intervention only and within the limits of Client's instructions, if any. The Company's sole responsibility is to its Client and this document does not exonerate parties to a transaction from exercising all their rights and obligations under the transaction



Report No.: SHEM170800571903

Page: 20 of 87

6.5 Conducted Peak Output Power

Test Configuration:

Connected cable Spectrum Analyzer

Test Procedure:

- 1) Place the EUT on the table and set it in transmitting mode.
- 2) Remove the antenna from the EUT and then connect a low loss RF cable from the antenna port to the spectrum.
- 3) Set the spectrum analyzer as RBW=0.51MHz, VBW≥3* RBW, Detector=Peak, Span≥1.5 x DTS bandwidth, Trace mode= Max hold, Sweep=Auto couple
- 4) Allow trace to fully stabilize.
- Use the instrument's band/channel power measurement function with the band limits set equal to the DTS bandwidth edges
- 6) Record the max. Power channel reading.
- 7) Repeat above procedures until all the frequency measured were complete.

Test Limit: 30dBm
Test Result: Pass

Test Data:

Test Mode	Test Channel	Power[dBm]	Limit[dBm]	Verdict
11B	2412	19.74	30	PASS
11B	2437	20.34	30	PASS
11B	2462	20.38	30	PASS
11G	2412	20.04	30	PASS
11G	2437	20.79	30	PASS
11G	2462	20.77	30	PASS
11N20SISO	2412	20.22	30	PASS
11N20SISO	2437	20.85	30	PASS
11N20SISO	2462	21.07	30	PASS
11N40SISO	2422	20.46	30	PASS
11N40SISO	2437	20.81	30	PASS
11N40SISO	2452	20.98	30	PASS

This document is issued by the Company subject to its General Conditions of Service printed overleaf, available on request or accessible at www.sgs.com/terms and conditions.htm and, for electronic format documents, subject to Terms and Conditions for Electronic Documents at www.sgs.com/terms e-document.htm. Attention is drawn to the limitation of liability, indemnification and jurisdiction issues defined therein. Any holder of this document is advised that information contained hereon reflects the Company's findings at the time of its intervention only and within the limits of Client's instructions, if any. The Company's sole responsibility is to its Client and this document does not exonerate parties to a transaction from exercising all their rights and obligations under the transaction

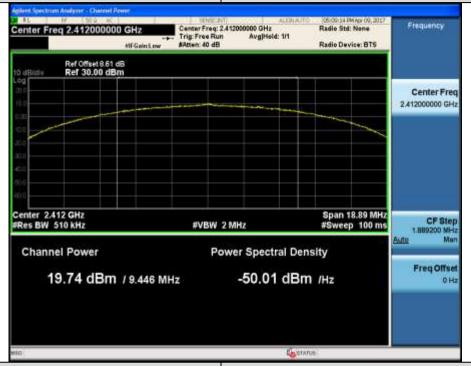


Report No.: SHEM170800571903

Page: 21 of 87

Test plot as follows:

802.11 b Channel: 2412



802.11 b Channel: 2437



This document is issued by the Company subject to its General Conditions of Service printed overleaf, available on request or accessible at www.sgs.com/terms and conditions.htm and, for electronic format documents, subject to Terms and Conditions for Electronic Documents at <a href="https://www.sgs.com/terms e-document.htm. Attention is drawn to the limitation of liability, indemnification and jurisdiction issues defined therein. Any holder of this document is advised that information contained hereon reflects the Company's findings at the time of its intervention only and within the limits of Client's instructions, if any. The Company's sole responsibility is to its Client and this document does not exonerate parties to a transaction from exercising all their rights and obligations under the transaction



Report No.: SHEM170800571903

Page: 22 of 87





802.11 g Channel: 2412



This document is issued by the Company subject to its General Conditions of Service printed overleaf, available on request or accessible at www.sgs.com/terms and conditions.htm and, for electronic format documents, subject to Terms and Conditions for Electronic Documents at www.sgs.com/terms e-document.htm. Attention is drawn to the limitation of liability, indemnification and jurisdiction issues defined therein. Any holder of this document is advised that information contained hereon reflects the Company's findings at the time of its intervention only and within the limits of Client's instructions, if any. The Company's sole responsibility is to its Client and this document does not exonerate parties to a transaction from exercising all their rights and obligations under the transaction



Report No.: SHEM170800571903

Page: 23 of 87







This document is issued by the Company subject to its General Conditions of Service printed overleaf, available on request or accessible at www.sgs.com/terms and conditions.htm and, for electronic format documents, subject to Terms and Conditions for Electronic Documents at <a href="https://www.sgs.com/terms e-document.htm. Attention is drawn to the limitation of liability, indemnification and jurisdiction issues defined therein. Any holder of this document is advised that information contained hereon reflects the Company's findings at the time of its intervention only and within the limits of Client's instructions, if any. The Company's sole responsibility is to its Client and this document does not exonerate parties to a transaction from exercising all their rights and obligations under the transaction



Report No.: SHEM170800571903

Page: 24 of 87





802.11 n (HT20) Channel: 2437




This document is issued by the Company subject to its General Conditions of Service printed overleaf, available on request or accessible at www.sgs.com/terms and conditions.htm and, for electronic format documents, subject to Terms and Conditions for Electronic Documents at www.sgs.com/terms e-document.htm. Attention is drawn to the limitation of liability, indemnification and jurisdiction issues defined therein. Any holder of this document is advised that information contained hereon reflects the Company's findings at the time of its intervention only and within the limits of Client's instructions, if any. The Company's sole responsibility is to its Client and this document does not exonerate parties to a transaction from exercising all their rights and obligations under the transaction



Report No.: SHEM170800571903

Page: 25 of 87





802.11 n (HT40) Channel: 2422



This document is issued by the Company subject to its General Conditions of Service printed overleaf, available on request or accessible at www.sgs.com/terms and conditions.htm and, for electronic format documents, subject to Terms and Conditions for Electronic Documents at www.sgs.com/terms e-document.htm. Attention is drawn to the limitation of liability, indemnification and jurisdiction issues defined therein. Any holder of this document is advised that information contained hereon reflects the Company's findings at the time of its intervention only and within the limits of Client's instructions, if any. The Company's sole responsibility is to its Client and this document does not exonerate parties to a transaction from exercising all their rights and obligations under the transaction



Report No.: SHEM170800571903

Page: 26 of 87

802.11 n (HT40) Channel: 2437



802.11 n (HT40) Channel: 2452



This document is issued by the Company subject to its General Conditions of Service printed overleaf, available on request or accessible at www.sgs.com/terms and conditions.htm and, for electronic format documents, subject to Terms and Conditions for Electronic Documents at www.sgs.com/terms e-document.htm. Attention is drawn to the limitation of liability, indemnification and jurisdiction issues defined therein. Any holder of this document is advised that information contained hereon reflects the Company's findings at the time of its intervention only and within the limits of Client's instructions, if any. The Company's sole responsibility is to its Client and this document does not exonerate parties to a transaction from exercising all their rights and obligations under the transaction



Report No.: SHEM170800571903

Page: 27 of 87

6.6 Peak Power Spectral Density

Test Configuration:

EUT

(Antenna Port

Connected cable Spectrum Analyzer

Test Procedure:

- Remove the antenna from the EUT and then connect a low RF cable from the antenna port to the spectrum.
- Set the spectrum analyzer: Center Frequency= Channel Frequency, RBW
 = 3 kHz VBW = 10 kHz. Span= 1.5 times the DTS bandwidth, Sweep = auto; Detector = Peak; Trace mode=max hold, Trace=Max hold.
- Use the peak marker function to determine the maximum amplitude level within the RBW.
- 4) Record the marker level for the particular mode.
- 5) Repeat these steps for other channel and modes.

Test Limit: 8dBm/3kHz

Test Result: Pass

Test Data:

1 est Data.				
Test Mode	Test Channel	PSD[dBm/MHz]	Limit[dBm/MHz]	Verdict
11B	2412	-6.711	8.00	PASS
11B	2437	-5.759	8.00	PASS
11B	2462	-6.052	8.00	PASS
11G	2412	-9.723	8.00	PASS
11G	2437	-8.059	8.00	PASS
11G	2462	-8.629	8.00	PASS
11N20SISO	2412	-10.065	8.00	PASS
11N20SISO	2437	-9.251	8.00	PASS
11N20SISO	2462	-9.303	8.00	PASS
11N40SISO	2422	-12.272	8.00	PASS
11N40SISO	2437	-10.81	8.00	PASS
11N40SISO	2452	-12.87	8.00	PASS



Report No.: SHEM170800571903

Page: 28 of 87

Test plot as follows:

802.11 b Channel: 2412



802.11 b Channel: 2437



This document is issued by the Company subject to its General Conditions of Service printed overleaf, available on request or accessible at www.sgs.com/terms and conditions.htm and, for electronic format documents, subject to Terms and Conditions for Electronic Documents at www.sgs.com/terms e-document.htm. Attention is drawn to the limitation of liability, indemnification and jurisdiction issues defined therein. Any holder of this document is advised that information contained hereon reflects the Company's findings at the time of its intervention only and within the limits of Client's instructions, if any. The Company's sole responsibility is to its Client and this document does not exonerate parties to a transaction from exercising all their rights and obligations under the transaction



Report No.: SHEM170800571903

Page: 29 of 87

802.11 b Channel: 2462



802.11 g Channel: 2412



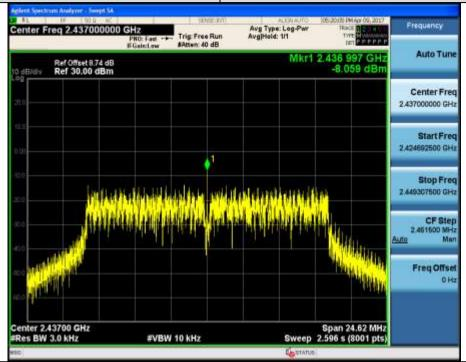
This document is issued by the Company subject to its General Conditions of Service printed overleaf, available on request or accessible at www.sgs.com/terms and conditions.htm and, for electronic format documents, subject to Terms and Conditions for Electronic Documents at <a href="https://www.sgs.com/terms e-document.htm. Attention is drawn to the limitation of liability, indemnification and jurisdiction issues defined therein. Any holder of this document is advised that information contained hereon reflects the Company's findings at the time of its intervention only and within the limits of Client's instructions, if any. The Company's sole responsibility is to its Client and this document does not exonerate parties to a transaction from exercising all their rights and obligations under the transaction



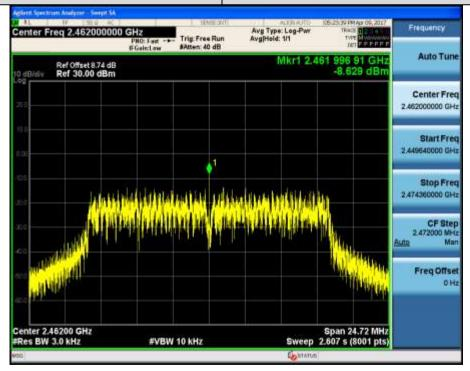
Report No.: SHEM170800571903

Page: 30 of 87





802.11 g Channel: 2462



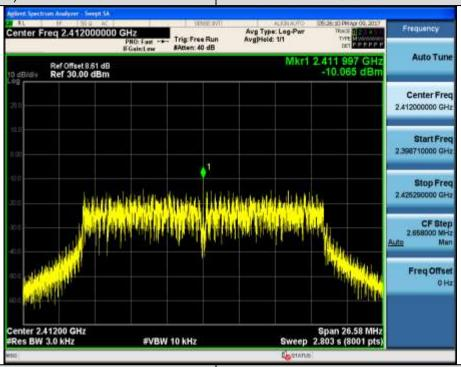
This document is issued by the Company subject to its General Conditions of Service printed overleaf, available on request or accessible at www.sgs.com/terms_and_conditions.htm and, for electronic format documents, subject to Terms and Conditions for Electronic Documents at www.sgs.com/terms_e-document.htm. Attention is drawn to the limitation of liability, indemnification and jurisdiction issues defined therein. Any holder of this document is advised that information contained hereon reflects the Company's findings at the time of its intervention only and within the limits of Client's instructions, if any. The Company's sole responsibility is to its Client and this document does not exonerate parties to a transaction from exercising all their rights and obligations under the transaction



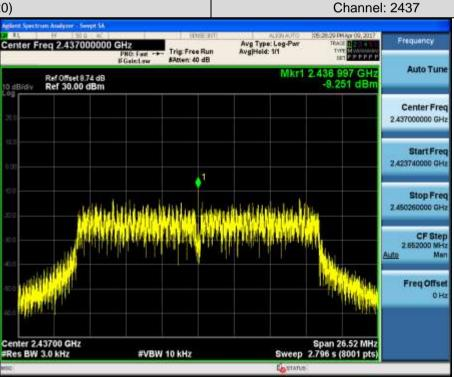
Report No.: SHEM170800571903

Page: 31 of 87

802.11 n (HT20) Channel: 2412



802.11 n (HT20)



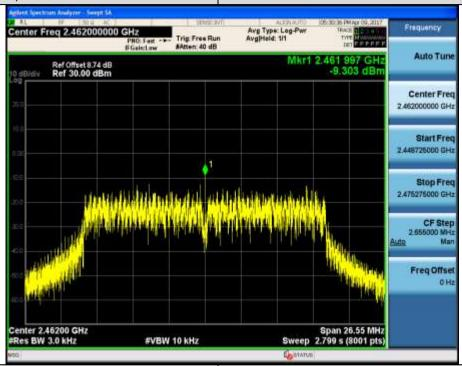
This document is issued by the Company subject to its General Conditions of Service printed overleaf, available on request or accessible at www.sgs.com/terms_and_conditions.htm and, for electronic format documents, subject to Terms and Conditions for Electronic Documents at www.sgs.com/terms_e-document.htm. Attention is drawn to the limitation of liability, indemnification and jurisdiction issues defined therein. Any holder of this document is advised that information contained hereon reflects the Company's findings at the time of its intervention only and within the limits of Client's instructions, if any. The Company's sole responsibility is to its Client and this document does not exonerate parties to a transaction from exercising all their rights and obligations under the transaction



Report No.: SHEM170800571903

Page: 32 of 87

802.11 n (HT20) Channel: 2462



802.11 n (HT40) Channel: 2422



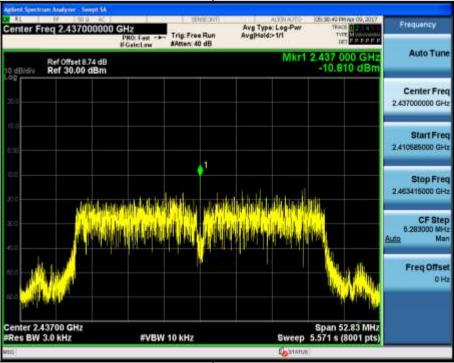
This document is issued by the Company subject to its General Conditions of Service printed overleaf, available on request or accessible at www.sgs.com/terms_and_conditions.htm and, for electronic format documents, subject to Terms and Conditions for Electronic Documents at www.sgs.com/terms_e-document.htm. Attention is drawn to the limitation of liability, indemnification and jurisdiction issues defined therein. Any holder of this document is advised that information contained hereon reflects the Company's findings at the time of its intervention only and within the limits of Client's instructions, if any. The Company's sole responsibility is to its Client and this document does not exonerate parties to a transaction from exercising all their rights and obligations under the transaction



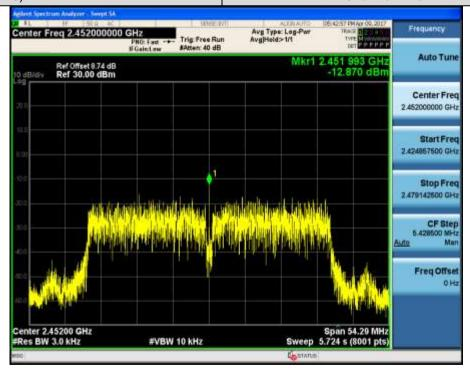
Report No.: SHEM170800571903

Page: 33 of 87

802.11 n (HT40) Channel: 2437



802.11 n (HT40) Channel: 2452



This document is issued by the Company subject to its General Conditions of Service printed overleaf, available on request or accessible at www.sgs.com/terms_and_conditions.htm and, for electronic format documents, subject to Terms and Conditions for Electronic Documents at www.sgs.com/terms_e-document.htm. Attention is drawn to the limitation of liability, indemnification and jurisdiction issues defined therein. Any holder of this document is advised that information contained hereon reflects the Company's findings at the time of its intervention only and within the limits of Client's instructions, if any. The Company's sole responsibility is to its Client and this document does not exonerate parties to a transaction from exercising all their rights and obligations under the transaction



Report No.: SHEM170800571903

Page: 34 of 87

6.7 Conducted Spurious Emissions and Band-edge

Test Configuration:

Connected cable Spectrum

(Antenna Port Analyzer

Test Procedure:

- 1) Remove the antenna from the EUT and then connect a low RF cable from the antenna port to the spectrum.
- 2) Set the spectrum analyzer: RBW = 100KHz. VBW = 300KHz. Sweep = auto; Detector Function = Peak (Max. hold).

Limit:

(d) In any 100 kHz bandwidth outside the frequency band in which the spread spectrum or digitally modulated intentional radiator is operating, the radio frequency power that is produced by the intentional radiator shall be at least 20 dB below that in the 100 kHz bandwidth within the band that contains the Highest level of the desired power, based on either an RF conducted or a radiated measurement, provided the transmitter demonstrates compliance with the peak conducted power limits.

Test Result: Pass



Report No.: SHEM170800571903

Page: 35 of 87

6.7.1 Conducted spurious emission

Test Mode	Test Channel	StartFre [MHz]	StopFre [MHz]	RBW [kHz]	VBW [kHz]	Pref[dBm]	Max. Level [dBm]	Limit [dBm]	Verdict
11B	2412	30	10000	100	300	3.643	-44.184	-16.357	PASS
11B	2412	10000	26000	100	300	3.643	-34.578	-16.357	PASS
11B	2437	30	10000	100	300	4.522	-44.321	-15.478	PASS
11B	2437	10000	26000	100	300	4.522	-34.481	-15.478	PASS
11B	2462	30	10000	100	300	5.031	-44.434	-14.969	PASS
11B	2462	10000	26000	100	300	5.031	-33.865	-14.969	PASS
11G	2412	30	10000	100	300	1.776	-44.768	-18.224	PASS
11G	2412	10000	26000	100	300	1.776	-35.415	-18.224	PASS
11G	2437	30	10000	100	300	2.66	-45.040	-17.34	PASS
11G	2437	10000	26000	100	300	2.66	-34.490	-17.34	PASS
11G	2462	30	10000	100	300	2.652	-44.929	-17.348	PASS
11G	2462	10000	26000	100	300	2.652	-35.030	-17.348	PASS
11N20SISO	2412	30	10000	100	300	2.028	-43.182	-17.972	PASS
11N20SISO	2412	10000	26000	100	300	2.028	-33.827	-17.972	PASS
11N20SISO	2437	30	10000	100	300	2.783	-44.436	-17.217	PASS
11N20SISO	2437	10000	26000	100	300	2.783	-34.452	-17.217	PASS
11N20SISO	2462	30	10000	100	300	2.781	-43.761	-17.219	PASS
11N20SISO	2462	10000	26000	100	300	2.781	-34.427	-17.219	PASS
11N40SISO	2422	30	10000	100	300	0.024	-44.321	-19.976	PASS
11N40SISO	2422	10000	26000	100	300	0.024	-34.719	-19.976	PASS
11N40SISO	2437	30	10000	100	300	0.243	-44.345	-19.757	PASS
11N40SISO	2437	10000	26000	100	300	0.243	-34.857	-19.757	PASS
11N40SISO	2452	30	10000	100	300	0.212	-44.913	-19.788	PASS
11N40SISO	2452	10000	26000	100	300	0.212	-33.991	-19.788	PASS



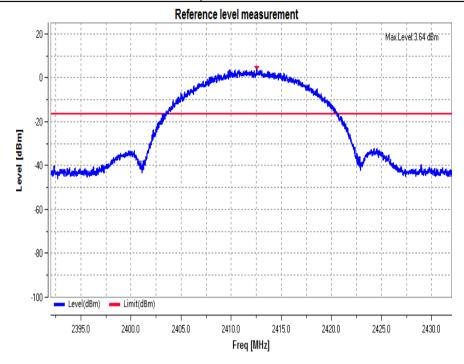
Report No.: SHEM170800571903

Page: 36 of 87

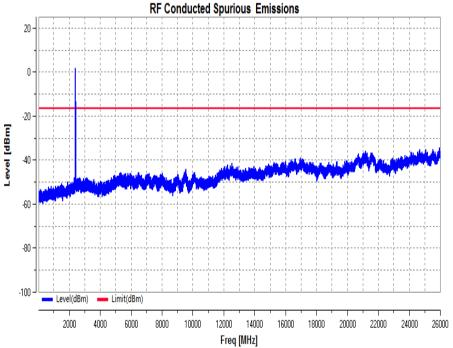
Test plot as follows:

802.11 b Channel: 2412

Pref:



CSE:



This document is issued by the Company subject to its General Conditions of Service printed overleaf, available on request or accessible at www.sgs.com/terms_and_conditions.htm and, for electronic format documents, subject to Terms and Conditions for Electronic Documents at www.sgs.com/terms_e-document.htm. Attention is drawn to the limitation of liability, indemnification and jurisdiction issues defined therein. Any holder of this document is advised that information contained hereon reflects the Company's findings at the time of its intervention only and within the limits of Client's instructions, if any. The Company's sole responsibility is to its Client and this document does not exonerate parties to a transaction from exercising all their rights and obligations under the transaction

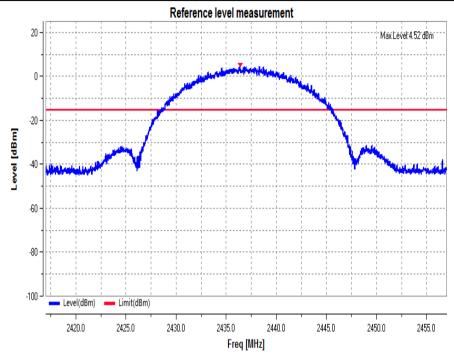


Report No.: SHEM170800571903

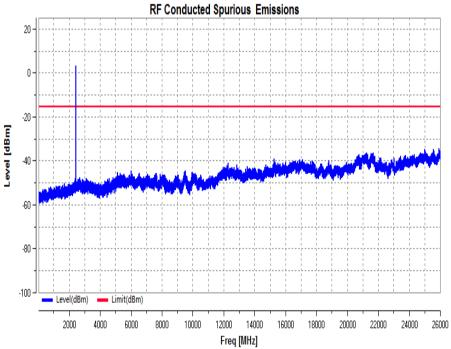
Page: 37 of 87



Pref:



CSE:



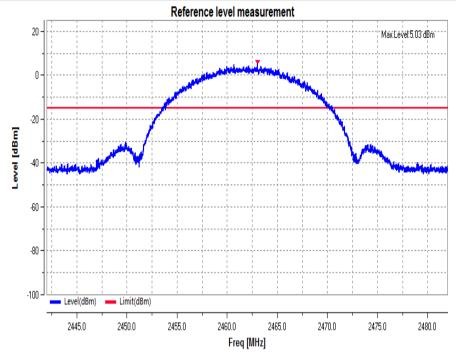


Report No.: SHEM170800571903

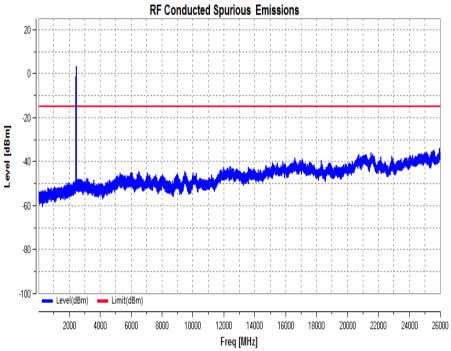
Page: 38 of 87



Pref:







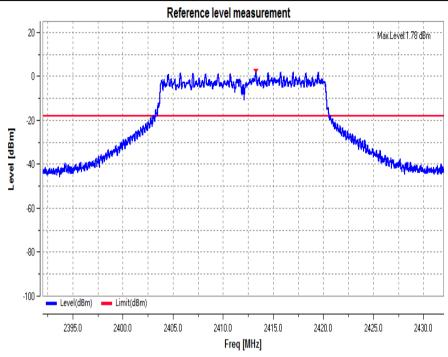


Report No.: SHEM170800571903

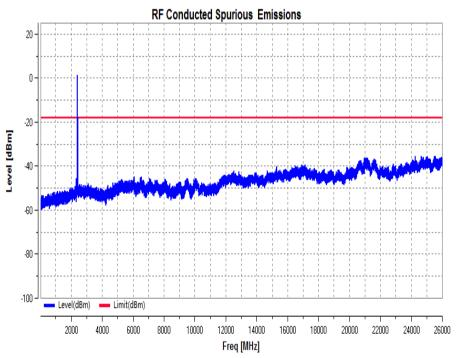
Page: 39 of 87



Pref:



CSE:



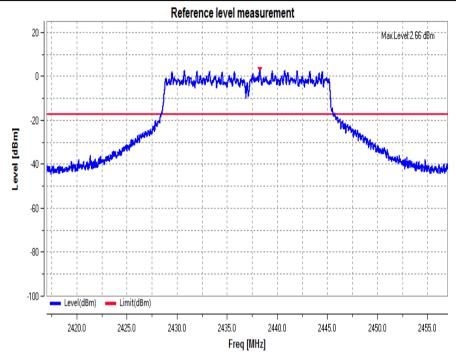


Report No.: SHEM170800571903

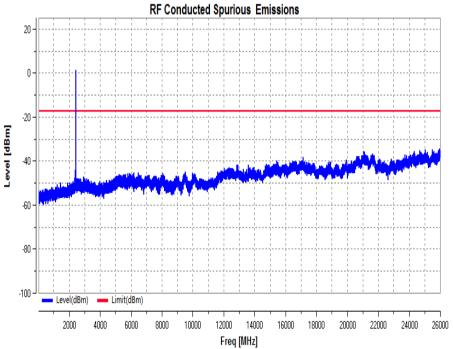
Page: 40 of 87



Pref:



CSE:



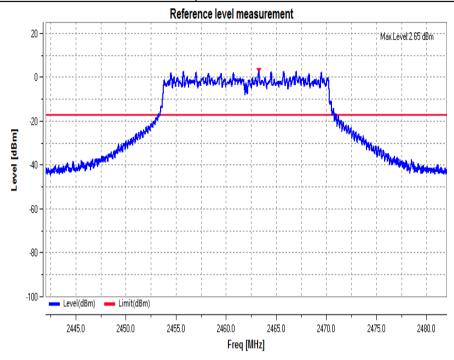


Report No.: SHEM170800571903

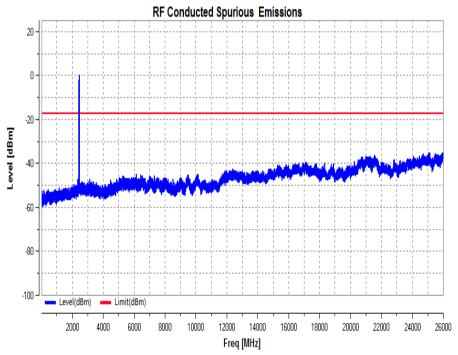
Page: 41 of 87



Pref:







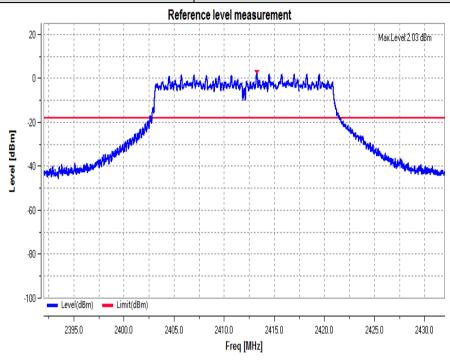


Report No.: SHEM170800571903

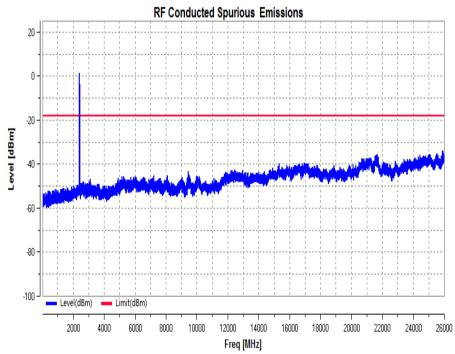
Page: 42 of 87



Pref:



CSE:



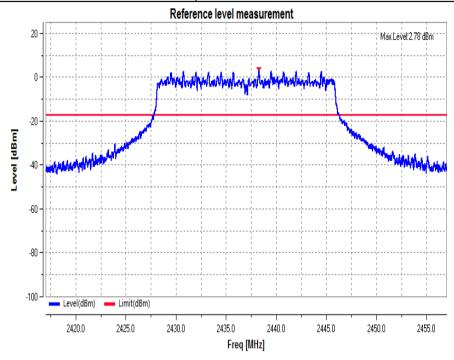


Report No.: SHEM170800571903

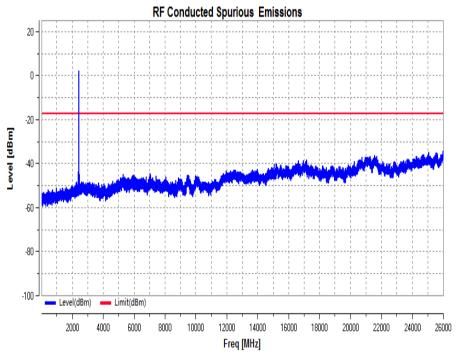
Page: 43 of 87



Pref:



CSE:



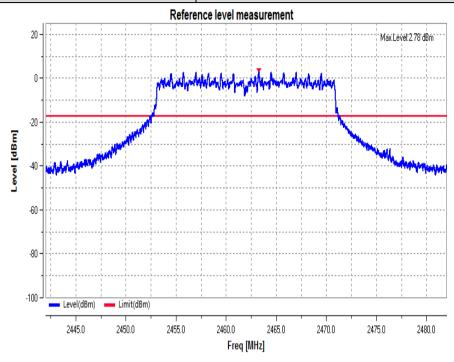


Report No.: SHEM170800571903

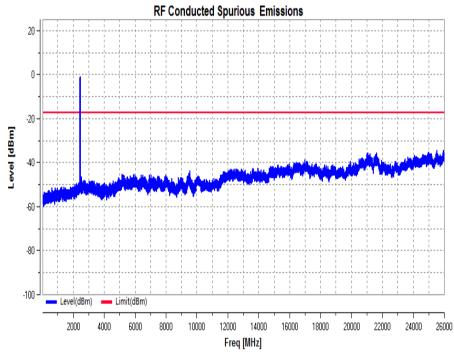
Page: 44 of 87



Pref:



CSE:



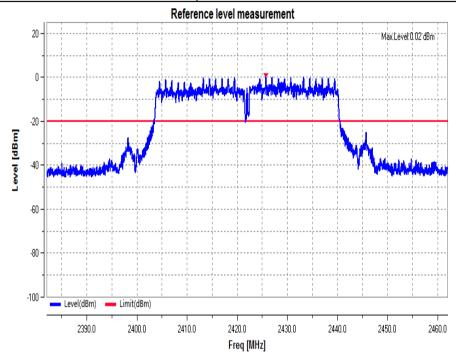


Report No.: SHEM170800571903

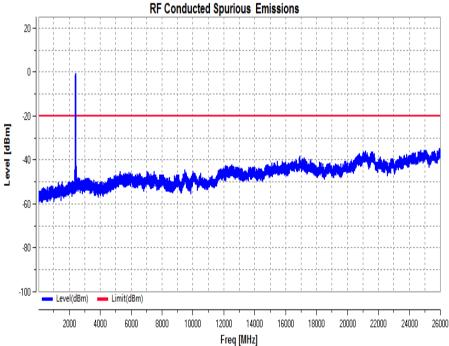
Page: 45 of 87

802.11 n(HT40) Channel: 2422

Pref:



CSE:



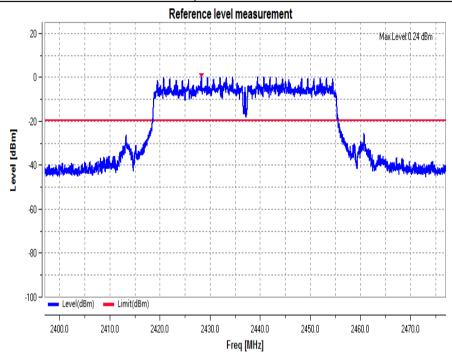


Report No.: SHEM170800571903

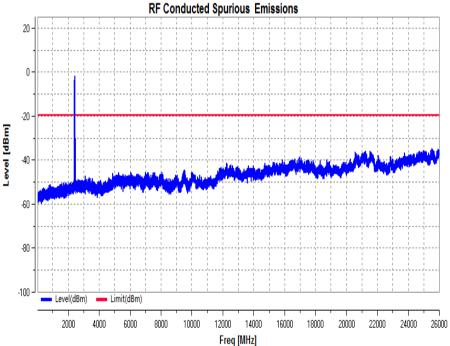
Page: 46 of 87



Pref:



CSE:



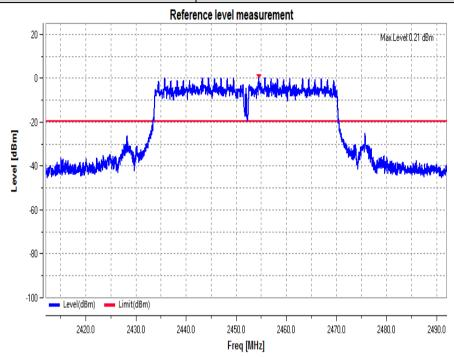


Report No.: SHEM170800571903

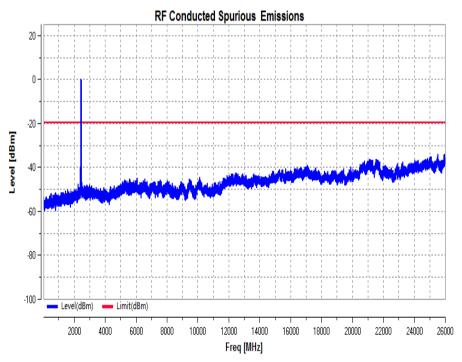
Page: 47 of 87



Pref:



CSE:





Report No.: SHEM170800571903

Page: 48 of 87

6.7.2 Conducted Band-edge

Test Mode	Test Channel	Carrier Power[dBm]	Max. Spurious Level [dBm]	Limit [dBm]	Verdict
11B	2412	3.944	-40.008	-16.06	PASS
11B	2462	4.631	-40.204	-15.37	PASS
11G	2412	1.802	-39.518	-18.2	PASS
11G	2462	2.786	-39.360	-17.21	PASS
11N20SISO	2412	1.981	-39.756	-18.02	PASS
11N20SISO	2462	2.749	-38.994	-17.25	PASS
11N40SISO	2422	0.058	-39.342	-19.94	PASS
11N40SISO	2452	0.427	-37.964	-19.57	PASS

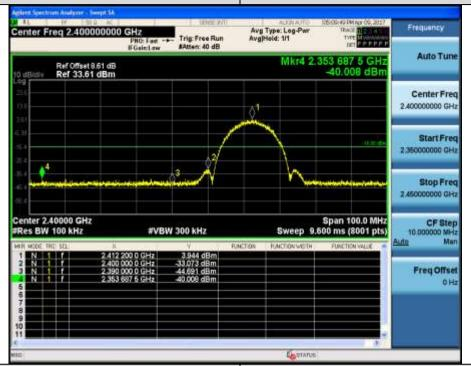


Report No.: SHEM170800571903

Page: 49 of 87

Test plot as follows:

802.11 b Channel: 2412



802.11 b Channel: 2462




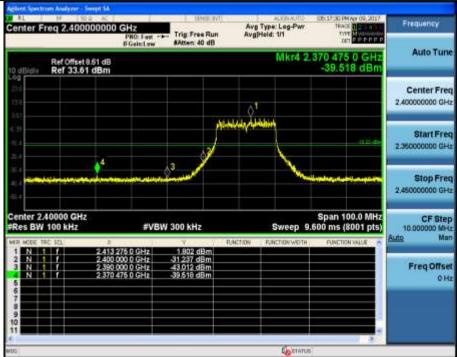
This document is issued by the Company subject to its General Conditions of Service printed overleaf, available on request or accessible at www.sgs.com/terms_and_conditions.htm and, for electronic format documents, subject to Terms and Conditions for Electronic Documents at www.sgs.com/terms_e-document.htm. Attention is drawn to the limitation of liability, indemnification and jurisdiction issues defined therein. Any holder of this document is advised that information contained hereon reflects the Company's findings at the time of its intervention only and within the limits of Client's instructions, if any. The Company's sole responsibility is to its Client and this document does not exonerate parties to a transaction from exercising all their rights and obligations under the transaction



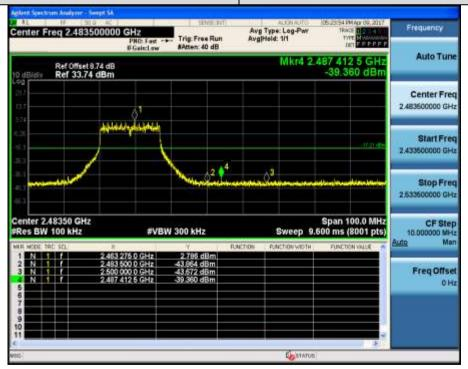
Report No.: SHEM170800571903

Page: 50 of 87





802.11 g Channel: 2462



This document is issued by the Company subject to its General Conditions of Service printed overleaf, available on request or accessible at www.sgs.com/terms_and_conditions.htm and, for electronic format documents, subject to Terms and Conditions for Electronic Documents at www.sgs.com/terms_e-document.htm. Attention is drawn to the limitation of liability, indemnification and jurisdiction issues defined therein. Any holder of this document is advised that information contained hereon reflects the Company's findings at the time of its intervention only and within the limits of Client's instructions, if any. The Company's sole responsibility is to its Client and this document does not exonerate parties to a transaction from exercising all their rights and obligations under the transaction



Report No.: SHEM170800571903

Page: 51 of 87

802.11 n(HT20) Channel: 2412



802.11 n(HT20) Channel: 2462



This document is issued by the Company subject to its General Conditions of Service printed overleaf, available on request or accessible at www.sgs.com/terms_and_conditions.htm and, for electronic format documents, subject to Terms and Conditions for Electronic Documents at www.sgs.com/terms_e-document.htm. Attention is drawn to the limitation of liability, indemnification and jurisdiction issues defined therein. Any holder of this document is advised that information contained hereon reflects the Company's findings at the time of its intervention only and within the limits of Client's instructions, if any. The Company's sole responsibility is to its Client and this document does not exonerate parties to a transaction from exercising all their rights and obligations under the transaction



Report No.: SHEM170800571903

Page: 52 of 87

802.11 n(HT40) Channel: 2422



802.11 n(HT40) Channel: 2452



This document is issued by the Company subject to its General Conditions of Service printed overleaf, available on request or accessible at www.sgs.com/terms_and_conditions.htm and, for electronic format documents, subject to Terms and Conditions for Electronic Documents at www.sgs.com/terms_e-document.htm. Attention is drawn to the limitation of liability, indemnification and jurisdiction issues defined therein. Any holder of this document is advised that information contained hereon reflects the Company's findings at the time of its intervention only and within the limits of Client's instructions, if any. The Company's sole responsibility is to its Client and this document does not exonerate parties to a transaction from exercising all their rights and obligations under the transaction



Report No.: SHEM170800571903

Page: 53 of 87

6.8 Radiated Spurious Emissions and Band-edge

Frequency Range: 9KHz to 25GHz

Test site/setup: Measurement Distance: 3m

Test instrumentation set-up:

Frequency Range	Detector	RBW	VBW
0.009MHz-0.090MHz	Peak	10kHz	30kHz
0.009MHz-0.090MHz	Average	10kHz	30kHz
0.090MHz-0.110MHz	Quasi-peak	10kHz	30kHz
0.110MHz-0.490MHz	Peak	10kHz	30kHz
0.110MHz-0.490MHz	Average	10kHz	30kHz
0.490MHz -30MHz	Quasi-peak	10kHz	30kHz
30MHz-1GHz	Quasi-peak	100kHz	300kHz
Above 1GHz	Peak	RBW=1MHz	VBW≥RBW
Above 1GHZ	Average	NDW=1MIZ	VBW=10Hz

Sweep=Auto

15.209 Limit:

Frequency	Field strength (microvolt/meter)	Limit (dBuV/m)
0.009MHz-0.490MHz	2400/F(KHz)	128.5 ~ 93.8
0.490MHz-1.705MHz	24000/F(KHz)	73.8 ~63.0
1.705MHz-30MHz	30	69.5
30MHz-88MHz	100	40.0
88MHz-216MHz	150	43.5
216MHz-960MHz	200	46.0
960MHz-1GHz	500	54.0
Above 1GHz	500	54.0

Note: 15.35(b), Unless otherwise specified, the limit on peak radio frequency emissions is 20dB above the maximum permitted average emission limit applicable to the equipment under test. This peak limit applies to the total peak emission level radiated by the device.



Report No.: SHEM170800571903

Page: 54 of 87

Test Configuration:

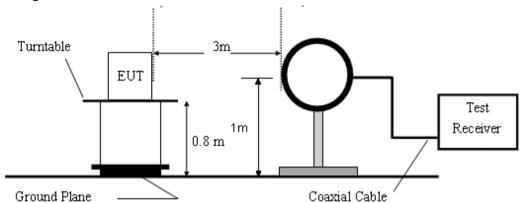


Figure 1. Below 30MHz radiated emissions test configuration

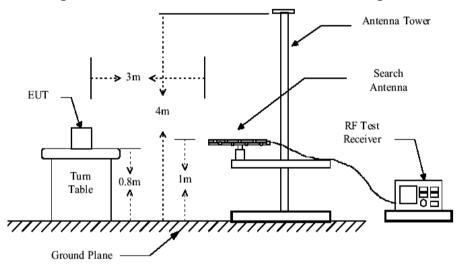


Figure 2. 30MHz to 1GHz radiated emissions test configuration

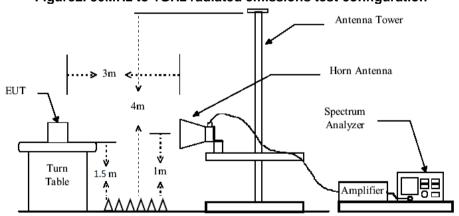


Figure 3. Above 1GHz radiated emissions test configuration



Report No.: SHEM170800571903

Page: 55 of 87

- Test Procedure: 1) The procedure used was ANSI Standard C63.10. The receiver was scanned from 9 KHz to 25GHz.When an emission was found, the table was rotated to produce the maximum signal strength. An initial pre-scan was performed for in peak detection mode using the receiver. The EUT was measured for both the Horizontal and Vertical polarities and performed a pre-test three orthogonal planes. For intentional radiators, measurements of the variation of the input power or the radiated signal level of the fundamental frequency component of the emission, as appropriate, shall be performed with the supply voltage varied between 85% and 115% of the nominal rated supply voltage. The worst case emissions were reported.
 - 2) Low noise amplifier was used below 1GHz, High pass Filter was used above 3GHz. We did not use any amplifier or filter between 1G and 3GHz.
 - 3) Test were performed for their spatial orthogonal(X, Y, Z), the worst test data (X orthogonal) was submitted.
 - a) For this intentional radiator operates below 25 GHz, the spectrum shall be investigated to the tenth harmonic of the highest fundamental frequency. And above the third harmonic of this intentional radiator, the disturbance is very low. So the test result only displays to 5rd harmonic.
 - b) As shown in Section, for frequencies above 1000MHz. the above field strength limits are based on average limits. However, the peak field strength of any emission shall not exceed the maximum permitted average limits specified above by more than 20 dB under any condition of modulation.
 - 4) Pretest under all modes below 1GHz; choose the worst case mode (802.11b) record on the report.
 - 5) No spurious emissions were detected within 20dB of limit below 30MHz.

Test Result: Pass



Report No.: SHEM170800571903

Page: 56 of 87

6.8.1 Radiated Spurious Emissions

30MHz-1GHz:

JOIVII I	<u>z-1GHZ.</u>									
Item	Freq.	Read Level	Antenna Factor	Preamp Factor	Cable Loss	Result Level	Limit Line	Over Limit	Detector	Polarization
(Mark)	(MHz)	(dBµV)	(dB/m)	(dB)	(dB)	(dBµV/m)	(dBµV/m)	(dB)		
1	43.97	24.89	13.30	28.80	0.23	9.62	40.00	-30.38	QP	Horizontal
2	167.82	28.71	12.18	28.30	0.65	13.24	43.50	-30.26	QP	Horizontal
3	266.61	37.28	12.26	27.90	0.79	22.43	46.00	-23.57	QP	Horizontal
4	301.42	42.18	13.49	27.90	0.84	28.61	46.00	-17.39	QP	Horizontal
5	440.20	36.24	16.38	28.98	1.07	24.71	46.00	-21.29	QP	Horizontal
6	742.26	36.81	21.72	29.26	1.85	31.12	46.00	-14.88	QP	Horizontal
1	44.12	31.52	13.29	28.80	0.24	16.25	40.00	-23.75	QP	Vertical
2	61.56	31.61	12.29	28.80	0.30	15.40	40.00	-24.60	QP	Vertical
3	150.54	30.91	12.76	28.40	0.62	15.89	43.50	-27.61	QP	Vertical
4	278.07	55.24	12.22	27.90	0.81	40.37	46.00	-5.63	QP	Vertical
5	440.20	42.70	16.38	28.98	1.07	31.17	46.00	-14.83	QP	Vertical
6	576.64	39.63	20.23	29.24	1.33	31.95	46.00	-14.05	QP	Vertical

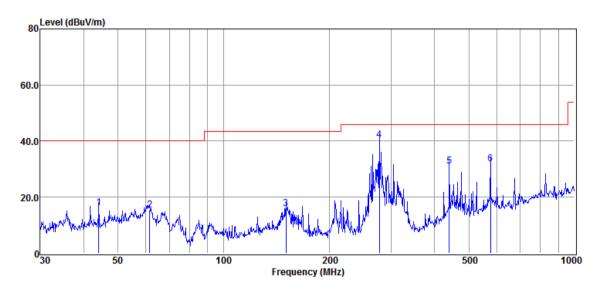
Result Level = Read Level + Antenna Factor + Cable loss - Preamp Factor



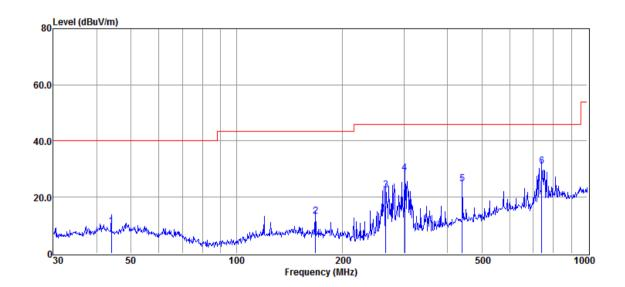
Report No.: SHEM170800571903

Page: 57 of 87

Test plot as below: Vertical:



Horizontal:





Report No.: SHEM170800571903

Page: 58 of 87

Above 1GHz:

Test mode: 802.11b Channel: 2412

Mark	Frequency (MHz)	Reading (dBuV)	Factor (dB)	Emission (dBuV/m)	Limit (dBuV/m)	Over Limit (dB)	Detector	Polarization
1	4824	43.58	6.4	49.98	54	-4.02	peak	Horizontal
2	7236	39.55	10.76	50.31	54	-3.69	peak	Horizontal
3	9648	35.97	14.37	50.34	54	-3.66	peak	Horizontal
4	4824	39.8	6.4	46.2	54	-7.8	peak	Vertical
5	7236	40.2	10.76	50.96	54	-3.04	peak	Vertical
6	9648	31.74	14.37	46.11	54	-7.89	peak	Vertical

Test mode: 802.11b Channel: 2437

	ot 1110 ao. 0021			Ghainion 2407				
Mark	Frequency (MHz)	Reading (dBuV)	Factor (dB)	Emission (dBuV/m)	Limit (dBuV/m)	Over Limit (dB)	Detector	Polarization
1	4874	40.75	6.92	47.67	54	-6.33	peak	Horizontal
2	7311	37.2	11.08	48.28	54	-5.72	peak	Horizontal
3	9748	34.82	14.36	49.18	54	-4.82	peak	Horizontal
4	4874	43.23	6.92	50.15	54	-3.85	peak	Vertical
5	7311	36.18	11.08	47.26	54	-6.74	peak	Vertical
6	9748	33.17	14.36	47.53	54	-6.47	peak	Vertical

Test mode: 802.11b Channel: 2462

Mark	Frequency (MHz)	Reading (dBuV)	Factor (dB)	Emission (dBuV/m)	Limit (dBuV/m)	Over Limit (dB)	Detector	Polarization
1	4924	41.68	7.31	48.99	54	-5.01	peak	Horizontal
2	7386	35.92	11.41	47.33	54	-6.67	peak	Horizontal
3	9848	34.85	14.38	49.23	54	-4.77	peak	Horizontal
4	4924	39.09	7.31	46.4	54	-7.6	peak	Vertical
5	7386	39.9	11.41	51.31	54	-2.69	peak	Vertical
6	9848	34.84	14.38	49.22	54	-4.78	peak	Vertical



Report No.: SHEM170800571903

Page: 59 of 87

Test mode: 802.11q Channel: 2412

	······································							
Mark	Frequency (MHz)	Reading (dBuV)	Factor (dB)	Emission (dBuV/m)	Limit (dBuV/m)	Over Limit (dB)	Detector	Polarization
1	4824	43.08	6.4	49.48	54	-4.52	peak	Horizontal
2	7236	39	10.76	49.76	54	-4.24	peak	Horizontal
3	9648	32.37	14.37	46.74	54	-7.26	peak	Horizontal
4	4824	39.63	6.4	46.03	54	-7.97	peak	Vertical
5	7236	38.7	10.76	49.46	54	-4.54	peak	Vertical
6	9648	31.71	14.37	46.08	54	-7.92	peak	Vertical

Test mode: 802.11g Channel: 2437

Mark	Frequency (MHz)	Reading (dBuV)	Factor (dB)	Emission (dBuV/m)	Limit (dBuV/m)	Over Limit (dB)	Detector	Polarization
1	4874	43.38	6.92	50.3	54	-3.7	peak	Horizontal
2	7311	35.83	11.08	46.91	54	-7.09	peak	Horizontal
3	9748	33.1	14.36	47.46	54	-6.54	peak	Horizontal
4	4874	43.17	6.92	50.09	54	-3.91	peak	Vertical
5	7311	36.29	11.08	47.37	54	-6.63	peak	Vertical
6	9748	33.16	14.36	47.52	54	-6.48	peak	Vertical

Test mode: 802.11g Channel: 2462

Mark	Frequency (MHz)	Reading (dBuV)	Factor (dB)	Emission (dBuV/m)	Limit (dBuV/m)	Over Limit (dB)	Detector	Polarization
1	4924	38.77	7.31	46.08	54	-7.92	peak	Horizontal
2	7386	38.47	11.41	49.88	54	-4.12	peak	Horizontal
3	9848	36.2	14.38	50.58	54	-3.42	peak	Horizontal
4	4924	43.29	7.31	50.6	54	-3.4	peak	Vertical
5	7386	37.94	11.41	49.35	54	-4.65	peak	Vertical
6	9848	31.26	14.38	45.64	54	-8.36	peak	Vertical



Report No.: SHEM170800571903

Page: 60 of 87

Test mode: 802.11 n(HT20) Channel: 2412

	- 1000 model 002111 m(11120)								
Mark	Frequency (MHz)	Reading (dBuV)	Factor (dB)	Emission (dBuV/m)	Limit (dBuV/m)	Over Limit (dB)	Detector	Polarization	
1	4824	40.32	6.4	46.72	54	-7.28	peak	Horizontal	
2	7236	34	10.76	44.76	54	-9.24	peak	Horizontal	
3	9648	30.42	14.37	44.79	54	-9.21	peak	Horizontal	
4	4824	42.38	6.4	48.78	54	-5.22	peak	Vertical	
5	7236	40.27	10.76	51.03	54	-2.97	peak	Vertical	
6	9648	35.19	14.37	49.56	54	-4.44	peak	Vertical	

Test mode: 802.11 n(HT20) Channel: 2437

100111001111111111111111111111111111111								. • .
Mark	Frequency (MHz)	Reading (dBuV)	Factor (dB)	Emission (dBuV/m)	Limit (dBuV/m)	Over Limit (dB)	Detector	Polarization
1	4874	40.97	6.92	47.89	54	-6.11	peak	Horizontal
2	7311	36.6	11.08	47.68	54	-6.32	peak	Horizontal
3	9748	32.14	14.36	46.5	54	-7.5	peak	Horizontal
4	4874	43.08	6.92	50	54	-4	peak	Vertical
5	7311	35.01	11.08	46.09	54	-7.91	peak	Vertical
6	9748	33.83	14.36	48.19	54	-5.81	peak	Vertical

Test mode: 802.11 n(HT20) Channel: 2462

Mark	Frequency (MHz)	Reading (dBuV)	Factor (dB)	Emission (dBuV/m)	Limit (dBuV/m)	Over Limit (dB)	Detector	Polarization
1	4924	39.78	7.31	47.09	54	-6.91	peak	Horizontal
2	7386	36.25	11.41	47.66	54	-6.34	peak	Horizontal
3	9848	32.94	14.38	47.32	54	-6.68	peak	Horizontal
4	4924	43.15	7.31	50.46	54	-3.54	peak	Vertical
5	7386	38.64	11.41	50.05	54	-3.95	peak	Vertical
6	9848	31.62	14.38	46	54	-8	peak	Vertical



Report No.: SHEM170800571903

Page: 61 of 87

Test mode: 802.11 n(HT40) Channel: 2422

1000	Test mode: 602:11 m(11140)										
Mark	Frequency (MHz)	Reading (dBuV)	Factor (dB)	Emission (dBuV/m)	Limit (dBuV/m)	Over Limit (dB)	Detector	Polarization			
1	4844	41.95	6.6	48.55	54	-5.45	peak	Horizontal			
2	7266	35.87	10.89	46.76	54	-7.24	peak	Horizontal			
3	9688	33.02	14.35	47.37	54	-6.63	peak	Horizontal			
4	4844	41.43	6.6	48.03	54	-5.97	peak	Vertical			
5	7266	37.98	10.89	48.87	54	-5.13	peak	Vertical			
6	9688	33.78	14.35	48.13	54	-5.87	peak	Vertical			

Test mode: 802.11 n(HT40) Channel: 2437

Mark	Frequency (MHz)	Reading (dBuV)	Factor (dB)	Emission (dBuV/m)	Limit (dBuV/m)	Over Limit (dB)	Detector	Polarization				
1	4874	41.01	6.92	47.93	54	-6.07	peak	Horizontal				
2	7311	35.86	11.08	46.94	54	-7.06	peak	Horizontal				
3	9748	32.08	14.36	46.44	54	-7.56	peak	Horizontal				
4	4874	39.11	6.92	46.03	54	-7.97	peak	Vertical				
5	7311	38.71	11.08	49.79	54	-4.21	peak	Vertical				
6	9748	32.53	14.36	46.89	54	-7.11	peak	Vertical				

Test mode: 802.11 n(HT40) Channel: 2452

Mark	Frequency (MHz)	Reading (dBuV)	Factor (dB)	Emission (dBuV/m)	Limit (dBuV/m)	Over Limit (dB)	Detector	Polarization
1	4904	41.8	7.22	49.02	54	-4.98	peak	Horizontal
2	7356	37.15	11.28	48.43	54	-5.57	peak	Horizontal
3	9808	33.26	14.37	47.63	54	-6.37	peak	Horizontal
4	4904	43.19	7.22	50.41	54	-3.59	peak	Vertical
5	7356	36.36	11.28	47.64	54	-6.36	peak	Vertical
6	9808	31.82	14.37	46.19	54	-7.81	peak	Vertical

Remark: 1) Emission = Receiver Reading + Factor

- 2) Factor = Antenna Factor + Cable Loss + Pre-amplifier Factor.
- 3) If the Peak value below the AV Limit, the AV test doesn't perform for this submission.



Report No.: SHEM170800571903

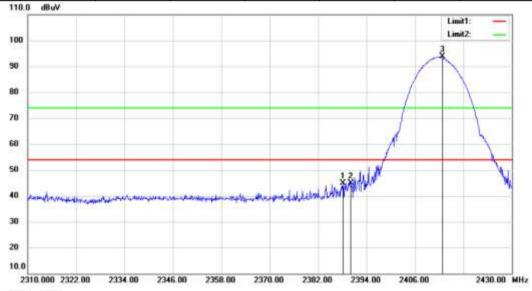
Page: 62 of 87

6.8.2 Radiated Band edge

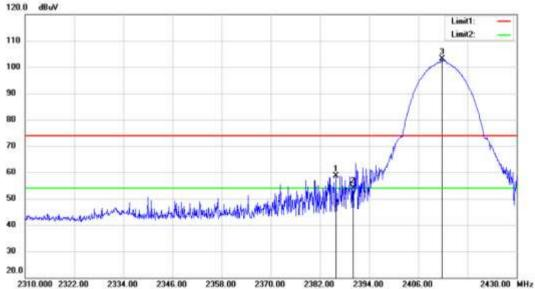
Test Mode: 802.11b Channel: 2412

MK.	Frequency (MHz)	Reading (dBuV/m)	Corrected factor(dB)	Result (dBuV/m)	Limit (dBuV/m)	Over Limit (dB)	Detector	Polarization
1	2388.12	48.74	-3.88	44.86	54	-9.14	Peak	Horizontal
2	2390	48.76	-3.89	44.87	54	-9.13	Peak	Horizontal
3	2412.72	97.93	-3.93	94	54	40	Peak	Horizontal
1	2385.84	62.61	-3.88	58.73	74	-15.27	Peak	Vertical
2	2390	58.04	-3.89	54.15	74	-19.85	Peak	Vertical
3	2411.88	107.08	-3.93	103.15	74	29.15	Peak	Vertical





Vertical- Peak



This document is issued by the Company subject to its General Conditions of Service printed overleaf, available on request or accessible at www.sgs.com/terms and conditions.htm and, for electronic format documents, subject to Terms and Conditions for Electronic Documents at www.sgs.com/terms e-document.htm. Attention is drawn to the limitation of liability, indemnification and jurisdiction issues defined therein. Any holder of this document is advised that information contained hereon reflects the Company's findings at the time of its intervention only and within the limits of Client's instructions, if any. The Company's sole responsibility is to its Client and this document does not exonerate parties to a transaction from exercising all their rights and obligations under the transaction



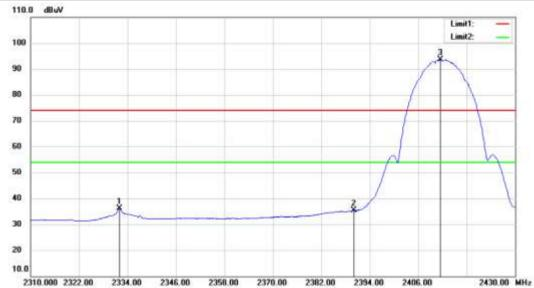
Report No.: SHEM170800571903

Page: 63 of 87

Test Mode: 802.11b Channel: 2412

MK.	Frequency (MHz)	Reading (dBuV/m)	Corrected factor(dB)	Result (dBuV/m)	Limit (dBuV/m)	Over Limit (dB)	Detector	Polarization
1	2331.96	39.79	-3.72	36.07	54	-17.93	Average	Vertical
2	2390	39.21	-3.89	35.32	54	-18.68	Average	Vertical
3	2411.52	97.64	-3.93	93.71	54	39.71	Average	Vertical

Vertical-AVG





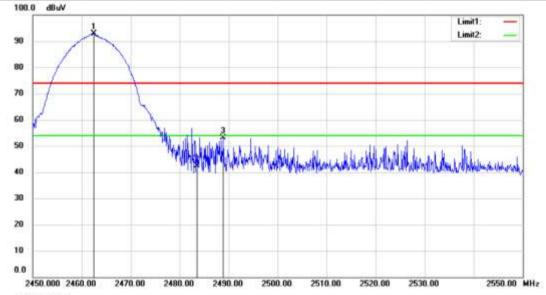
Report No.: SHEM170800571903

Page: 64 of 87

Test Mode: 802.11b Channel: 2462

	0									
MK.	Frequency (MHz)	Reading (dBuV/m)	Corrected factor(dB)	Result (dBuV/m)	Limit (dBuV/m)	Over Limit (dB)	Detector	Polarization		
1	2462.4	96.93	-3.99	92.94	74	18.94	Peak	Horizontal		
2	2483.5	46.41	-4.01	42.4	74	-31.6	Peak	Horizontal		
3	2488.9	57.11	-4.02	53.09	74	-20.91	Peak	Horizontal		
1	2462.9	87.69	-3.99	83.7	54	29.7	Average	Horizontal		
2	2483.5	33.02	-4.01	29.01	54	-24.99	Average	Horizontal		
3	2544.3	34.36	-3.53	30.83	54	-23.17	Average	Horizontal		





Average





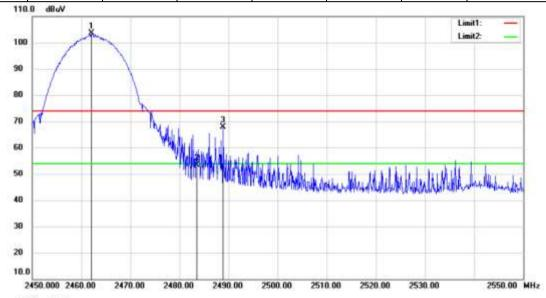
Report No.: SHEM170800571903

Page: 65 of 87

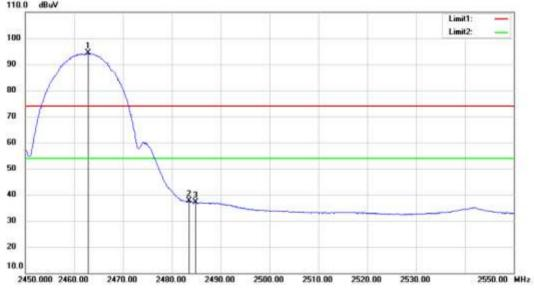
Test Mode: 802.11b Channel: 2462

	Tool Mode. 6021115										
MK.	Frequency (MHz)	Reading (dBuV/m)	Corrected factor(dB)	Result (dBuV/m)	Limit (dBuV/m)	Over Limit (dB)	Detector	Polarization			
1	2462	107.54	-3.99	103.55	74	29.55	Peak	Vertical			
2	2483.5	57.43	-4.01	53.42	74	-20.58	Peak	Vertical			
3	2488.9	72	-4.02	67.98	74	-6.02	Peak	Vertical			
1	2462.8	98.35	-3.99	94.36	54	40.36	Average	Vertical			
2	2483.5	41.53	-4.01	37.52	54	-16.48	Average	Vertical			
3	2484.9	41.23	-4.01	37.22	54	-16.78	Average	Vertical			





Average





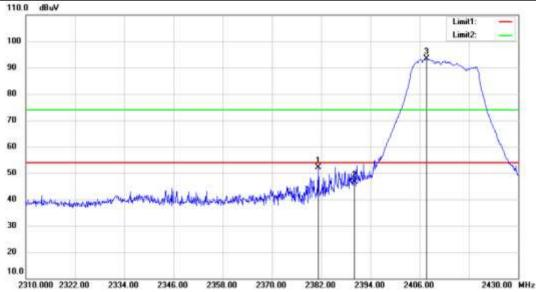
Report No.: SHEM170800571903

Page: 66 of 87

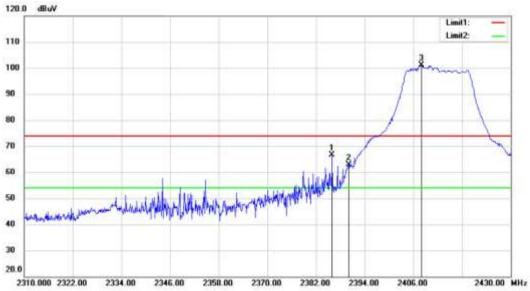
Test Mode: 802.11g Channel: 2412

MK.	Frequency (MHz)	Reading (dBuV/m)	Corrected factor(dB)	Result (dBuV/m)	Limit (dBuV/m)	Over Limit (dB)	Detector	Polarization			
1	2381.28	55.99	-3.86	52.13	54	-1.87	Peak	Horizontal			
2	2390	50.52	-3.89	46.63	54	-7.37	Peak	Horizontal			
3	2407.68	97.43	-3.93	93.5	54	39.5	Peak	Horizontal			
1	2385.96	70.47	-3.88	66.59	74	-7.41	Peak	Vertical			
2	2390	66.85	-3.89	62.96	74	-11.04	Peak	Vertical			
3	2407.92	105.04	-3.93	101.11	74	27.11	Peak	Vertical			





Vertical Peak:



This document is issued by the Company subject to its General Conditions of Service printed overleaf, available on request or accessible at www.sgs.com/terms_and_conditions.htm and, for electronic format documents, subject to Terms and Conditions for Electronic Documents at www.sgs.com/terms_e-document.htm. Attention is drawn to the limitation of liability, indemnification and jurisdiction issues defined therein. Any holder of this document is advised that information contained hereon reflects the Company's findings at the time of its intervention only and within the limits of Client's instructions, if any. The Company's sole responsibility is to its Client and this document does not exonerate parties to a transaction from exercising all their rights and obligations under the transaction



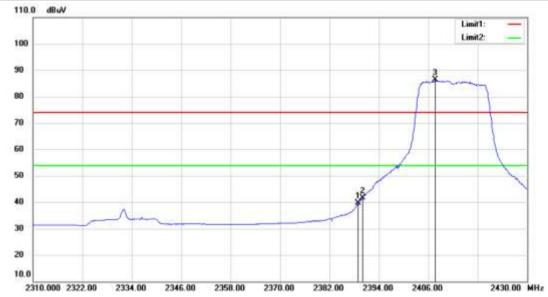
Report No.: SHEM170800571903

Page: 67 of 87

Test Mode: 802.11g Channel: 2412

MK.	Frequency (MHz)	Reading (dBuV/m)	Corrected factor(dB)	Result (dBuV/m)	Limit (dBuV/m)	Over Limit (dB)	Detector	Polarization
1	2388.96	43.4	-3.89	39.51	54	-14.49	Average	Vertical
2	2390	45.54	-3.89	41.65	54	-12.35	Average	Vertical
3	2407.68	90.2	-3.93	86.27	54	32.27	Average	Vertical

Vertical Average:





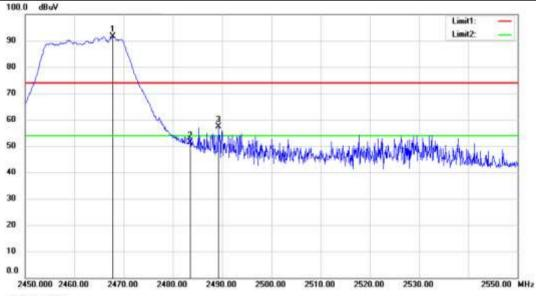
Report No.: SHEM170800571903

Page: 68 of 87

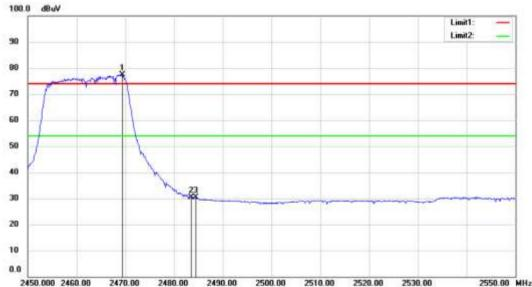
Test Mode: 802.11g Channel: 2462

MK.	Frequency (MHz)	Reading (dBuV/m)	Corrected factor(dB)	Result (dBuV/m)	Limit (dBuV/m)	Over Limit (dB)	Detector	Polarization
1	2467.8	95.57	-4	91.57	74	17.57	Peak	Horizontal
2	2483.5	55.39	-4.01	51.38	74	-22.62	Peak	Horizontal
3	2489.3	61.31	-4.01	57.3	74	-16.7	Peak	Horizontal
1	2469.4	81.36	-4	77.36	54	23.36	Average	Horizontal
2	2483.5	34.49	-4.01	30.48	54	-23.52	Average	Horizontal
3	2484.4	34.28	-4.02	30.26	54	-23.74	Average	Horizontal





Average





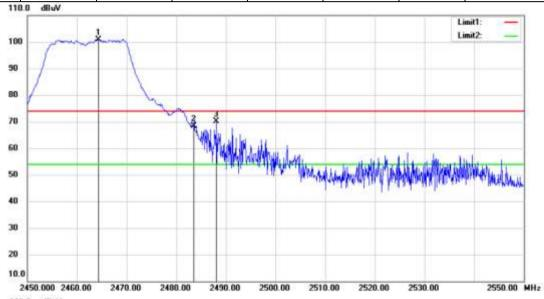
Report No.: SHEM170800571903

Page: 69 of 87

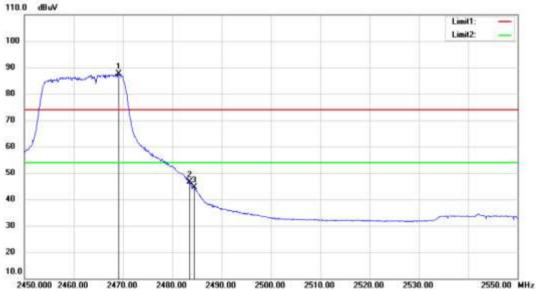
Test Mode: 802.11g Channel: 2462

MK.	Frequency (MHz)	Reading (dBuV/m)	Corrected factor(dB)	Result (dBuV/m)	Limit (dBuV/m)	Over Limit (dB)	Detector	Polarization
1	2464.3	104.99	-3.99	101	74	27	Peak	Vertical
2	2483.5	72.38	-4.01	68.37	74	-5.63	Peak	Vertical
3	2488.1	74.12	-4.01	70.11	74	-3.89	Peak	Vertical
1	2469.1	91.58	-3.99	87.59	54	33.59	Average	Vertical
2	2483.5	50.55	-4.01	46.54	54	-7.46	Average	Vertical
3	2484.5	48.54	-4.02	44.52	54	-9.48	Average	Vertical





Average





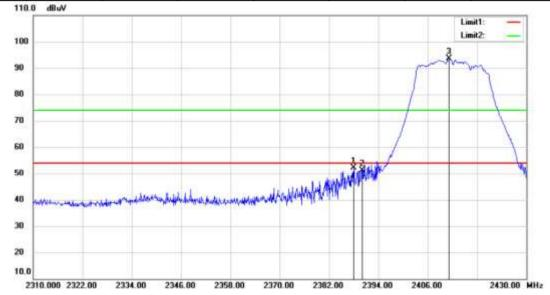
Report No.: SHEM170800571903

Page: 70 of 87

Test Mode: 802.11 n(HT20) Channel: 2412

MK.	Frequency (MHz)	Reading (dBuV/m)	Corrected factor(dB)	Result (dBuV/m)	Limit (dBuV/m)	Over Limit (dB)	Detector	Polarization
1	2388	56.11	-3.88	52.23	54	-1.77	Peak	Horizontal
2	2390	55.1	-3.89	51.21	54	-2.79	Peak	Horizontal
3	2411.16	97.57	-3.93	93.64	54	39.64	Peak	Horizontal

Peak





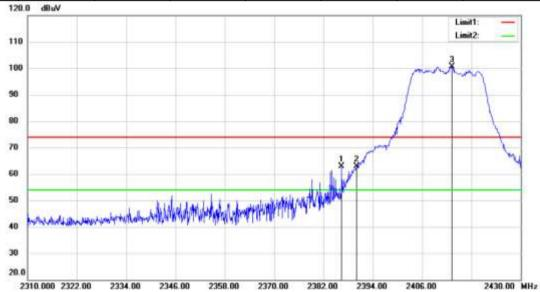
Report No.: SHEM170800571903

Page: 71 of 87

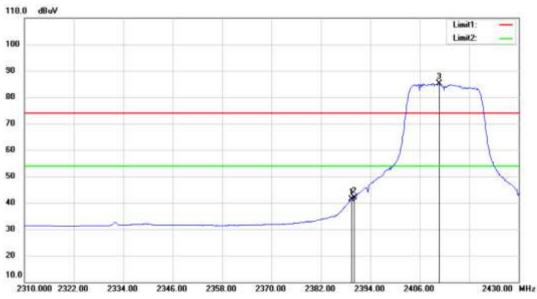
Test Mode: 802.11 n(HT20) Channel: 2412

Tool model coult in (in tar)							· · -	
MK.	Frequency (MHz)	Reading (dBuV/m)	Corrected factor(dB)	Result (dBuV/m)	Limit (dBuV/m)	Over Limit (dB)	Detector	Polarization
1	2386.44	66.71	-3.88	62.83	74	-11.17	Peak	Vertical
2	2390	66.83	-3.89	62.94	74	-11.06	Peak	Vertical
3	2413.32	104.46	-3.93	100.53	74	26.53	Peak	Vertical
1	2389.44	45.15	-3.88	41.27	54	-12.73	Average	Vertical
2	2390	45.83	-3.89	41.94	54	-12.06	Average	Vertical
3	2410.68	89.04	-3.93	85.11	54	31.11	Average	Vertical





Average





100.0

dBuV

SGS-CSTC Standards Technical Services Co., Ltd. Shenzhen Branch

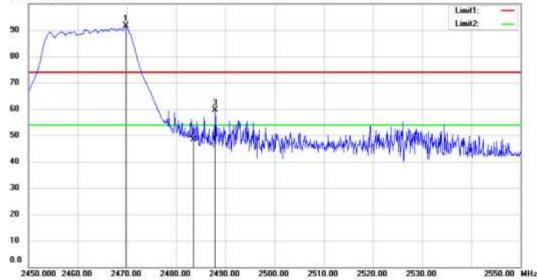
Report No.: SHEM170800571903

Page: 72 of 87

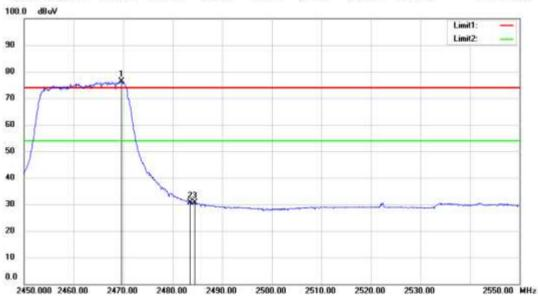
Test Mode: 802.11 n(HT20) Channel: 2462

MK.	Frequency (MHz)	Reading (dBuV/m)	Corrected factor(dB)	Result (dBuV/m)	Limit (dBuV/m)	Over Limit (dB)	Detector	Polarization
1	2469.8	95.53	-4	91.53	74	17.53	Peak	Horizontal
2	2483.5	52.49	-4.01	48.48	74	-25.52	Peak	Horizontal
3	2487.9	63.73	-4.01	59.72	74	-14.28	Peak	Horizontal
1	2469.6	80.37	-4	76.37	54	22.37	Average	Horizontal
2	2483.5	34.55	-4.01	30.54	54	-23.46	Average	Horizontal
3	2484.5	34.68	-4.02	30.66	54	-23.34	Average	Horizontal





Average





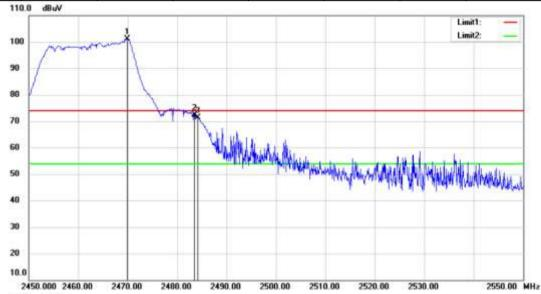
Report No.: SHEM170800571903

Page: 73 of 87

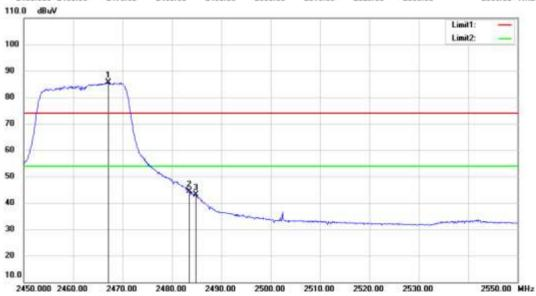
Test Mode: 802.11 n(HT20) Channel: 2462

	7-00 mode: 002111 m(11120)							
MK.	Frequency (MHz)	Reading (dBuV/m)	Corrected factor(dB)	Result (dBuV/m)	Limit (dBuV/m)	Over Limit (dB)	Detector	Polarization
1	2469.9	105.13	-4	101.13	74	27.13	Peak	Vertical
2	2483.5	76.48	-4.01	72.47	74	-1.53	Peak	Vertical
3	2484.2	75.41	-4.02	71.39	74	-2.61	Peak	Vertical
1	2467.1	89.7	-4	85.7	54	31.7	Average	Vertical
2	2483.5	48.38	-4.01	44.37	54	-9.63	Average	Vertical
3	2484.9	47.12	-4.01	43.11	54	-10.89	Average	Vertical





Average



This document is issued by the Company subject to its General Conditions of Service printed overleaf, available on request or accessible at www.sgs.com/terms_and_conditions.htm and, for electronic format documents, subject to Terms and Conditions for Electronic Documents at www.sgs.com/terms_e-document.htm. Attention is drawn to the limitation of liability, indemnification and jurisdiction issues defined therein. Any holder of this document is advised that information contained hereon reflects the Company's findings at the time of its intervention only and within the limits of Client's instructions, if any. The Company's sole responsibility is to its Client and this document does not exonerate parties to a transaction from exercising all their rights and obligations under the transaction



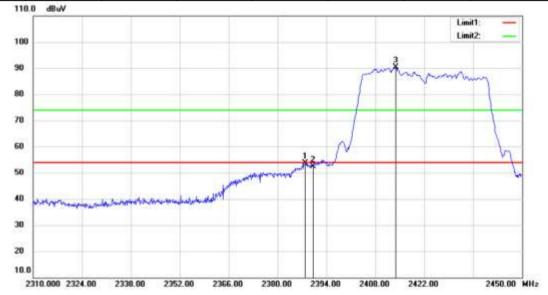
Report No.: SHEM170800571903

Page: 74 of 87

Test Mode: 802.11 n(HT40) Channel: 2422

MK.	Frequency (MHz)	Reading (dBuV/m)	Corrected factor(dB)	Result (dBuV/m)	Limit (dBuV/m)	Over Limit (dB)	Detector	Polarization
1	2387.98	57.45	-3.88	53.57	54	-0.43	Peak	Horizontal
2	2390	56.31	-3.89	52.42	54	-1.58	Peak	Horizontal
3	2413.88	94.22	-3.93	90.29	54	36.29	Peak	Horizontal

Peak



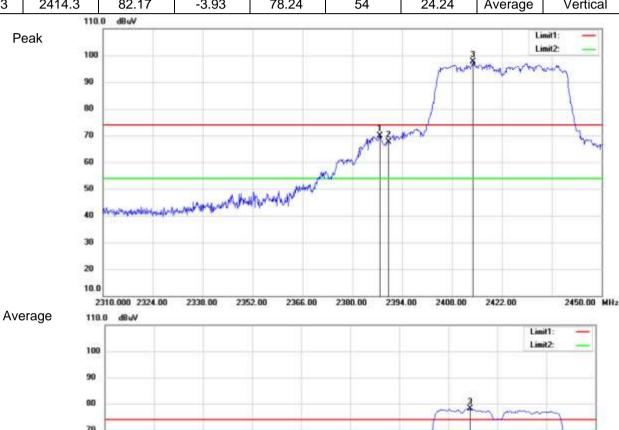


Report No.: SHEM170800571903

Page: 75 of 87

Test Mode: 802.11 n(HT40) Channel: 2422

	1001 110401 002111 11(111 10)							
MK.	Frequency (MHz)	Reading (dBuV/m)	Corrected factor(dB)	Result (dBuV/m)	Limit (dBuV/m)	Over Limit (dB)	Detector	Polarization
1	2387.7	73.64	-3.88	69.76	74	-4.24	Peak	Vertical
2	2390	71.56	-3.89	67.67	74	-6.33	Peak	Vertical
3	2413.88	101.52	-3.93	97.59	74	23.59	Peak	Vertical
1	2389.66	50.6	-3.88	46.72	54	-7.28	Average	Vertical
2	2390	50.34	-3.89	46.45	54	-7.55	Average	Vertical
3	2414.3	82.17	-3.93	78.24	54	24.24	Average	Vertical





This document is issued by the Company subject to its General Conditions of Service printed overleaf, available on request or accessible at www.sgs.com/terms and conditions.htm and, for electronic format documents, subject to Terms and Conditions for Electronic Documents at www.sgs.com/terms e-document.htm. Attention is drawn to the limitation of liability, indemnification and jurisdiction issues defined therein. Any holder of this document is advised that information contained hereon reflects the Company's findings at the time of its intervention only and within the limits of Client's instructions, if any. The Company's sole responsibility is to its Client and this document does not exonerate parties to a transaction from exercising all their rights and obligations under the transaction



Report No.: SHEM170800571903

Page: 76 of 87

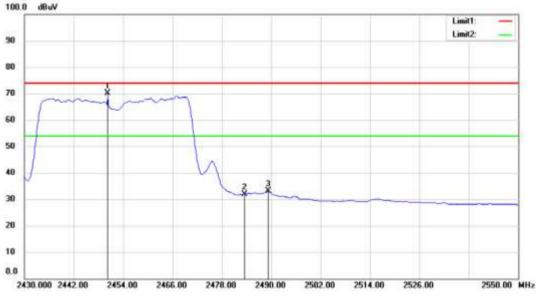
Test Mode: 802.11 n(HT40) Channel: 2452

MK.	Frequency (MHz)	Reading (dBuV/m)	Corrected factor(dB)	Result (dBuV/m)	Limit (dBuV/m)	Over Limit (dB)	Detector	Polarization
1	2467.68	93.1	-4	89.1	74	15.1	Peak	Horizontal
2	2483.5	52.72	-4.01	48.71	74	-25.29	Peak	Horizontal
3	2495.76	58.51	-4.03	54.48	74	-19.52	Peak	Horizontal
1	2450.28	74.04	-3.98	70.06	54	16.06	Average	Horizontal
2	2483.5	36.01	-4.01	32	54	-22	Average	Horizontal
3	2489.28	37.23	-4.02	33.21	54	-20.79	Average	Horizontal





Average



This document is issued by the Company subject to its General Conditions of Service printed overleaf, available on request or accessible at www.sgs.com/terms_and_conditions.htm and, for electronic format documents, subject to Terms and Conditions for Electronic Documents at www.sgs.com/terms_e-document.htm. Attention is drawn to the limitation of liability, indemnification and jurisdiction issues defined therein. Any holder of this document is advised that information contained hereon reflects the Company's findings at the time of its intervention only and within the limits of Client's instructions, if any. The Company's sole responsibility is to its Client and this document does not exonerate parties to a transaction from exercising all their rights and obligations under the transaction



Report No.: SHEM170800571903

Page: 77 of 87

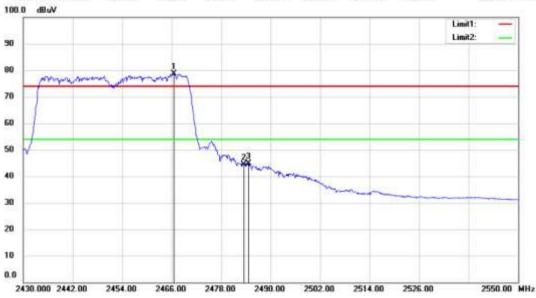
Test Mode: 802.11 n(HT40) Channel: 2452

	100t mode: 002111 n(11140)							
MK.	Frequency (MHz)	Reading (dBuV/m)	Corrected factor(dB)	Result (dBuV/m)	Limit (dBuV/m)	Over Limit (dB)	Detector	Polarization
1	2451.84	103.54	-3.97	99.57	74	25.57	Peak	Vertical
2	2483.5	73.07	-4.01	69.06	74	-4.94	Peak	Vertical
3	2486.16	75.21	-4.02	71.19	74	-2.81	Peak	Vertical
1	2466.6	82.59	-3.99	78.6	54	24.6	Average	Vertical
2	2483.5	48.44	-4.01	44.43	54	-9.57	Average	Vertical
3	2484.6	48.87	-4.01	44.86	54	-9.14	Average	Vertical





Average



This document is issued by the Company subject to its General Conditions of Service printed overleaf, available on request or accessible at www.sgs.com/terms and conditions.htm and, for electronic format documents, subject to Terms and Conditions for Electronic Documents at <a href="https://www.sgs.com/terms e-document.htm. Attention is drawn to the limitation of liability, indemnification and jurisdiction issues defined therein. Any holder of this document is advised that information contained hereon reflects the Company's findings at the time of its intervention only and within the limits of Client's instructions, if any. The Company's sole responsibility is to its Client and this document does not exonerate parties to a transaction from exercising all their rights and obligations under the transaction



Report No.: SHEM170800571903

Page: 78 of 87

Remark: 1). Test Level = Receiver Reading + Antenna Factor + Cable Loss- Preamplifier Factor

2). If the Peak value below the AV Limit, the AV test doesn't perform for this submission.

All frequencies within the "Restricted bands" have been evaluated to compliance. Except as shown in paragraph of this section, only spurious emissions are permitted in any of the frequency bands listed below:

a. FCC Part 15, Subpart C Section 15.205 Restricted bands of operation.

MHz	MHz	MHz	GHz
0.090 - 0.110	16.42 - 16.423	399.9 - 410	4.5 - 5.15
¹ 0.495 - 0.505	16.69475 - 16.69525	608 - 614	5.35 - 5.46
2.1735 - 2.1905	16.80425 - 16.80475	960 - 1240	7.25 - 7.75
4.125 - 4.128	25.5 - 25.67	1300 - 1427	8.025 - 8.5
4.17725 - 4.17775	37.5 - 38.25	1435 - 1626.5	9.0 - 9.2
4.20725 - 4.20775	73 - 74.6	1645.5 - 1646.5	9.3 - 9.5
6.215 - 6.218	74.8 - 75.2	1660 - 1710	10.5 - 12.7
6.26775 - 6.26825	108 - 121.94	1718.8 - 1722.2	13.25 - 13.4
6.31175 - 6.31225	123 - 138	2200 - 2300	14.47 - 14.5
8.291 - 8.294	149.9 - 150.05	2310 - 2390	15.35 - 16.2
8.362 - 8.366	156.52475 - 156.52525	2483.5 - 2500	17.7 - 21.4
8.37625 - 8.38675	156.7 - 156.9	2655 - 2900	22.01 - 23.12
8.41425 - 8.41475	162.0125 - 167.17	3260 - 3267	23.6 - 24.0
12.29 - 12.293	167.72 - 173.2	3332 - 3339	31.2 - 31.8
12.51975 - 12.52025	240 - 285	3345.8 - 3358	36.43 - 36.5
12.57675 - 12.57725	322 - 335.4	3600 - 4400	
13.36 - 13.41			



Report No.: SHEM170800571903

Page: 79 of 87

b. RSS-Gen section 7.2.2 Restricted bands of operation

MHz	MHz	GHz
0.090-0.110	240-285	9.0-9.2
2.1735-2.1905	322-335.4	9.3-9.5
3.020-3.026	399.9-410	10.6-12.7
4.125-4.128	608-614	13.25-13.4
4.17725-4.17775	960-1427	14.47-14.5
4.20725-4.20775	1435-1626.5	15.35-16.2
5.677-5.683	1645.5-1646.5	17.7-21.4
6.215-6.218	1660-1710	22.01-23.12
6.26775-6.26825	1718.8-1722.2	23.6-24.0
6.31175-6.31225	2200-2300	31.2-31.8
8.291-8.294	2310-2390	36.43-36.5
8.362-8.366	2655-2900	Above 38.6
8.37625-8.38675	3260-3267	
8.41425-8.41475	3332-3339	
12.29-12.293	3345.8-3358	
12.51975-12.52025	3500-4400	
12.57675-12.57725	4500-5150	
13.36-13.41	5350-5460	
16.42-16.423	7250-7750	
16.69475-16.69525	8025-8500	
16.80425-16.80475		
25.5-25.67		
37.5-38.25		
73-74.6		
74.8-75.2		
108-138		
156.52475-156.52525		
156.7-156.9		



Report No.: SHEM170800571903

Page: 80 of 87

6.9 99% Occupied Bandwidth

Test Configuration:	EUT	connected cable	Spectrum
	(Antenna Port		Analyzer

Test Procedure:

- Remove the antenna from the EUT and then connect a low RF cable from the antenna port to the spectrum;
- 2. Set the spectrum analyzer: Span = approximately 2 to 3 times the 20dB bandwidth, centred on the hopping channel;
- 3. Set the spectrum analyzer: RBW >= 1% of the 20dB bandwidth. VBW >= RBW. Sweep = auto; Detector Function = Peak. Trace = Max Hold.
- 4. Mark the peak frequency and -20dB points.

Test Date:

Test Date:							
Test Mode	Test Channel	OBW[MHz]	Limit[MHz]	Verdict			
11B	2412	14.808		PASS			
11B	2437	14.878		PASS			
11B	2462	14.907		PASS			
11G	2412	16.453		PASS			
11G	2437	16.393		PASS			
11G	2462	16.460		PASS			
11N20SISO	2412	17.729		PASS			
11N20SISO	2437	17.640		PASS			
11N20SISO	2462	17.668		PASS			
11N40SISO	2422	36.071		PASS			
11N40SISO	2437	35.951		PASS			
11N40SISO	2452	36.059		PASS			



Report No.: SHEM170800571903

Page: 81 of 87

Test plot as follows:





802.11 b Channel: 2437

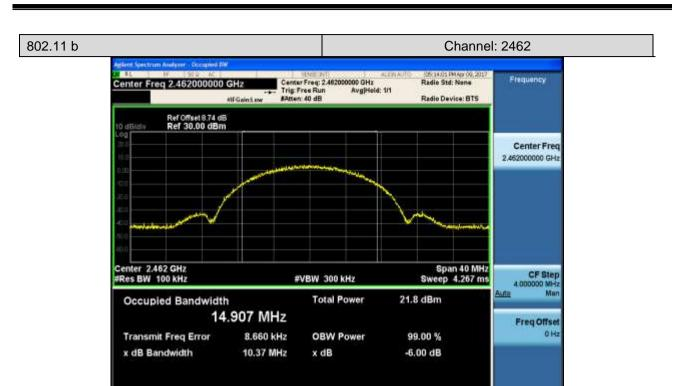


This document is issued by the Company subject to its General Conditions of Service printed overleaf, available on request or accessible at www.sgs.com/terms and conditions.htm and, for electronic format documents, subject to Terms and Conditions for Electronic Documents at www.sgs.com/terms e-document.htm. Attention is drawn to the limitation of liability, indemnification and jurisdiction issues defined therein. Any holder of this document is advised that information contained hereon reflects the Company's findings at the time of its intervention only and within the limits of Client's instructions, if any. The Company's sole responsibility is to its Client and this document does not exonerate parties to a transaction from exercising all their rights and obligations under the transaction



Report No.: SHEM170800571903

Page: 82 of 87



802.11 g Channel: 2412



This document is issued by the Company subject to its General Conditions of Service printed overleaf, available on request or accessible at www.sgs.com/terms and conditions.htm and, for electronic format documents, subject to Terms and Conditions for Electronic Documents at www.sgs.com/terms e-document.htm. Attention is drawn to the limitation of liability, indemnification and jurisdiction issues defined therein. Any holder of this document is advised that information contained hereon reflects the Company's findings at the time of its intervention only and within the limits of Client's instructions, if any. The Company's sole responsibility is to its Client and this document does not exonerate parties to a transaction from exercising all their rights and obligations under the transaction



Report No.: SHEM170800571903

Page: 83 of 87





802.11 g Channel: 2462



This document is issued by the Company subject to its General Conditions of Service printed overleaf, available on request or accessible at www.sgs.com/terms and conditions.htm and, for electronic format documents, subject to Terms and Conditions for Electronic Documents at www.sgs.com/terms e-document.htm. Attention is drawn to the limitation of liability, indemnification and jurisdiction issues defined therein. Any holder of this document is advised that information contained hereon reflects the Company's findings at the time of its intervention only and within the limits of Client's instructions, if any. The Company's sole responsibility is to its Client and this document does not exonerate parties to a transaction from exercising all their rights and obligations under the transaction



Report No.: SHEM170800571903

Page: 84 of 87





802.11 n (HT20) Channel: 2437



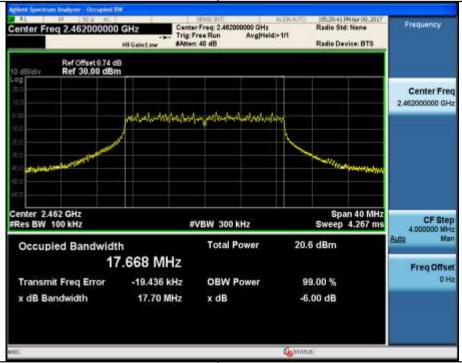
This document is issued by the Company subject to its General Conditions of Service printed overleaf, available on request or accessible at www.sgs.com/terms and conditions.htm and, for electronic format documents, subject to Terms and Conditions for Electronic Documents at <a href="https://www.sgs.com/terms e-document.htm. Attention is drawn to the limitation of liability, indemnification and jurisdiction issues defined therein. Any holder of this document is advised that information contained hereon reflects the Company's findings at the time of its intervention only and within the limits of Client's instructions, if any. The Company's sole responsibility is to its Client and this document does not exonerate parties to a transaction from exercising all their rights and obligations under the transaction



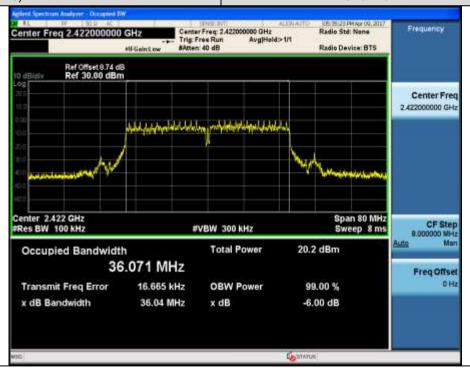
Report No.: SHEM170800571903

Page: 85 of 87





802.11 n (HT40) Channel: 2422



This document is issued by the Company subject to its General Conditions of Service printed overleaf, available on request or accessible at www.sgs.com/terms and conditions.htm and, for electronic format documents, subject to Terms and Conditions for Electronic Documents at www.sgs.com/terms e-document.htm. Attention is drawn to the limitation of liability, indemnification and jurisdiction issues defined therein. Any holder of this document is advised that information contained hereon reflects the Company's findings at the time of its intervention only and within the limits of Client's instructions, if any. The Company's sole responsibility is to its Client and this document does not exonerate parties to a transaction from exercising all their rights and obligations under the transaction



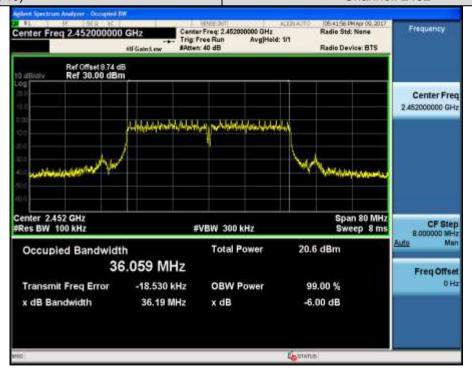
Report No.: SHEM170800571903

Page: 86 of 87





802.11 n (HT40) Channel: 2452



This document is issued by the Company subject to its General Conditions of Service printed overleaf, available on request or accessible at www.sgs.com/terms and conditions.htm and, for electronic format documents, subject to Terms and Conditions for Electronic Documents at www.sgs.com/terms e-document.htm. Attention is drawn to the limitation of liability, indemnification and jurisdiction issues defined therein. Any holder of this document is advised that information contained hereon reflects the Company's findings at the time of its intervention only and within the limits of Client's instructions, if any. The Company's sole responsibility is to its Client and this document does not exonerate parties to a transaction from exercising all their rights and obligations under the transaction



Report No.: SHEM170800571903

Page: 87 of 87

7 Test Setup Photographs

Refer to the < Test Setup photos-FCC>.

8 EUT Constructional Details

Refer to the < External Photos > & < Internal Photos >.

-- End of the Report--