Appendix A. Test Photos


Page No. : A1 of A9
FCC ID : VHFBLUEANTQ2

1 Photographs of Conducted Emissions Test Configuration

Adapter Mode



FRONT VIEW



REAR VIEW

Page No. : A2 of A9
FCC ID : VHFBLUEANTQ2




SIDE VIEW

Page No. : A3 of A9 FCC ID : VHFBLUEANTQ2

USB Cable Mode



FRONT VIEW



REAR VIEW

Page No. FCC ID : A4 of A9

: VHFBLUEANTQ2




SIDE VIEW


Page No. : A5 of A9
FCC ID : VHFBLUEANTQ2

2 Photographs of Radiated Emissions Test Configuration

For radiated emissions 9kHz~30MHz



FRONT VIEW




REAR VIEW


Page No. : A6 of A9
FCC ID : VHFBLUEANTQ2

For radiated emissions 30MHz~1GHz

Adapter Mode



FRONT VIEW




REAR VIEW

Page No. : A7 of A9
FCC ID : VHFBLUEANTQ2

USB Cable Mode




FRONT VIEW




REAR VIEW

Page No. : A8 of A9
FCC ID : VHFBLUEANTQ2

For radiated emissions above 1GHz



FRONT VIEW



REAR VIEW

Page No. : A9 of A9
FCC ID : VHFBLUEANTQ2