
Conducted Emission Test at Main port Test




This cable routing was attempted to maximize the conducted emission.

Radiated Emission Test (Overview)

X Axis




Z Axis




This cable routing was attempted to maximize the radiated emission.


Radiated Emission Test (Close-up)



Y Axis







Frequency stability

Temp. & Humi. Chamber



