

Figure 257 Spurious Emissions (9kHz - 3GHz) - 16QAM $\,$ (2573.0/2593.0/2613 MHz) (20MHz Channel BW)

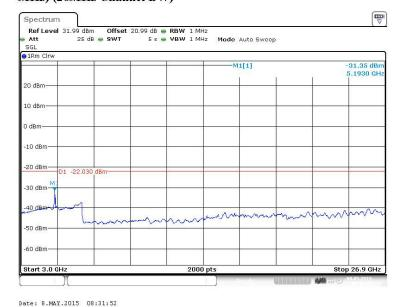
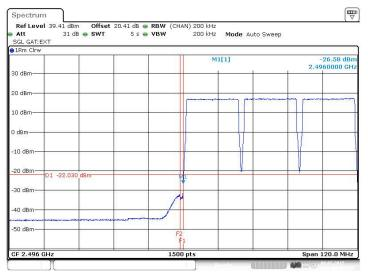


Figure 258 Spurious Emissions (3GHz – 26.900GHz) – 16QAM (2573.0/2593.0/2613 MHz) (20MHz Channel BW)

FCC Part 27 02.Jun

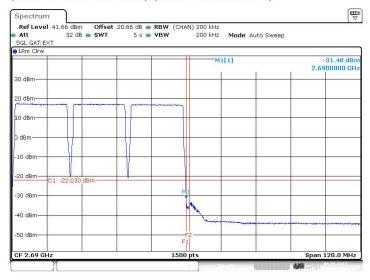
Page 179 of 237





Date: 8.MAY.2015 07:04:18

Figure 259 Spurious Emissions (Lower Band Edge) – 64QAM (2506/2526.0/2546.0 MHz) (20MHz Channel BW)



Date: 8.MAY.2015 09:55:00

Figure 300 Spurious Emissions (Upper Band Edge) – 64QAM (2640.0/2660.0/2680.0 MHz) (20MHz Channel BW)

FCC Part 27 02. Jun
Page 180 of 237



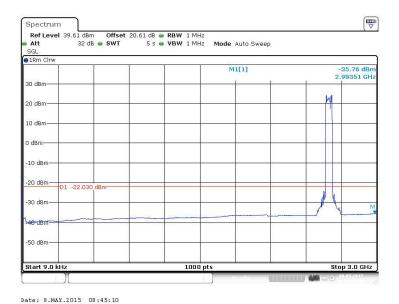


Figure 301 Spurious Emissions (9kHz - 3GHz) - 64QAM (2573.0/2593.0/2613 MHz) (20MHz Channel BW)

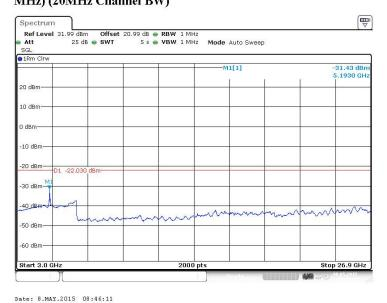


Figure 302 Spurious Emissions (3GHz – 26.900GHz) – 64QAM (2573.0/2593.0/2613 MHz) (20MHz Channel BW)

FCC Part 27 02.Jun

Page 181 of 237



Config B ANT2:

Date: 11.MAY.2015 08:09:02

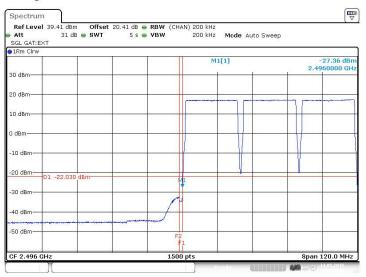


Figure 303 Spurious Emissions (Lower Band Edge) – QPSK

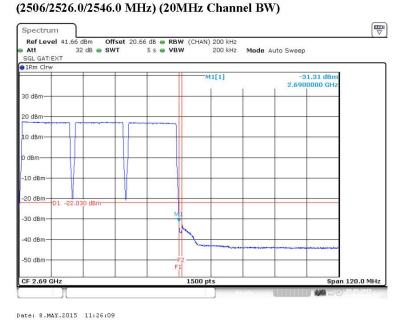
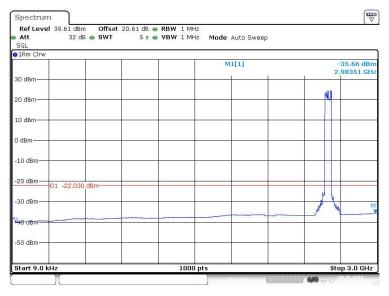


Figure 304 Spurious Emissions (Upper Band Edge) – QPSK (2640.0/2660.0/2680.0 MHz) (20MHz Channel BW)

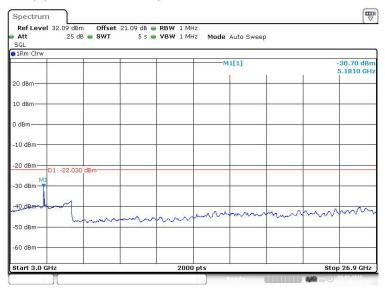
FCC Part 27 02.Jun
Page 182 of 237





Date: 8.MAY.2015 14:26:40

Figure 305 Spurious Emissions (9kHz $-\,3\,\mathrm{GHz})$ - QPSK (2573.0/2593.0/2613 MHz) (20MHz Channel BW)



Date: 8.MAY.2015 14:27:31

Figure 306 Spurious Emissions (3GHz -26.900GHz) - QPSK (2573.0/2593.0/2613 MHz) (20MHz Channel BW)

FCC Part 27 02.Jun
Page 183 of 237



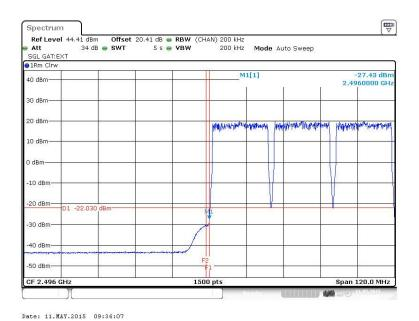


Figure 307 Spurious Emissions (Lower Band Edge) – 16QAM (2506/2526.0/2546.0 MHz) (20MHz Channel BW)

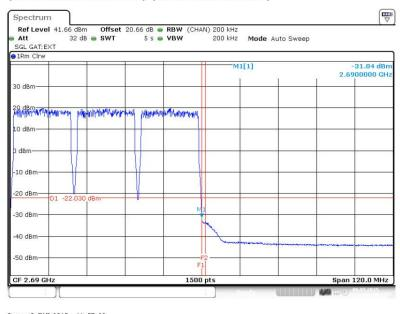


Figure 308 Spurious Emissions (Upper Band Edge) – 16QAM (2640.0/2660.0/2680.0 MHz) (20MHz Channel BW)

FCC Part 27 02.Jun



 FCC ID:
 Test Report No:

 VBNFZHJ-01
 D532085264

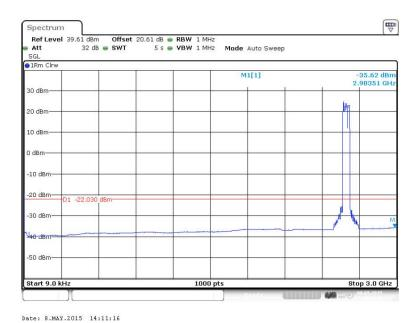


Figure 309 Spurious Emissions (9kHz $-\,3\,\mathrm{GHz})$ - $16\mathrm{QAM}\,$ (2573.0/2593.0/2613 MHz) (20MHz Channel BW)

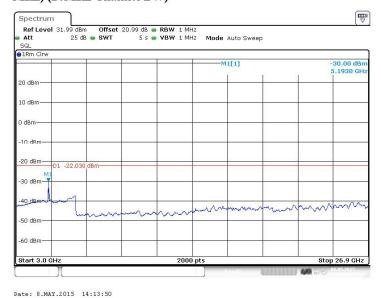
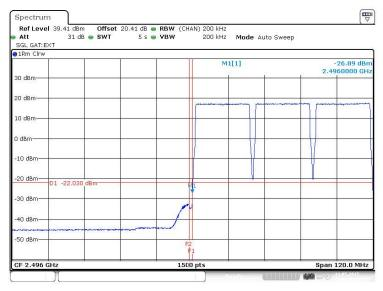


Figure 310 Spurious Emissions (3GHz – 26.900GHz) – 16QAM (2573.0/2593.0/2613 MHz) (20MHz Channel BW)

FCC Part 27 02.Jun

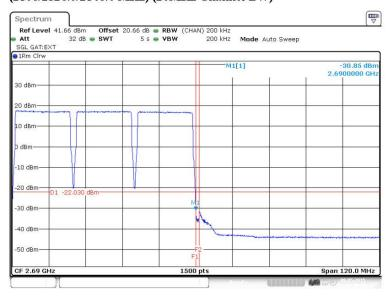
Page 185 of 237





Date: 11.MAY.2015 10:49:4

Figure 311 Spurious Emissions (Lower Band Edge) – 64QAM (2506/2526.0/2546.0 MHz) (20MHz Channel BW)

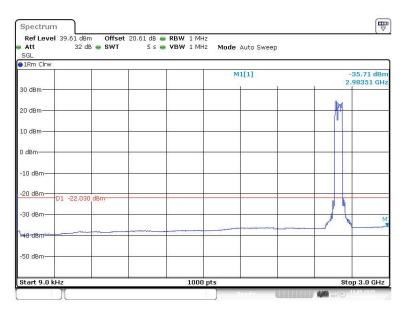


Date: 8.MAY.2015 12:10:50

Figure 312 Spurious Emissions (Upper Band Edge) – 64QAM (2640.0/2660.0/2680.0 MHz) (20MHz Channel BW)

FCC Part 27 02. Jun





Date: 11.MAY.2015 13:58:05

Figure 313 Spurious Emissions (9kHz - 3GHz) - 64QAM (2573.0/2593.0/2613 MHz) (20MHz Channel BW)

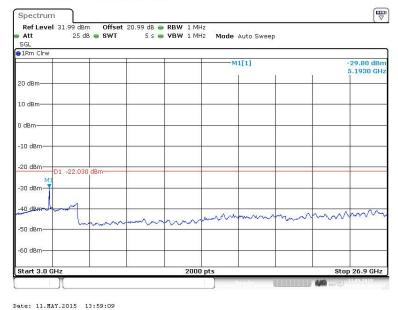


Figure 314 Spurious Emissions (3GHz – 26.900GHz) – 64QAM (2573.0/2593.0/2613 MHz) (20MHz Channel BW)

FCC Part 27 02.Jun

Page 187 of 237



Config B ANT3:



Date: 11.MAY.2015 11:24:48

Figure 69 Spurious Emissions (Lower Band Edge) – QPSK (2506/2526.0/2546.0 MHz) (20MHz Channel BW)

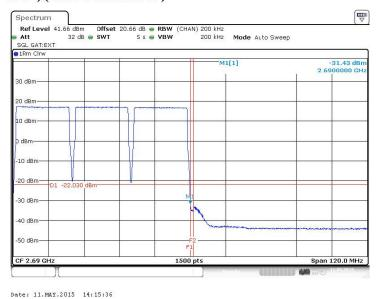
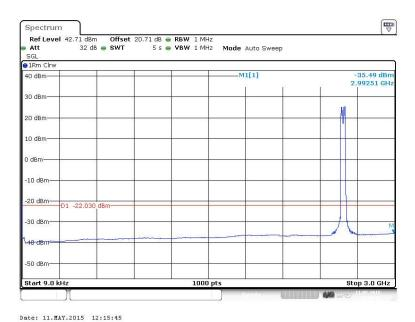


Figure 317 Spurious Emissions (Upper Band Edge) – QPSK (2640.0/2660.0/2680.0 MHz) (20MHz Channel BW)

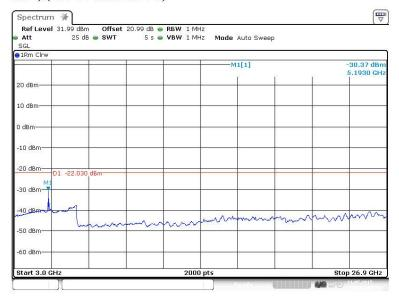
FCC Part 27 02. Jun





ate: 11.mav.2015 12:15:45

Figure 318 Spurious Emissions (9kHz $-\,3\,\mathrm{GHz})$ - QPSK (2573.0/2593.0/2613 MHz) (20MHz Channel BW)



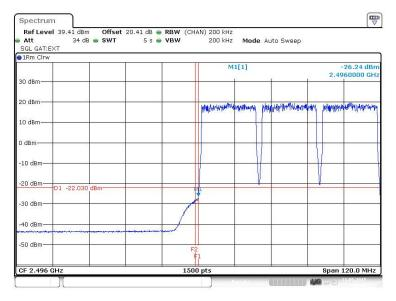
Date: 11.MAY.2015 12:17:29

Figure 319 Spurious Emissions (3GHz – 26.900GHz) – QPSK (2573.0/2593.0/2613 MHz) (20MHz Channel BW)

FCC Part 27 02. Jun

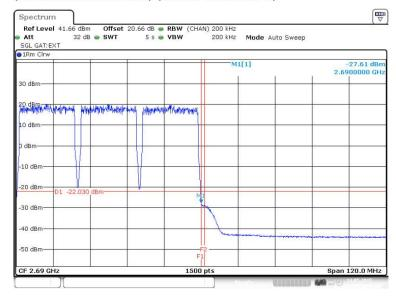
Page 189 of 237





Date: 11.MAY.2015 11:39:35

Figure 320 Spurious Emissions (Lower Band Edge) – 16QAM (2506/2526.0/2546.0 MHz) (20MHz Channel BW)



Date: 11.MAY.2015 14:32:36

Figure 321 Spurious Emissions (Upper Band Edge) – 16QAM (2640.0/2660.0/2680.0 MHz) (20MHz Channel BW)

FCC Part 27 02. Jun

Page 190 of 237



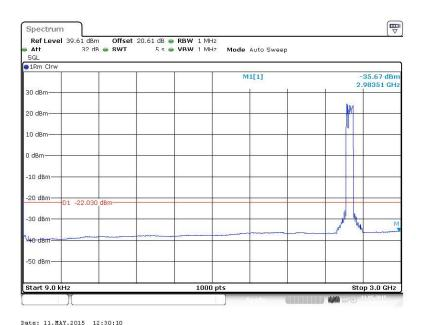


Figure 322 Spurious Emissions (9kHz – 3GHz) - 16QAM (2573.0/2593.0/2613 MHz) (20MHz Channel BW)

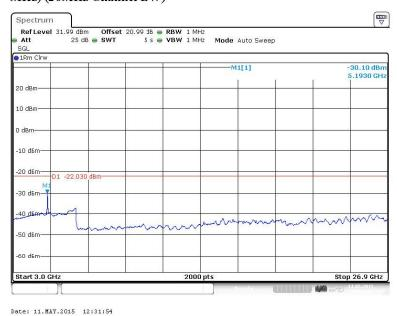


Figure 323 Spurious Emissions (3GHz – 26.900GHz) – 16QAM (2573.0/2593.0/2613 MHz) (20MHz Channel BW)

FCC Part 27 02. Jun

Page 191 of 237



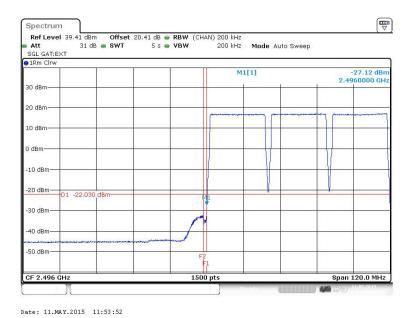


Figure 324 Spurious Emissions (Lower Band Edge) – 64QAM (2506/2526.0/2546.0 MHz) (20MHz Channel BW)

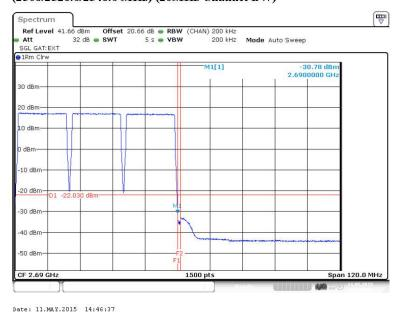
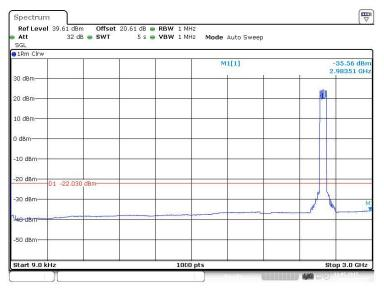


Figure 325 Spurious Emissions (Upper Band Edge) – 64QAM (2640.0/2660.0/2680.0 MHz) (20MHz Channel BW)

FCC Part 27 02.Jun

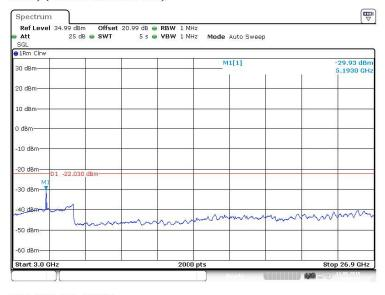
Page 192 of 237





Date: 11.MAY.2015 13:50:2

Figure 326 Spurious Emissions (9kHz $-\,3\,\mathrm{GHz})$ - $64\mathrm{QAM}$ (2573.0/2593.0/2613 MHz) (20MHz Channel BW)



Date: 11.MAY.2015 13:52:05

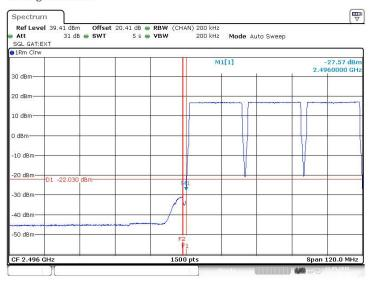
Figure 327 Spurious Emissions (3GHz – 26.900GHz) –64QAM (2573.0/2593.0/2613 MHz) (20MHz Channel BW)

FCC Part 27 02. Jun

Page 193 of 237

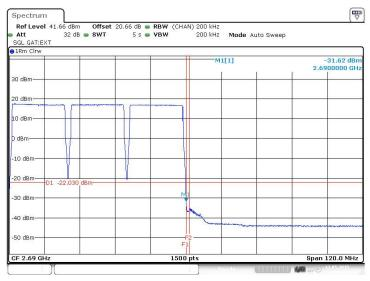


Config BANT4:



Date: 12.MAY.2015 11:23:50

Figure 328 Spurious Emissions (Lower Band Edge) – QPSK (2506/2526.0/2546.0 MHz) (20MHz Channel BW)



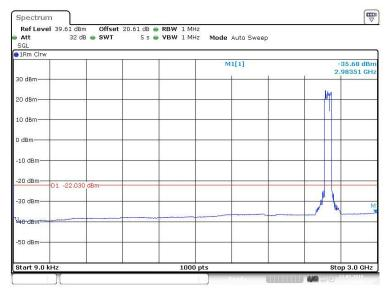
Date: 11.MAY.2015 15:06:55

Figure 329 Spurious Emissions (Upper Band Edge) – QPSK (2640.0/2660.0/2680.0 MHz) (20MHz Channel BW)

FCC Part 27 02.Jun

Page 194 of 237





Date: 12.MAY.2015 09:38:30

Figure 330 Spurious Emissions (9kHz -3 GHz) - QPSK (2573.0/2593.0/2613 MHz) (20MHz Channel BW)

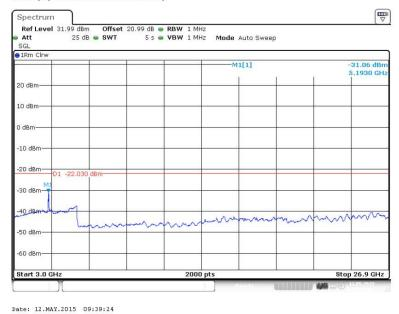


Figure 331 Spurious Emissions ($3 \, \mathrm{GHz} - 26.900 \, \mathrm{GHz}$) – QPSK (2573.0/2593.0/2613 MHz) (20MHz Channel BW)

FCC Part 27 02.Jun

Page 195 of 237



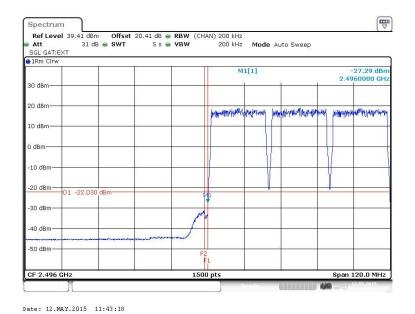


Figure 332 Spurious Emissions (Lower Band Edge) – 16QAM (2506/2526.0/2546.0 MHz) (20MHz Channel BW)

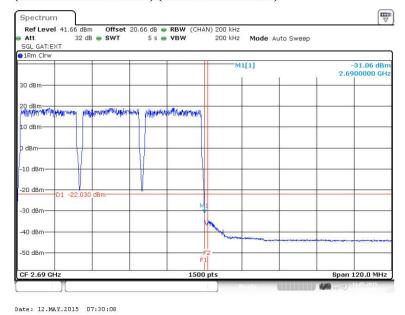
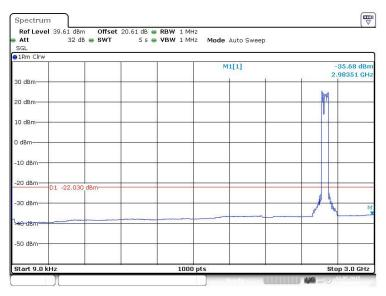


Figure 333 Spurious Emissions (Upper Band Edge) – 16QAM (2640.0/2660.0/2680.0 MHz) (20MHz Channel BW)

FCC Part 27 02.Jun

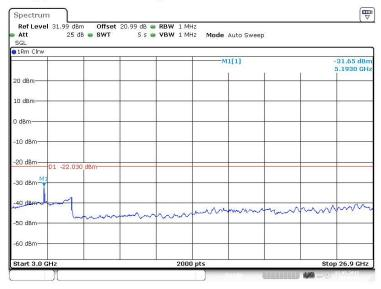
Page 196 of 237





Date: 12.MAY.2015 09:49:31

Figure 334 Spurious Emissions (9kHz $-\,3\,\mathrm{GHz})$ - $16\mathrm{QAM}$ (2573.0/2593.0/2613 MHz) (20MHz Channel BW)



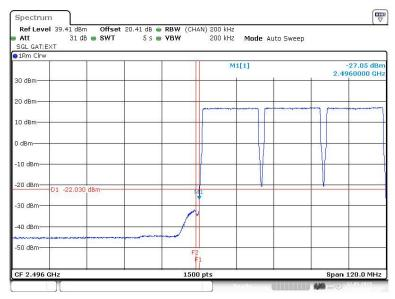
Date: 12.MAY.2015 09:50:48

Figure 335 Spurious Emissions (3GHz – 26.900GHz) – 16QAM (2573.0/2593.0/2613 MHz) (20MHz Channel BW)

FCC Part 27 02. Jun

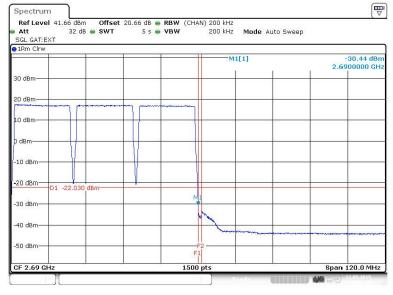
Page 197 of 237





Date: 12.MAY.2015 12:00:40

Figure 336 Spurious Emissions (Lower Band Edge) – 64QAM (2506/2526.0/2546.0 MHz) (20MHz Channel BW)



Date: 12.MAY.2015 09:16:46

Figure 337 Spurious Emissions (Upper Band Edge) – 64QAM (2640.0/2660.0/2680.0 MHz) (20MHz Channel BW)

FCC Part 27 02. Jun

Page 198 of 237



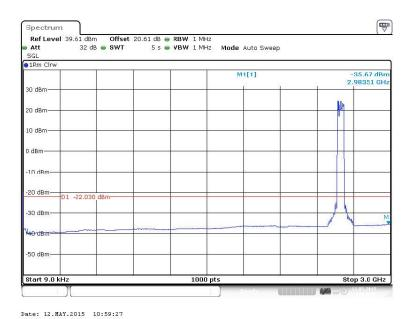


Figure 338 Spurious Emissions (9kHz - 3GHz) - 64QAM (2573.0/2593.0/2613 MHz) (20MHz Channel BW)

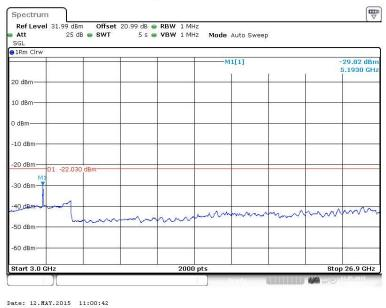


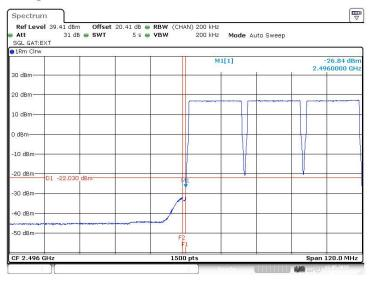
Figure 339 Spurious Emissions (3GHz – 26.900GHz) –64QAM (2573.0/2593.0/2613 MHz) (20MHz Channel BW)

FCC Part 27 02. Jun

Page 199 of 237

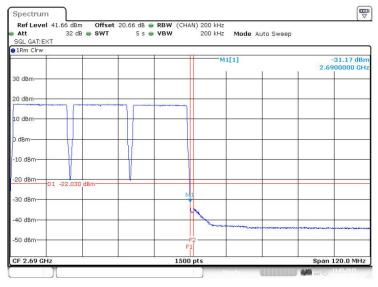


Config BANT5:



Date: 12.MAY.2015 12:24:49

Figure 340 Spurious Emissions (Lower Band Edge) – QPSK (2506/2526.0/2546.0 MHz) (20MHz Channel BW)



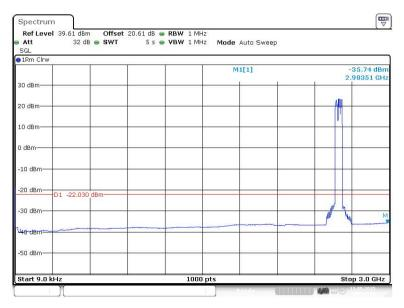
Date: 13.MAY.2015 09:07:59

Figure 341 Spurious Emissions (Upper Band Edge) – QPSK (2640.0/2660.0/2680.0 MHz) (20MHz Channel BW)

FCC Part 27 02. Jun

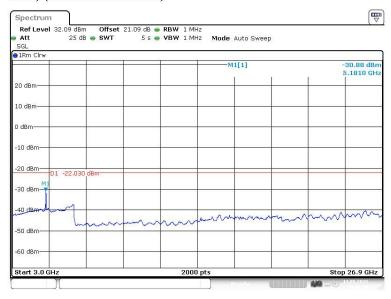
Page 200 of 237





Date: 13.MAY.2015 08:31:19

Figure 342 Spurious Emissions (9kHz $-\,3\text{GHz})$ - QPSK (2573.0/2593.0/2613 MHz) (20MHz Channel BW)



Date: 13.MAY.2015 08:32:11

Figure 343 Spurious Emissions (3GHz $-26.900\mathrm{GHz})-\mathrm{QPSK}$ (2573.0/2593.0/2613 MHz) (20MHz Channel BW)

FCC Part 27 02. Jun

Page 201 of 237



 FCC ID:
 Test Report No:

 VBNFZHJ-01
 D532085264

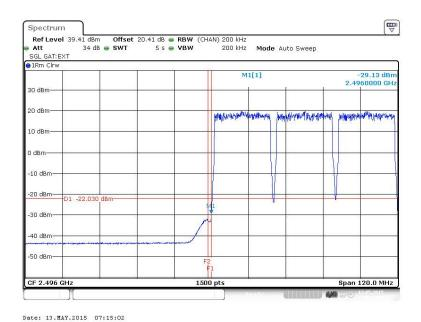
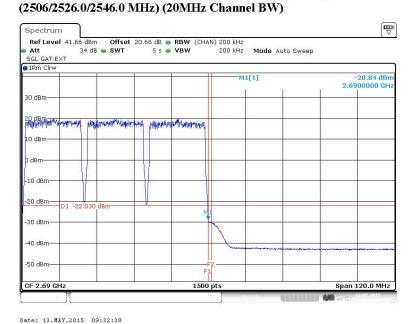


Figure 344 Spurious Emissions (Lower Band Edge) – 16QAM



Figure~345~Spurious~Emissions~(Upper~Band~Edge)-16QAM~(2640.0/2660.0/2680.0~MHz)~(20MHz~Channel~BW)

FCC Part 27 02.Jun
Page 202 of 237



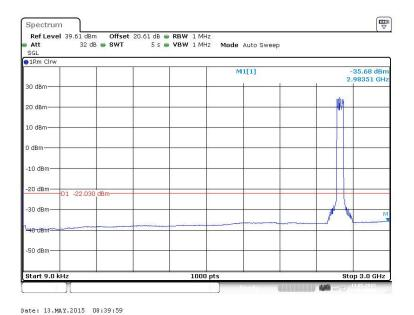


Figure 346 Spurious Emissions (9kHz - 3GHz) - 16QAM (2573.0/2593.0/2613 MHz) (20MHz Channel BW)

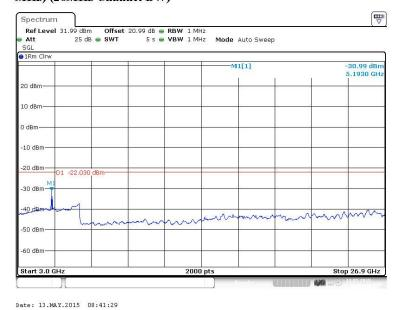


Figure 347 Spurious Emissions (3GHz -26.900GHz) -16QAM (2573.0/2593.0/2613 MHz) (20MHz Channel BW)

FCC Part 27 02.Jun

Page 203 of 237



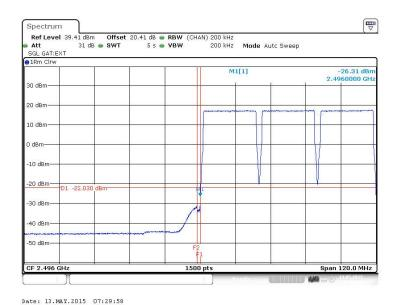


Figure 348 Spurious Emissions (Lower Band Edge) – 64QAM (2506/2526.0/2546.0 MHz) (20MHz Channel BW)

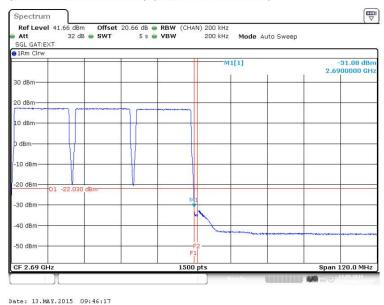


Figure 349 Spurious Emissions (Upper Band Edge) – 64QAM (2640.0/2660.0/2680.0 MHz) (20MHz Channel BW)

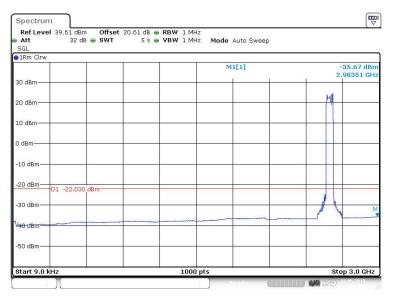
FCC Part 27 02.Jun

Page 204 of 237



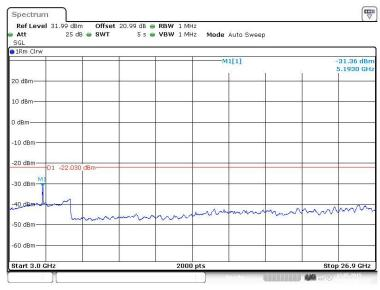
 FCC ID:
 Test Report No:

 VBNFZHJ-01
 D532085264



Date: 13.MAY.2015 08:52:08

Figure 350 Spurious Emissions (9kHz - 3GHz) - 64QAM $\,$ (2573.0/2593.0/2613 MHz) (20MHz Channel BW)



Date: 13.MAY.2015 08:53:06

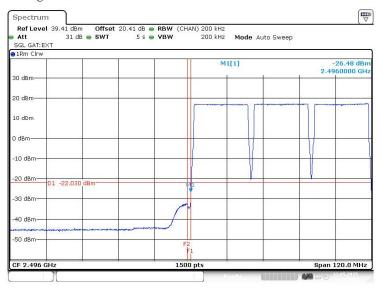
Figure 351 Spurious Emissions (3GHz – 26.900GHz) –64QAM (2573.0/2593.0/2613 MHz) (20MHz Channel BW)

FCC Part 27 02.Jun

Page 205 of 237

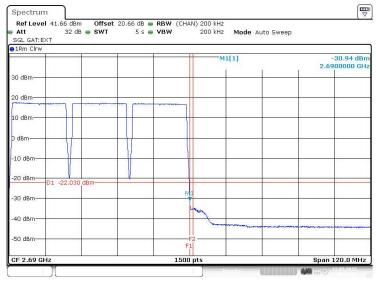


Config B ANT6:



Date: 13.MAY.2015 12:20:56

Figure 352 Spurious Emissions (Lower Band Edge) – QPSK (2506/2526.0/2546.0 MHz) (20MHz Channel BW)

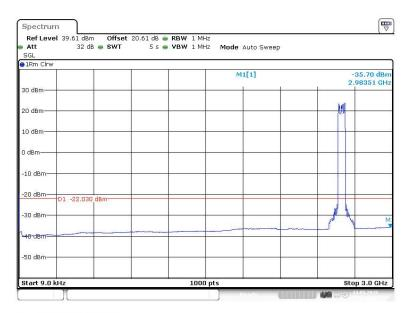


Date: 13.MAY.2015 10:35:36

Figure 353 Spurious Emissions (Upper Band Edge) – QPSK (2640.0/2660.0/2680.0 MHz) (20MHz Channel BW)

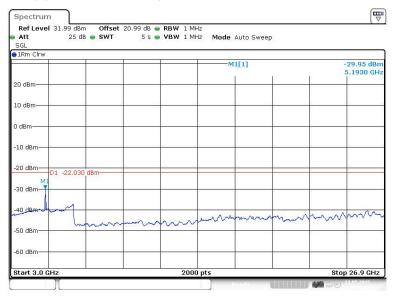
FCC Part 27 02. Jun
Page 206 of 237





Date: 13.MAY.2015 11:35:02

Figure 354 Spurious Emissions (9kHz - 3GHz) - QPSK (2573.0/2593.0/2613 MHz) (20MHz Channel BW)



Date: 13.MAY.2015 11:36:07

Figure 355 Spurious Emissions (3GHz – 26.900GHz) – QPSK (2573.0/2593.0/2613 MHz) (20MHz Channel BW)

FCC Part 27 02.Jun

Page 207 of 237