





## CLEANING AND MAINTAINING







Wipe body off with a soft rag or tact cloth.



Do not clean vehicle with chemicals or water.

## FEDERAL COMMUNICATIONS COMMISSION COMPLIANCE

#### NOTE:

This device complies with Part 15 of the FCC Rules. Operation is subject to the following two conditions:

(1) this device may not cause harmful interference, and

(2) this device must accept any interference received, including interference that may cause undesired operation.

Warning: Changes or modifications to this unit not expressly approved by the party responsible for compliance could void the user's authority to operate the equipment. NOTE: This equipment has been tested and found to comply with the limits for a Class B digital device, pursuant to Part 15 of the FCC Rules. These limits are designed to provide reasonable protection against harmful interference in a residential installation. This equipment generates, uses and can radiate radio frequency energy and, if not installed and used in accordance with the instructions, may cause harmful interference to radio communications. However, there is no guarantee that interference will not occur in a particular installation. If this equipment does cause harmful interference to radio or television reception. which can be determined by turning the equipment off and on, the user is encouraged to try to correct the interference by one or more of the following measures:

- Reorient or relocate the receiving antenna.
- Increase the separation between the equipment and receiver.
- Connect the equipment into an outlet on a circuit different from that to which the receiver is connected.
  - Consult the dealer or an experienced radio/TV technician for help.

## INDUSTRY CANADA NOTICE: CANADA ONLY

This radiocommunication device complies with all the requirements of Industry Canada Standard RSS-310.

Operation is subject to the follwing two conditions: 1). This device may not cause harmful interference. 2). This device must accept any interference received, including interference that may cause undesired operation.

Field Strength and measurement distance: 27.195MHz - 60.49 dBu V/m at 3 meter. 49.890MHz - 61.61 dBdB V/m at 3 meter.

This device complies with the limits of standard RSS-310 issue 1.

## MANUFACTURER'S NOTE

"Modifications not authorized by the manufacturer may void users authority to operate the device."

### ATTENTION PARENTS

This toy and all accessories need to be periodically examined for potential hazards and any potentially hazardous parts be repaired or replaced.

## www.toystate.com

For questions, e-mail our Consumer Service Dept. at consumerservice@toystate.com Or Call 1-877-473-8015













## MADE IN SHENZHEN. CHINA TOY STATE INTERNATIONAL LIMITED 66 MODY ROAD, KOWLOON, HONG KONG

WARNING: Not suitable for children under 36 months due to small parts. Choking hazard.

HOT WHEELS and associated trademarks and trade dress are owned by, and used under license from Mattel. @2014 Mattel. All Rights Reserved.

IN THE INTEREST OF RETTER QUALITY AND VALUE WE ARE CONSTANTLY IMPROVING AND LIPDATING OUR PRODUCTS. CONSEQUENTLY PICTURES IN THIS INSTRUCTION SHEET MAY SOMETIMES DIFFER FROM THE MODEL ENCLOSED.

ENG







www.toystate.com



# **OWNER'S MANUAL**

**6+** #90440



# RADIO CONTROL **HYPER RACER**



CONTROLLER

3 x AA/LR03

VEHICLE

6 x AA/LR6

**Batteries Not Included** 

Included







## **GETTING STARTED**

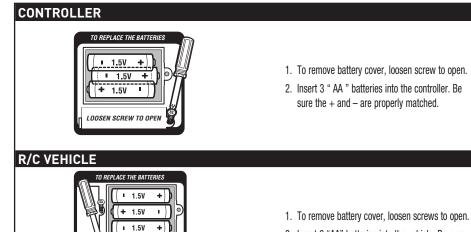
Remove the R/C vehicle and controller from the package. Insert batteries into the R/C vehicle and controller to begin full function play (see "Battery Installation" section for further details).

## **CAUTION**

Important Battery Information

- · Dispose of batteries properly.
- · Do not dispose of batteries in fire.
- · Use only batteries of the type recommended.
- · Do not mix alkaline, standard (carbon-zinc) or rechargeable (nickel-cadmium) batteries.
- · Do not mix old and new batteries.
- · Remove batteries from R/C vehicle and controller if vehicle will not be used for a long period of time.

## **BATTERY INSTALLATION**



- the + and are properly matched.
- Insert 6 "AA" batteries into the vehicle. Be sure the + and - are properly matched.

NOTE: For best performance, always use alkaline batteries only.





+ 1.5V

1.5V

+ 1.5V

LOOSEN SCREW





Turn PLAY/DEMO switch located on bottom of R/C vehicle to the PLAY position (as shown)



Adjust Trim Switch on bottom of R/C vehicle to ensure precision driving




After play, always turn vehicle to "DEMO" mode. Remove batteries from controller and R/C vehicle when not in use or when storing. Leakage may occur and cause damage if left for a long period of time.

2



Turns In All Directions!



Accelerate With Turbo Boost! Color Shifting Action!

ENG

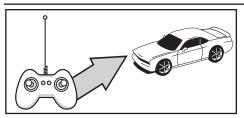








## TROUBLESHOOTING AND CARE FOR R/C VEHICLE



LIMITED RADIO CONTROL RANGE While R/C vehicle may be visible at a distance, full operational control may be lost. Hold controller high in the air and direct vehicle back.



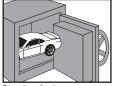
## **INTERFERENCE**

Other radio signals may cause loss of control. Remove vehicle from an area of interference.

R/C VEHICLE DOES NOT MOVE	<ul> <li>Are the + and - contacts correctly matched in the controller?</li> <li>Are the metal contact tabs touching, rusty or dirty in controller?</li> <li>Are there batteries in the vehicle and controller?</li> <li>Is the power switch turned to play?</li> <li>Are the batteries weak or out of power?</li> </ul>
R/C VEHICLE MOVES BY ITSELF	There is radio interference in the area. Another R/C vehicle with the same frequency is close by.
R/C VEHICLE RUNS SLOWLY	<ul> <li>There is radio interference in the area.</li> <li>Another R/C vehicle with the same frequency is close by.</li> <li>Are the batteries weak or out of power?</li> </ul>
PERFORMANCE DROP, INCONSISTENT MOVEMENT OR FAILS TO RUN	Check batteries. If necessary, replace the batteries in the R/C vehicle and controller with new alkaline batteries.

## TREAT YOUR R/C VEHICLE WELL

Radio waves control the R/C vehicle. Care for your vehicle and it will provide hours of fun! Avoid water, heat, sand and high impact crashes



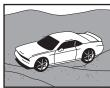
Store in safe place.



No direct sunlight.



No rain or water.



No sand or dust.




90440\_HWrc\_IM\_03212014\_OP\_FAR.indd 6

No Collisions.



R/C vehicle may get stuck on carpet or grass.



Avoid running 2 vehicles with the same radio control frequencies.

ENG

3