OWNER'S MANUAL



CLEANING AND MAINTAINING





Brush areas where dirt and dust get trapped.

Do not clean vehicle with chemicals or water.

FEDERAL COMMUNICATIONS COMMISSION COMPLIANCE

NOTE:

This device complies with Part 15 of the FCC Rules. Operation is subject to the following two conditions:

(1) this device may not cause harmful interference, and

(2) this device must accept any interference received, including interference that may cause undesired operation.

Warning: Changes or modifications to this unit not expressly approved by the party responsible for compliance could void the user's authority to operate the equipment. NOTE: This equipment has been tested and found to comply with the limits for a Class B digital device, pursuant to Part 15 of the FCC Rules. These limits are designed to provide reasonable protection against harmful interference in a residential installation. This equipment generates, uses and can radiate radio frequency energy and, if not installed and used in accordance with the instructions, may cause harmful interference to radio communications. However, there is no guarantee that interference will not occur in a particular installation. If this equipment does cause harmful interference to radio or television reception. which can be determined by turning the equipment off and on, the user is encouraged to try to correct the interference by one or more of the following measures:

- Reorient or relocate the receiving antenna

- Increase the separation between the equipment and receiver.

- Connect the equipment into an outlet on a circuit different from that to which the receiver is connected.

- Consult the dealer or an experienced radio/TV technician for help.

MANUFACTURER'S NOTE

"Modifications not authorized by the manufacturer may void users authority to operate the device."

ATTENTION PARENTS

This toy and all accessories need to be periodically examined for potential hazards and any potentially hazardous parts be repaired or replaced.

www.toystate.com For questions, e-mail our Consumer Service Dept, at consumerservice@toystate.com Or Call 1-877-473-8015



MADE IN SHENZHEN, CHINA TOY STATE INTERNATIONAL LIMITED 66 MODY ROAD, KOWLOON, HONG KONG

WARNING: Not suitable for children under 36 months due to small parts. Choking hazard. HOT WHEELS and associated trademarks and trade dress are owned by, and used under license from Mattel. ©2013 Mattel. All Rights Reserved.

IN THE INTEREST OF BETTER QUALITY AND VALUE, WE ARE CONSTANTLY IMPROVING AND UPDATING OUR PRODUCTS, CONSEQUENTLY, PICTURES IN THIS INSTRUCTION SHEET MAY SOMETIMES DIFFER FROM THE MODEL ENCLOSED.

ENG

HOTWHEELS.COM











Batteries Not Included





Wipe body off with a soft rag or tact cloth.





RADIO CONTROL ENGINE POWER

VEHICLE



Batteries Not Included





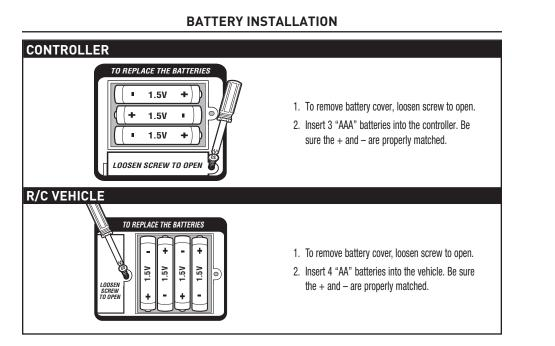
GETTING STARTED

Remove the R/C vehicle and controller from the package. Insert batteries into the R/C vehicle and controller to begin full function play (see "Battery Installation" section for further details).

CAUTION

Important Battery Information

- · Dispose of batteries properly.
- · Do not dispose of batteries in fire.
- · Use only batteries of the type recommended.
- Do not mix alkaline, standard (carbon-zinc) or rechargeable (nickel-cadmium) batteries.
- · Do not mix old and new batteries.
- Remove batteries from R/C vehicle and controller if vehicle will not be used for a long period of time.



NOTE: For best performance, always use alkaline batteries only.



STRONG BATTERY MEANS OPTIMUM PERFORMANCE Save the battery by turning off vehicle when not in use.

Turn ON/OFF switch OFF ON

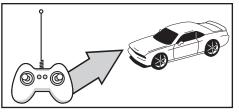
Drive

Forward &

Reverse



Adjust Trim Switch on bottom of R/C vehicle to ensure precision driving



LIMITED RADIO CONTROL RANGE While R/C vehicle may be visible at a distance, full operational control may be lost. Hold controller high in the air and direct vehicle back.

R/C VEHICLE DOES NOT MOVE	 Are the + and - contacts correctly matched in the controller? Are the metal contact tabs touching, rusty or dirty in controller? Are there batteries in the vehicle and controller? Is the power switch turned on? Are the batteries weak or out of power?
R/C VEHICLE MOVES BY ITSELF	There is radio interference in the area.Another R/C vehicle with the same frequency is close by.
R/C VEHICLE RUNS SLOWLY	 There is radio interference in the area. Another R/C vehicle with the same frequency is close by. Are the batteries weak or out of power?
PERFORMANCE DROP, INCONSISTENT MOVEMENT OR FAILS TO RUN	Check batteries. If necessary, replace the batteries in the R/C vehicle and controller with new alkaline batteries.



Store in safe place.



No Collisions.



Turns In All Directions!



Rumbling Engine!

Turn

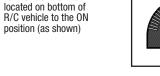
Left & Right

ENG

ENG

1

2



OPERATING R/C VEHICLE



TROUBLESHOOTING AND CARE FOR R/C VEHICLE



INTERFERENCE Other radio signals may cause loss of control. Remove vehicle from an area of interference.

IREAT YOUR R/C VEHICLE WELL

Radio waves control the R/C vehicle. Care for your vehicle and it will provide hours of fun! Avoid water, heat, sand and high impact crashes!



No direct sunlight.




R/C vehicle may get stuck on carpet or grass.



No rain or water.



No sand or dust.



Avoid running 2 vehicles with the same radio control frequencies.