

RADIO CONTROL CONTROL FREAKZ[™]

OWNER'S MANUAL





GETTING STARTED

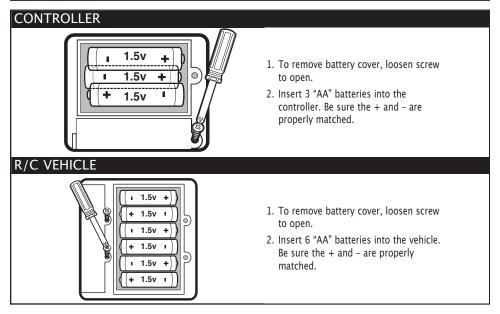
Remove the R/C vehicle and controller from the package. Insert batteries into the R/C vehicle and controller to begin full function play (see "Battery Installation" section for further details).

CAUTION

Important Battery Information

- Dispose of batteries properly.
- Do not dispose of batteries in fire.
- Use only batteries of the type recommended.
- Do not mix alkaline, standard (carbon-zinc) or rechargeable (nickel-cadmium) batteries.
- Do not mix old and new batteries.
- Remove batteries from R/C vehicle and controller if vehicle will not be used for a long period of time.

BATTERY INSTALLATION



NOTE: For best performance, always use alkaline batteries only.



STRONG BATTERY MEANS OPTIMUM PERFORMANCE Save the battery by turning off vehicle when not in use.

MUTE SWITCH



This unit is equipped with a mute switch. Use the mute switch when "Quiet Time" is needed. It is located on either the controller or the vehicle.



OPERATING R/C VEHICLE

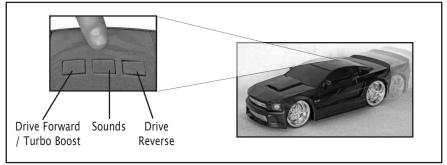


Turn ON/OFF switch located on bottom of R/C vehicle to the ON position (as shown)



Adjust Trim Switch on bottom of R/C vehicle to ensure precision driving

TWO GREAT WAYS TO PLAY!



After play, always turn vehicle off. Remove batteries from controller and R/C vehicle when not in use or when storing. Leakage may occur and cause damage if left for a long period of time.



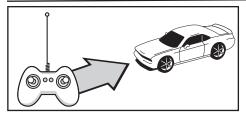
Turns in All Directions!



Win the Race with a Turbo Boost!



TROUBLESHOOTING AND CARE FOR R/C VEHICLE



LIMITED RADIO CONTROL RANGE While R/C vehicle may be visible at a distance, full operational control may be lost. Hold controller high in the air and direct vehicle back.



INTERFERENCE

Other radio signals may cause loss of control. Remove vehicle from an area of interference.

R/C VEHICLE DOES NOT MOVE	 Are the + and - contacts correctly matched in the controller? Are the metal contact tabs touching, rusty or dirty in controller? Are there batteries in the vehicle and controller? Is the power switch turned on? Are the batteries weak or out of power?
R/C VEHICLE MOVES BY ITSELF	 There is radio interference in the area. Another R/C vehicle with the same frequency is close by.
R/C VEHICLE RUNS SLOWLY	 There is radio interference in the area. Another R/C vehicle with the same frequency is close by. Are the batteries weak or out of power?
PERFORMANCE DROP, INCONSISTENT MOVEMENT OR FAILS TO RUN	Check batteries. If necessary, replace the batteries in the R/C vehicle and controller with new alkaline batteries.

TREAT YOUR R/C VEHICLE WELL

Radio waves control the R/C vehicle. Care for your vehicle and it will provide hours of fun! Avoid water, heat, sand and high impact crashes!



Store in safe place.



No Collisions.



No direct sunlight.



R/C vehicle may get stuck on carpet or grass.



No rain or water.




No sand or dust.



Avoid running 2 vehicles with the same radio control frequencies.



CLEANING AND MAINTAINING



Brush areas where dirt and dust get trapped.



Wipe body off with a soft rag or tact cloth.



Do not clean vehicle with chemicals or water.

FEDERAL COMMUNICATIONS COMMISSION COMPLIANCE

NOTE:

This device complies with Part 15 of the FCC Rules. Operation is subject to the following two conditions:

1). This device may not cause harmful interference.

2). This device must accept any interference received including interference that may cause undesired operation. Warning: Changes or modifications to this unit not expressly approved by the party responsible for compliance could void the user's authority to operate the equipment. Note: this equipment has been tested and found to comply with the limits for a Class B digital device, pursuant to Part 15 of the FCC Rules. These Limits are designed to provide reasonable protection against harmful interference in a residential installation. This generates, uses and can radiate radio frequency energy and if not installed and used in accordance with the instructions, may cause harmful interference to radio communications. However, there is no guarantee that interference will not occur in a particular installation. If this equipment does cause harmful interference to radio or television reception, which can be determined by turning the equipment off and on , the user is encouraged to try and correct the interference by one or more of the following measures:

- Reorient or relocate the receiving antenna

- Increase the separation between the equipment and receiver

- Connect the equipment to an outlet on a circuit different from that to which the receiver is connected

- Consult the dealer or an experienced radio/TV technician for help.

INDUSTRY CANADA NOTICE: CANADA ONLY

This radiocommunication device complies with all the requirements of Industry Canada Standard RSS-310. Operation is subject to the follwing two conditions: 1). This device may not cause harmful interference. 2). This device must accept any interference received, including interference that may cause undesired operation.

Field Strength and measurement distance: 27.195MHz - 60.49 dBµ V/m at 3 meter. 49.890MHz - 61.61 dBdB V/m at 3 meter. This device complies with the limits of standard RSS-310 issue 1.

MANUFACTURER'S NOTE

"Modifications not authorized by the manufacturer may void users authority to operate the device."

ATTENTION PARENTS

This toy and all accessories need to be periodically examined for potential hazards and any potentially hazardous parts be repaired or replaced.

4

www.toystate.com

For questions, e-mail our Consumer Service Dept. at consumerservice@toystate.com Or Call 1-877-473-8015



MADE IN SHENZHEN, CHINA TOY STATE INTERNATIONAL LIMITED 1 PEKING ROAD, KOWLOON, HONG KONG

IN THE INTEREST OF BETTER QUALITY AND VALUE, WE ARE CONSTANTLY IMPROVING AND UPDATING OUR PRODUCTS. CONSEQUENTLY, PICTURES IN THIS INSTRUCTION SHEET MAY SOMETIMES DIFFER FROM THE MODEL ENCLOSED.



Ford Oval and nameplates are registered trademarks owned and licensed by Ford Motor Company. Manufactured by Toy State Industrial Ltd. www.ford.com



General Motors Trademarks used under license to Toy State Industrial.

"DUB," "DUB Edition," "DUB Garage" and their logos are trademarks or registered trademarks of DUB Publishing, Inc. in the United States and/or other countries and are used under license.



www.toystate.com