
Figure 1
Test photo of Transmitter Spurious Emission



Test photo of Transmitter Spurious Emission (TX Mode 30-1000MHz)




Figure 3
Test photo of Transmitter Spurious Emission
(TX Mode 1000-18000MHz)




Figure 4
Test photo of Transmitter Spurious Emission
(TX Mode 1000-18000MHz)



Figure 5
Test photo of Conducted Emission



Figure 6
Test photo of Conducted Emission



Figure 7
Test photo of Maximum peak output power



Figure 8
Test photo of other items

