TEST SETUP PHOTOGRAPHS

Conducted Emissions Front View-PoE Power Mode



Conducted Emissions Side View-PoE Power Mode




Page 1 of 7

Conducted Emissions Front View-Adapter Power Mode



Conducted Emissions Side View-Adapter Power Mode




Page 2 of 7

Radiated Emission 9k-30MHz Parallel View-PoE Power Mode




Radiated Emission 9k-30MHz Perpendicular View-PoE Power Mode




Page 3 of 7

Radiated Emission 9k-30MHz Ground-parallel front View-PoE Power Mode




Radiated Emission 30M-1GHz front View-PoE Power Mode




Page 4 of 7

Radiated Emission 9k-30MHz Parallel View-Adapter Power Mode




Radiated Emission 9k-30MHz Perpendicular View -Adapter Power Mode




Page 5 of 7

 $Radiated\ Emission\ 9k-30MHz\ Ground-parallel\ front\ View-Adapter\ Power\ Mode$




Radiated Emission 30M-1GHz front View-Adapter Power Mode




Page 6 of 7

Radiated Emission Above 1GHz View 1-18G



Radiated Emission Above 1GHz View 18-25G



Page 7 of 7