1. PHOTOGRAPHS

1.1. Conducted Emission Measurement



Front View of conducted emission measurement



Side View of conducted emission measurement

1.2. Radiated Emission measurement

1.2.1. Frequency Range 30MHz~1GHz at Semi-Anechoic Chamber



Front View of Radiated Measurement (For Configuration 2,4)



Back View of Radiated Measurement (For Configuration 2,4)



Front View of Radiated Measurement (For Configuration 1,3)



Back View of Radiated Measurement (For Configuration 1,3)


1.2.2. Frequency Range Above 1GHz at Semi-Anechoic Chamber




Front View (For Configuration 2,4)



Back View (For Configuration 2,4)




Front View (For Configuration 1,3)




Back View (For Configuration 1,3)

1.2.3. For Restricted Bands



1.2.4. For Restricted Bands and Band Edge Emission



1.3. Photo of Section 5,6, 7, 8, 9, 10



1.4. Photo of Section 11

