

Appendix D. Photographs of EUT and Setup

Report Format Version 5.0.0 Issued Date : Dec. 14, 2012

Report No.: SA121012C09



<Photographs of EUT>





<Photographs of SAR Setup>



Right Cheek










Left Tilted Left Cheek



Front Face of EUT with 1 cm Gap (Body-Worn Mode)




Rear Face of EUT with 1 cm Gap (Body-Worn Mode)

Report Format Version 5.0.0 Report No. : SA121012C09






Front Face of EUT with 1 cm Gap (Hotspot Mode)



Rear Face of EUT with 1 cm Gap (Hotspot Mode)



Left Side of EUT with 1 cm Gap (Hotspot Mode)



Right Side of EUT with 1 cm Gap (Hotspot Mode)



Bottom Side of EUT with 1 cm Gap (Hotspot Mode)



Top Side of EUT with 1 cm Gap (Hotspot Mode)

Report Format Version 5.0.0 Report No. : SA121012C09