

Applicant:	Kyocera
FCC ID:	V65C5133
Report #:	CT-C5133-9E1-0812-R0

EXHIBIT 9 APPENDIX E1: TEST SETUP PHOTOS



Figure 9E.1 Phone against the head (Left cheek position)



Figure 9E.2 Phone against the head (Left Tilt position)



Applicant:	Kyocera
FCC ID:	V65C5133
Report #:	CT-C5133-9E1-0812-R0



Figure 9E.3 Phone 15mm Back



Figure 9E.4 Phone 15mm_Front



Applicant:	Kyocera
FCC ID:	V65C5133
Report #:	CT-C5133-9E1-0812-R0



Figure 9E.5 Phone 10mm_Back




Figure 9E.6 Phone 10mm_Front



Applicant:	Kyocera
FCC ID:	V65C5133
Report #:	CT-C5133-9E1-0812-R0




Figure 9E.7 Phone LEFT_10 mm




Figure 9E.8 Phone RIGHT_10 mm



Applicant:	Kyocera
FCC ID:	V65C5133
Report #:	CT-C5133-9E1-0812-R0



Figure 9E.9 Phone BOTTOM_10 mm