

Appendix F. FCC 3G SAR Measurement Procedures

Conducted Output Power:

The PBA is fulfilled. The EUT was tested according to the requirements of the FCC 3G procedures and the TS 34.121. The EUT's WCDMA and HSPA function is Release 7 version supporting HSDPA Category 14, and HSUPA Category 6. A detailed analysis of the output power for all WCDMA and HSPA (HSDPA & HSUPA) modes is provided in the tables below. According to the FCC 3G procedures, handsets with both HSDPA and HSUPA should be tested according to Release 6 HSPA test procedures, and the EUT does not support VOIP function over the HSPA function. Device was tested according to procedure KDB941225 - section Release 6 HSPA Data Devices as documented/evaluated in the following table. Power values for HSPA are less than ½ dB higher than the basic 12.2 kbps RMC configurations in WCDMA.

WCDMA SAR Test mode - Conducted Power								
		Band IV (1700)						
Mode	Setup	CH1312	CH1413	CH1513				
		1712.4 MHz	1732.6 MHz	1752.6 MHz				
WCDMA	RMC 12.2Kbps	22.63	22.65	22.67				
	HSDPA - subtest 1	22.72	22.68	22.74				
HSDPA	HSDPA - subtest 2	22.15	22.19	22.27				
NOUPA	HSDPA - subtest 3	22.16	22.20	22.26				
	HSDPA - subtest 4	22.17	22.20	22.25				
	HSUPA - subtest 1	21.93	21.91	21.94				
	HSUPA - subtest 2	20.46	20.49	20.41				
HSUPA	HSUPA - subtest 3	21.35	21.38	21.41				
	HSUPA - subtest 4	20.47	20.48	20.46				
	HSUPA - subtest 5	21.69	21.67	21.61				

SPORTON INTERNATIONAL INC.

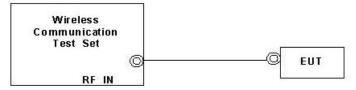
TEL: 886-3-327-3456 FAX: 886-3-328-4978 FCC ID: UZI-C325 Page Number : F1 of F6
Report Issued Date : Oct. 22, 2009
Report Version : Rev. 02

RMC 12.2Kbps Setup Configuration:

The EUT was connected to Base Station referred to the drawing of Setup Configuration.

Report No.: FA982031

- b. The RF path losses were compensated into the measurements.
- A call was established between EUT and Base Station with following setting
 - Data rates: Varied from RMC 12.2Kbps
 - RMC Test Loop = Loop Mode 1
 - iii. Power Ctrl Mode = All Up bits
- The transmitted maximum output power was recorded.



Setup Configuration

HSDPA Setup Configuration:

- The EUT was connected to Base Station referred to the drawing of Setup Configuration.
- The RF path losses were compensated into the measurements. b.
- A call was established between EUT and Base Station with following setting: C.
 - Set Gain Factors (β_c and β_d) and parameters were set according to each
 - Specific sub-test in the following table, C10.1.4, quoted from the TS 34.121
 - iii. Set RMC12.2Kbps + HSDPA mode
 - iv. Set Cell Power = -86 dBm
 - v. Set HS-DSCH Configuration Type to FRC (H-set 1, QPSK)
 - vi. Select HSDPA Uplink Parameters
 - vii. Set DeltaACK, DeltaNACK and DeltaCQI = 8
 - viii. Set Ack-Nack Repetition Factor to 3
 - ix. Set CQI Feedback Cycle (k) to 4 ms
 - Set CQI Repetition Factor to 2
 - xi. Power Ctrl Mode = All Up bits
- The transmitted maximum output power was recorded. Table C.10.1.4: β values for transmitter characteristics tests with HS-DPCCH

Sub-test	βο	βd	β _d (SF)	β _c /β _d	βнs (Note1, Note 2)	CM (dB) (Note 3)	MPR (dB) (Note 3)
1	2/15	15/15	64	2/15	4/15	0.0	0.0
0	40/45	45145	CA	40/45	04/45	4.0	0.0

	μ.	Pu	(SF)	Popu	(Note1, Note 2)	(Note 3)	(Note 3)
1	2/15	15/15	64	2/15	4/15	0.0	0.0
2	12/15	15/15	64	12/15	24/15	1.0	0.0
	(Note 4)	(Note 4)		(Note 4)			
3	15/15	8/15	64	15/8	30/15	1.5	0.5
4	15/15	4/15	64	15/4	30/15	1.5	0.5

 $\Delta_{\rm ACK}$, $\Delta_{\rm NACK}$ and $\Delta_{\rm CQI}$ = 30/15 with β_{hz} = 30/15 * β_c .

support HSDPA in release 6 and later releases.

For the HS-DPCCH power mask requirement test in clause 5.2C, 5.7A, and the Error Vector Note 2: Magnitude (EVM) with HS-DPCCH test in clause 5.13.1A, and HSDPA EVM with phase discontinuity in clause 5.13.1AA, Δ_{ACK} and Δ_{NACK} = 30/15 with β_{hs} = 30/15 * β_c , and Δ_{CQI} = 24/15

with eta_{hs} = 24/15 * eta_c . Note 3: CM = 1 for β_c/β_d =12/15, β_{hs}/β_c =24/15. For all other combinations of DPDCH, DPCCH and HS-DPCCH the MPR is based on the relative CM difference. This is applicable for only UEs that

Note 4: For subtest 2 the β_d/β_d ratio of 12/15 for the TFC during the measurement period (TF1, TF0) is achieved by setting the signalled gain factors for the reference TFC (TF1, TF1) to β_c = 11/15 and β_d

Setup Configuration

SPORTON INTERNATIONAL INC. Page Number : F2 of F6 TEL: 886-3-327-3456 Report Issued Date: Oct. 22, 2009 FAX: 886-3-328-4978 Report Version : Rev. 02

FCC ID: UZI-C325

FCC SAR Test Report

HSUPA Setup Configuration:

- a. The EUT was connected to Base Station referred to the drawing of Setup Configuration.
- b. The RF path losses were compensated into the measurements.
- c. A call was established between EUT and Base Station with following setting:
 - i. Call Configs = 5.2B, 5.9B, 5.10B, and 5.13.2B with QPSK
 - ii. Set the Gain Factors (β_c and β_d) and parameters (AG Index) were set according to each specific sub-test in the following table, C11.1.3, quoted from the TS 34.121

Report No.: FA982031

- iii. Set Cell Power = -86 dBm
- iv. Set Channel Type = 12.2k + HSPA
- v. Set UE Target Power
- vi. Power Ctrl Mode = Alternating bits
- vii. Set and observe the E-TFCI
- viii. Confirm that E-TFCI is equal to the target E-TFCI of 75 for sub-test 1, and other subtest's E-TFCI
- d. The transmitted maximum output power was recorded.

Sub- test	βα	β _d	β _d (SF)	β₀/β _d	β _{HS} (Note1)	β _{ec}	β ed (Note 5) (Note 6)	β _{ed} (SF)	β _{ed} (Codes)	CM (dB) (Note 2)	MPR (dB) (Note 2)	AG Index (Note 6)	E- TFCI
1	11/15 (Note 3)	15/15 (Note 3)	64	11/15 (Note 3)	22/15	209/2 25	1309/225	4	1	1.0	0.0	20	75
2	6/15	15/15	64	6/15	12/15	12/15	94/75	4	1	3.0	2.0	12	67
3	15/15	9/15	64	15/9	30/15	30/15	β _{ed} 1: 47/15 β _{ed} 2: 47/15	4 4	2	2.0	1.0	15	92
4	2/15	15/15	64	2/15	4/15	2/15	56/75	4	1	3.0	2.0	17	71
5	15/15 (Note 4)	15/15 (Note 4)	64	15/15 (Note 4)	30/15	24/15	134/15	4	1	1.0	0.0	21	81

Note 1: Δ_{ACK} , Δ_{NACK} and Δ_{CQI} = 30/15 with β_{hs} = 30/15 * β_c

Note 2: CM = 1 for β_{σ}/β_{d} =12/15, β_{hs}/β_{c} =24/15. For all other combinations of DPDCH, DPCCH, HS- DPCCH, E-DPDCH and E-DPCCH the MPR is based on the relative CM difference.

Note 3: For subtest 1 the β_d/β_d ratio of 11/15 for the TFC during the measurement period (TF1, TF0) is achieved by setting the signalled gain factors for the reference TFC (TF1, TF1) to $\beta_o = 10/15$ and $\beta_d = 15/15$.

Note 4: For subtest 5 the β_d/β_d ratio of 15/15 for the TFC during the measurement period (TF1, TF0) is achieved by setting the signalled gain factors for the reference TFC (TF1, TF1) to $\beta_o = 14/15$ and $\beta_d = 15/15$.

Note 5: In case of testing by UE using E-DPDCH Physical Layer category 1, Sub-test 3 is omitted according to TS25.306 Table 5.1q.

Note 6: β_{ed} can not be set directly, it is set by Absolute Grant Value.

Setup Configuration

Note: For details settings in the Agilent 8960 test equipment, please refer to the user guide "HSUPA Measurement Guide with 8960 V7.5.0 Release 7 (2007-06) Ver.: v.02.18"

 SPORTON INTERNATIONAL INC.
 Page Number
 : F3 of F6

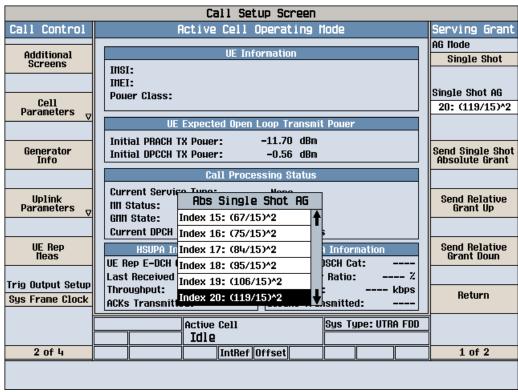
 TEL: 886-3-327-3456
 Report Issued Date
 : Oct. 22, 2009

 FAX: 886-3-328-4978
 Report Version
 : Rev. 02

FCC ID: UZI-C325

Call Setup Screen Call Control Active Cell Operating Mode Call Parms Cell Pouer **UE Information** Channel (UARFCN) Info -86.00 IMSI: dBm/3.84 HHz IMEI: Channel Type Pouer Class: Cell Parameters 12.2k + HSPA UE Expected Open Loop Transmit Pouer -11.70 dBm Paging Service Initial PRACH TX Pouer: Generator Info Initial DPCCH TX Pouer: -0.56 dBm RB Test Mode Uplink Parameters Value PRACH Preambles 64 Uplink Parameters HSPA Parameters PRACH Ramping Cycles(MMAX) 2 0000000000001 Available Subchannels (Bit Mask) Uplink DPCH Scrambling Code n UE Rep Heas 34.121 Preset Call Configs Uplink DPCH Bc/Bd Control **Hanual** Manual Uplink DPCH Bc 11 Manual Uplink DPCH Bd 15 Close Henu Channel (UARFCN) Parms 21 dBm Maximum Uplink Transmit Pouer Level Sys Type: UTRA FDD Active Cell Idle 2 of 4 IntRef Offset 1 of 3

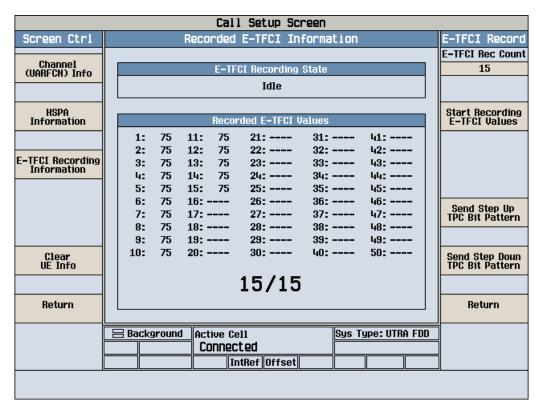
Example for HSPA Subtest 1, and other subtests following table, C11.1.3 (Gain Factors (β_c = 11 and β_d = 15))



Example: AG - Index = 20 for HSPA subtest 1

SPORTON INTERNATIONAL INC.

TEL: 886-3-327-3456 FAX: 886-3-328-4978 FCC ID: UZI-C325 Page Number : F4 of F6
Report Issued Date : Oct. 22, 2009
Report Version : Rev. 02



Example: Confirm that E-TFCI is equal to the target E-TFCI of 75 for sub-test 1

SPORTON INTERNATIONAL INC.

TEL: 886-3-327-3456 FAX: 886-3-328-4978 FCC ID: UZI-C325 Page Number : F5 of F6
Report Issued Date : Oct. 22, 2009
Report Version : Rev. 02



FCC SAR Test Report

Reference:

- [1] 941225 D01 SAR test for 3G devices v02, SAR Measurement Procedures for 3G Devices CDMA 2000/Ev-Do/WCDMA/HSDPA/HSPA Oct. 2007 Laboratory Division Office of Engineering and Technology Federal Communications Commission
- [2.] TS 34.121 Universal Mobile Telecommunications System (UMTS); Terminal Conformance Specification, Radio Transmission and Reception (FDD)
- [3.] HSUPA Measurement Guide with 8960 V7.5.0 Release 7 (2007-06) Ver.: v.02.18

SPORTON INTERNATIONAL INC.

TEL: 886-3-327-3456 FAX: 886-3-328-4978 FCC ID: UZI-C325 Page Number : F6 of F6
Report Issued Date : Oct. 22, 2009
Report Version : Rev. 02