

# Appendix A. Test Photos

FCC ID: UZ7MB82 Page No. : A1 of A15



# 1. Photographs of Conducted Emissions Test Configuration

<For Ant. 1>:



**FRONT VIEW** 



**REAR VIEW** 

FCC ID: UZ7MB82 Page No. : A2 of A15







**SIDE VIEW** 

FCC ID: UZ7MB82 Page No. : A3 of A15



### <For Ant. 6>:



## FRONT VIEW



### **REAR VIEW**

FCC ID: UZ7MB82 Page No. : A4 of A15







**SIDE VIEW** 

FCC ID: UZ7MB82 Page No. : A5 of A15



## 2. Photographs of Radiated Emissions Test Configuration

Test Configuration: 9kHz ~30MHz



**FRONT VIEW** 




**REAR VIEW** 

FCC ID: UZ7MB82 Page No. : A6 of A15





Test Configuration: 30MHz~1GHz / <For Ant. 1>:



**FRONT VIEW** 




**REAR VIEW** 

FCC ID: UZ7MB82 Page No. : A7 of A15





<For Ant. 6>:



**FRONT VIEW** 




**REAR VIEW** 

FCC ID: UZ7MB82 Page No. : A8 of A15





Test Configuration: Above 1GHz / <For Ant. 1>:



**FRONT VIEW** 




**REAR VIEW** 

FCC ID: UZ7MB82 Page No. : A9 of A15





<For Ant. 2>:



**FRONT VIEW** 




**REAR VIEW** 

FCC ID: UZ7MB82 Page No. : A10 of A15





<For Ant. 3>:



**FRONT VIEW** 




**REAR VIEW** 

FCC ID: UZ7MB82 Page No. : A11 of A15





<For Ant. 4>:



**FRONT VIEW** 




**REAR VIEW** 

FCC ID: UZ7MB82 Page No. : A12 of A15





<For Ant. 5>:



**FRONT VIEW** 




**REAR VIEW** 

FCC ID: UZ7MB82 Page No. : A13 of A15





<For Ant. 6>:



**FRONT VIEW** 




**REAR VIEW** 

FCC ID: UZ7MB82 Page No. : A14 of A15





<For Ant. 10>:



**FRONT VIEW** 



**REAR VIEW** 

FCC ID: UZ7MB82 Page No. : A15 of A15