

## Appendix A. Test Photos

FCC ID: UZ7MB82 Page No. : A1 of A9





## 1. Photographs of Conducted Emissions Test Configuration

<For Ant. 6>:



**FRONT VIEW** 



**REAR VIEW** 

FCC ID: UZ7MB82 Page No. : A2 of A9







**SIDE VIEW** 

FCC ID: UZ7MB82 Page No. : A3 of A9





## 2. Photographs of Radiated Emissions Test Configuration

Test Configuration: 9kHz ~30MHz



**FRONT VIEW** 




**REAR VIEW** 

FCC ID: UZ7MB82 Page No. : A4 of A9





Test Configuration: 30MHz~1GHz / <For Ant. 6>:



**FRONT VIEW** 



**REAR VIEW** 

FCC ID: UZ7MB82 Page No. : A5 of A9





Test Configuration: Above 1GHz / <For Ant. 4>:



**FRONT VIEW** 




**REAR VIEW** 

FCC ID: UZ7MB82 Page No. : A6 of A9





<For Ant. 5>:



**FRONT VIEW** 




**REAR VIEW** 

FCC ID: UZ7MB82 Page No. : A7 of A9





<For Ant. 6>:



**FRONT VIEW** 




**REAR VIEW** 

FCC ID: UZ7MB82 Page No. : A8 of A9





<For Ant. 10>:



**FRONT VIEW** 



**REAR VIEW** 

FCC ID: UZ7MB82 Page No. : A9 of A9