

Appendix A. Test Photos

FCC ID: UZ7AP7532 Page No. : A1 of A6






1. Photographs of Conducted Emissions Test Configuration

Test Mode: Mode 1



FRONT VIEW



REAR VIEW

FCC ID: UZ7AP7532 Page No. : A2 of A6





2. Photographs of Radiated Emissions Test Configuration

Test Configuration: $9kHz \sim 30MHz$ / Test Mode: Mode 2



FRONT VIEW




REAR VIEW

FCC ID: UZ7AP7532 Page No. : A3 of A6





Test Configuration: 30MHz~1GHz / Test Mode: Mode 2



FRONT VIEW




REAR VIEW

FCC ID: UZ7AP7532 Page No. : A4 of A6






Test Configuration: Above 1GHz / Test Mode: Mode 1



FRONT VIEW




REAR VIEW

FCC ID: UZ7AP7532 Page No. : A5 of A6






Test Mode: Mode 2



FRONT VIEW



REAR VIEW

FCC ID: UZ7AP7532 Page No. : A6 of A6