

Appendix A. Test Photos

FCC ID: UZ7AP7522 Page No. : A1 of A7





1. Photographs of Conducted Emissions Test Configuration

Test Mode: Mode 1



FRONT VIEW



REAR VIEW

FCC ID: UZ7AP7522 Page No. : A2 of A7





2. Photographs of Radiated Emissions Test Configuration

Test Configuration: 9kHz ~30MHz / Test Mode: Mode 2



FRONT VIEW



REAR VIEW

FCC ID: UZ7AP7522 Page No. : A3 of A7





Test Configuration: 30MHz~1GHz / Test Mode: Mode 2



FRONT VIEW




REAR VIEW

FCC ID: UZ7AP7522 Page No. : A4 of A7






Test Configuration: Above 1GHz / Test Mode: Mode 1



FRONT VIEW




REAR VIEW

FCC ID: UZ7AP7522 Page No. : A5 of A7






Test Mode: Mode 2



FRONT VIEW




REAR VIEW

FCC ID: UZ7AP7522 Page No. : A6 of A7






Test Mode: Mode 3



FRONT VIEW



REAR VIEW

FCC ID: UZ7AP7522 Page No. : A7 of A7