

Appendix A. Test Photos

FCC ID: UZ7AP7131 Page No. : A1 of A14





1. Photographs of Radiated Emissions Test Configuration

Test Configuration: 9kHz ~30MHz



FRONT VIEW




REAR VIEW

FCC ID: UZ7AP7131 Page No. : A2 of A14






Test Configuration: 30 MHz~1 GHz / Test Mode: Mode 1. EUT + Ant. 9



FRONT VIEW



REAR VIEW

FCC ID: UZ7AP7131 Page No. : A3 of A14








FCC ID: UZ7AP7131 Page No. : A4 of A14





Test Configuration: 30 MHz~1 GHz / Test Mode: Mode 2. EUT + Ant. 11



FRONT VIEW



REAR VIEW

FCC ID: UZ7AP7131 Page No. : A5 of A14








FCC ID: UZ7AP7131 Page No. : A6 of A14






Test Configuration: Above 1 GHz / Test Mode: Mode 1. EUT + Ant. 8



FRONT VIEW



REAR VIEW

FCC ID: UZ7AP7131 Page No. : A7 of A14








FCC ID: UZ7AP7131 Page No. : A8 of A14





Test Configuration: Above 1 GHz / Test Mode: Mode 2. EUT + Ant. 9



FRONT VIEW



REAR VIEW

FCC ID: UZ7AP7131 Page No. : A9 of A14








FCC ID: UZ7AP7131 Page No. : A10 of A14





Test Configuration: Above 1 GHz / Test Mode: Mode 3. EUT + Ant. 10



FRONT VIEW



REAR VIEW

FCC ID: UZ7AP7131 Page No. : A11 of A14








FCC ID: UZ7AP7131 Page No. : A12 of A14





Test Configuration: Above 1 GHz / Test Mode: Mode 4. EUT + Ant. 11



FRONT VIEW



REAR VIEW

FCC ID: UZ7AP7131 Page No. : A13 of A14







FCC ID: UZ7AP7131 Page No. : A14 of A14