

VMS-100s Test Setup Photos




Figure 1 – 30 MHz to 1 GHz, EUT Orientation X





Figure 2: 1 GHz to 2 GHz EUT Orientation X






Figure 3: 30 MHz to 1GHz, EUT Orientation Y






Figure 4: 1 GHz to 2 GHz EUT Orientation Y






Figure 5: 30 MHz to 1 GHz EUT Orientation Z





Figure 6: 1GHz to 2 GHz EUT Orientation Z