



Figure 1 - Radiated Emissions Test Setup, 30MHz - 1GHz






Figure 2 - Radiated Emissions Test Setup, $1-25~\mathrm{GHz}$






Figure 3 - Radiated Emissions Test Setup, X-axis






Figure 4 - Radiated Emissions Test Setup, y-axis






Figure 5 Radiated Emissions Test Setup, z-axis





Figure 6 - Conducted Emissions Test Setup, Conducted AC Emissions





Figure 7 - Conducted Emissions Test Setup, Conducted AC Emissions





Figure 8 - Conducted Emissions Test Setup, Conducted AC Emissions