
Appendix A. Test Photos

Page No. : A1 of A7 FCC ID : UUN-SR820

1 Photographs of Conducted Emissions Test Configuration



FRONT VIEW



REAR VIEW

Page No. : A2 of A7 FCC ID : UUN-SR820




SIDE VIEW


Page No. : A3 of A7 FCC ID : UUN-SR820

2 Photographs of Radiated Emissions Test Configuration

For radiated emissions 9kHz~30MHz



FRONT VIEW




REAR VIEW


Page No. : A4 of A7 FCC ID : UUN-SR820

For radiated emissions 30MHz~1GHz

RS232 Mode




FRONT VIEW




REAR VIEW

Page No. : A5 of A7 FCC ID : UUN-SR820

Scanner Mode




FRONT VIEW




REAR VIEW

Page No. : A6 of A7 FCC ID : UUN-SR820

For radiated emissions above 1GHz



FRONT VIEW



REAR VIEW

Page No. : A7 of A7 FCC ID : UUN-SR820