

9. SETUP PHOTOS

9.1. RADIATED EMISSION BELOW 30 MHz


9.1.1. STANDBY MODE






Page 25 of 30

9.1.2. CHARGING MODE







Page 26 of 30

9.2. RADIATED EMISSION ABOVE 30 MHz


9.2.1. STANDBY MODE






Page 27 of 30

9.2.2. CHARGING MODE






Page 28 of 30

9.3. AC LINE CONDUCTED EMISSIONS MEASUREMENT SETUP


9.3.1. STANDBY MODE





9.3.2. CHARGING MODE





END OF REPORT

Page 30 of 30