

Attachment 1: EUT Test Setup Photographs

Front View of Conducted Test Mode 1: Transmitter



Back View of Conducted Test Mode 1: Transmitter



Page: 1 of 5 Version:1.0



Front View of Conducted Test Mode 2: Charging with AC Adapter

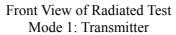



Back View of Conducted Test Mode 2: Charging with AC Adapter



Page: 2 of 5 Version:1.0





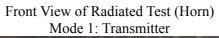



Back View of Radiated Test Mode 1: Transmitter



Page: 3 of 5 Version:1.0







Back View of Radiated Test (Horn) Mode 1: Transmitter



Page: 4 of 5 Version:1.0



Front View of Radiated Test Mode 2: Charging with AC Adapter



Back View of Radiated Test Mode 2: Charging with AC Adapter



Page: 5 of 5 Version:1.0