

# PHOTOGRAPHS OF THE TEST CONFIGURATION

Conducted Emission Test







1



# Radiated Emissions below 1 GHz Test (X-Axis)







2



# Radiated Emissions below 1 GHz Test (Y-Axis)







3



# Radiated Emissions below 1 GHz Test (Z-Axis)






4



# Radiated Emissions above 1 GHz Test (X-Axis)






5



# Radiated Emissions above 1 GHz Test (Y-Axis)






6



# Radiated Emissions above 1 GHz Test (Z-Axis)





7