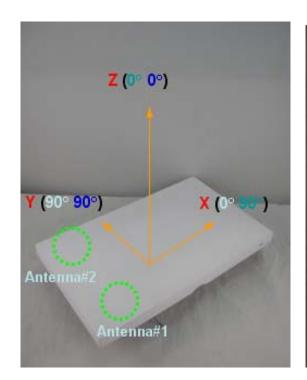

# Gluhwein Build-in Antenna Test Report



1.	Antenna Definition and Scanning Orientation	P.2
2.	Antenna Performance Summary BT Antenna	P.3
	Efficiency, Average Gain, Peak Gain	
	VSWR	
	Radiation Pattern	P.4
3.	Antenna Performance Summary DB Scanning Antenna	P.5
	Efficiency, Average Gain, Peak Gain	
	VSWR	
	Radiation Pattern	P.6
4	Isolation between antenna	P 7

## Antenna Definition and Scanning Orientation

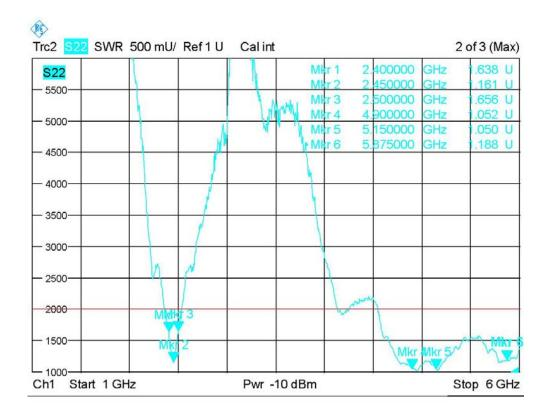


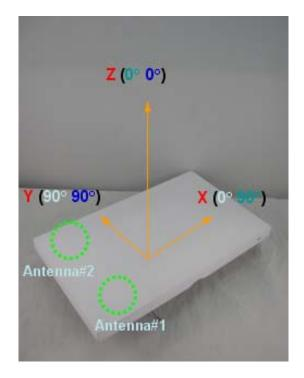



### Antenna Performance Summary-BT Antenna

Cisco P/N: 460-33070

Frequency (MHz)	3D			
	Efficiency	Avg. Gain	Peak Gain	
2400	61%	-2.1	3.4	
2450	71%	-1.5	4.1	
2500	68%	-1.7	4.2	




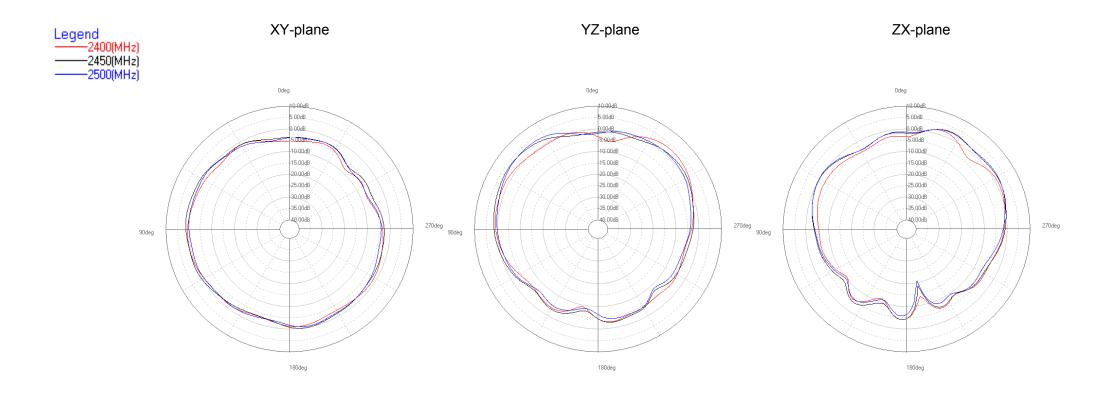




### **Radiation Pattern**



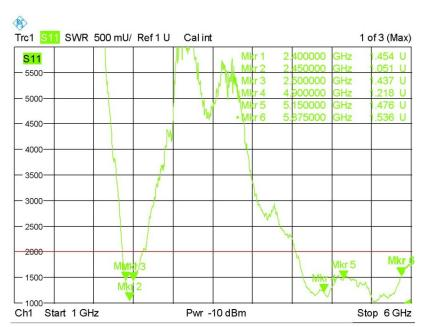


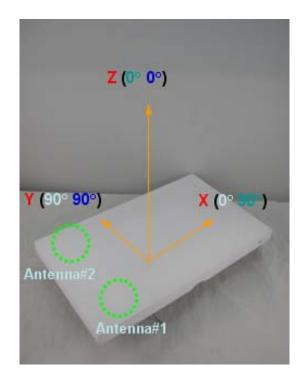


## Antenna Performance Summary-DB Scanning Antenna

Cisco P/N: 460-33060

Frequency	3D			
(MHz)	Efficiency	Avg. Gain	Peak Gain	
2400	75%	-1.3	5.4	
2450	73%	-1.4	5.7	
2500	69%	-1.6	4.7	
4900	70%	-1.5	6.0	
5150	69%	-1.6	6.1	
5350	69%	-1.6	5.7	
5475	73%	-1.4	6.2	
5725	67%	-1.7	5.8	
5875	64%	-1.9	6.5	




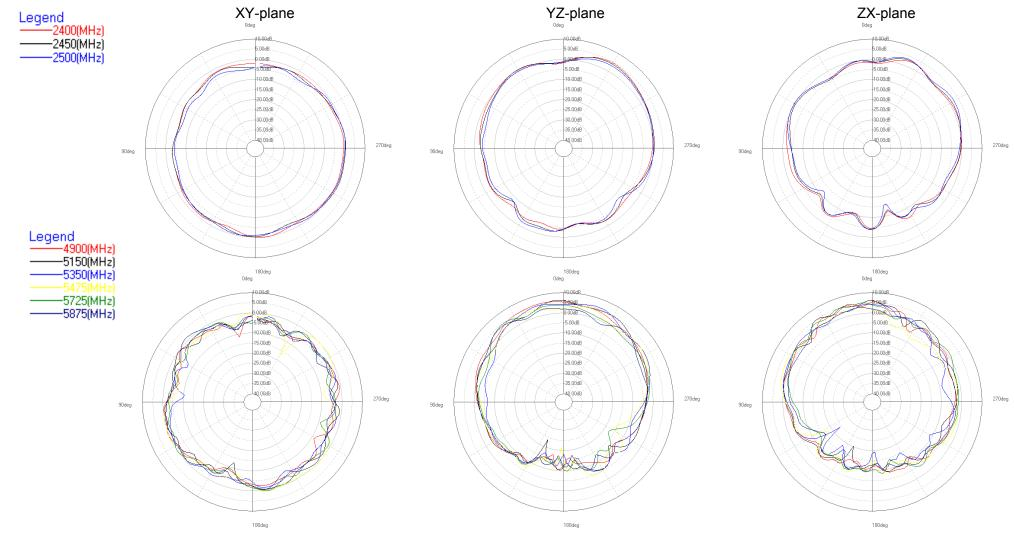




#### **Radiation Pattern**







#### Isolation

### Specification: Isolation >20dB →Pass

