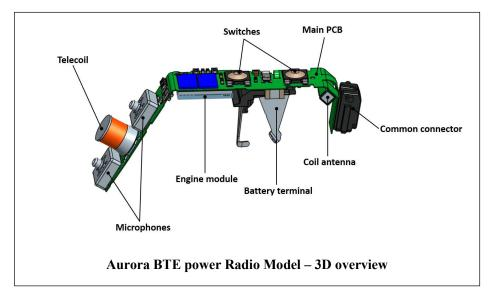


Oticon Radio Model - Quick Installation Guide

Radio Model Name: Aurora BTE power

The Aurora BTE power radio model contains two radio transceivers running at 3.84 MHz and 2.4 GHz and both implemented on a single hardware platform.



The radio model is implemented in an engine module mounted on the main PCB with connections to the antennas, the microphones, the speaker and the battery terminals. The radio model can be seen in 3D overview to the left:

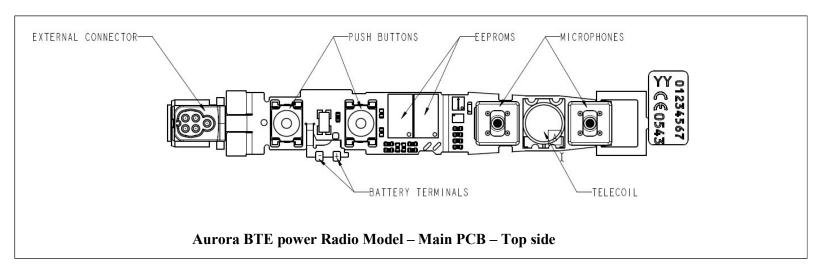
The 3.84 MHz radio is a low power, short range, and inductive radio transceiver working at a single channel at 3.84 MHz using MSK modulation with 320 kbit/s data rate and connected to a small coil antenna. The 2.4 GHz radio is a Bluetooth Low Energy (BLE) transceiver using GFSK modulation with 1 Mbit/s data rate also capable of proprietary modes with higher data rates and connected to a short PCB antenna.



Oticon Radio Model - Quick Installation Guide

Radio Model Name: Aurora BTE power

Below the main flex PCB of the Aurora BTE power radio model with the most important electrical and electro-mechanical components can be seen:



The most important part of the radio model is the Engine Module mounted on the main flex PCB, which connects it to both the EEPROM memory and all external connections: On the top side, these are the microphones, the battery terminals, the external connector and the push button.

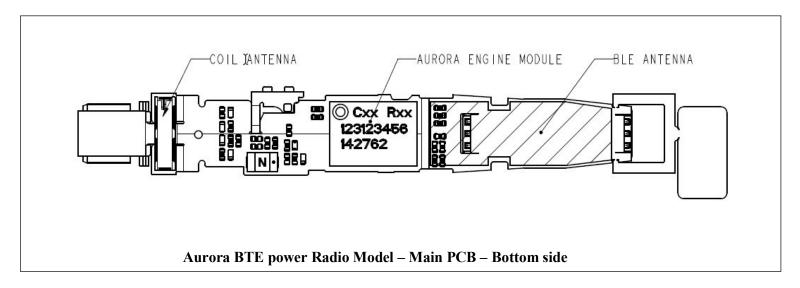
The Aurora BTE power radio model requires only a single cell battery and an external speaker to be attached and plastic shells, defining the industrial design of a hearing aid end product and holding everything together, in order to be operational.



Oticon Radio Model - Quick Installation Guide

Radio Model Name: Aurora BTE power

On the bottom, side of the main PCB of the Aurora BTE power radio model the connector for the speaker unit assembly (where the wire antenna for the Bluetooth radio is an integrated part), the programming connector, and EEPROM memory and coil antenna for the 3.84 MHz radio can be seen:



The most important parts inside the Engine module are a Digital-Signal-Processor (DSP), a radio Front-End (FE) chip for the 3.84 MHz radio part and an RF chip for the Bluetooth radio part - all mounted on a small rigid PCB again mounted on the main flex PCB. The Aurora BTE power radio model also includes all voltage regulators and buffered data programming inputs on-board. The DSP is the main processor controlling the functionality of both radios in the Aurora BTE power radio model.

The Aurora BTE power radio model is intended to be installed in Oticon, Bernafon, Sonic and affiliated wireless hearing aid devices of the BTE power (Receiver-In-The-Ear) wearing style.



Oticon Radio Model - Regulatory Label Information for USA & Canada

Radio Model Name: Aurora BTE power

Contains: FCC ID: U6XAUBTEP

IC: 7031A-AUBTEP

NOTICE:

This device complies with Part 15 of the FCC Rules and with RSS-210 and RSS-247 of Industry Canada.

Operation is subject to the following two conditions:

- (1) This device may not cause harmful interference, and
- (2) This device must accept any interference received, including interference that may cause undesired operation.

Changes or modifications made to this equipment not expressly approved by Oticon A/S may void the FCC authorization to operate this equipment.

Le présent appareil est conforme aux CNR d'Industrie Canada applicables aux appareils radio exempts de licence.

L'exploitation est autorisée aux deux conditions suivantes :

- (1) l'appareil ne doit pas produire de brouillage, et
- (2) l'utilisateur de l'appareil doit accepter tout brouillage radioélectrique subi, même si le brouillage est susceptible d'en compromettre le fonctionnement.



Oticon Radio Model - Regulatory Label Information for Japan

Radio Model Name: Aurora BTE power

Description: Radio module with 2.4 GHz low power transceiver to be integrated into Oticon, Bernafon, Sonic

hearing instruments and associated devices.

Regulatory label:




NB: The regulatory label for Japan is also included in the IFU for Japan.

This device is granted pursuant to the Japanese Radio Law (電波法) and the Japanese Telecommunications Business Law (電気通信事業法) under the grant ID n° 認証番号: 202-LSE124

This device should not be modified (otherwise, the granted designation number will become invalid) 本製品の改造は禁止されています。(適合証明番号などが無効となります。)

NB: The regulatory label is not shown on the radio module itself or any end products with it, since they are too small for the label to be readable without any optical aids or magnification. Below the radio module is shown on mm paper, indicating a size of about 7x10x31 mm.





Bernafon AG Morgenstrasse 131 P.O. Box 550 CH-3018 Bern, Switzerland

Phone +41 31 998 15 15 Fax +41 31 998 15 90 info@bernafon.ch, www.bernafon.com