



The Outdoor Motion Sensor alarms when motion is sensed. It is battery-powered, with a weatherproof enclosure.

Features

- IP55 weatherproof enclosure
- Adjustable detection range
- 5-year warranty

Enroll by placing the panel into wireless enrollment mode and sending an enrollment signal from the motion sensor.

Options for sending an Enrollment Signal

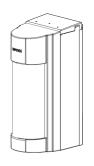
- Remove the battery tab, OR
- Remove the cover to trip tamper

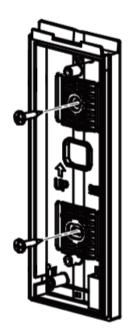
Install by loosening the mounting plate screw and removing the motion sensor body. Next punch out the mounting holes and secure the mounting plate to a surface. Finally place the motion sensor body back onto the mounting plate and tighten the mounting plate screw.

Mounting

- Mount 2.5 to 4 feet (0.8m to 1.2m) from the center of the sensor to ground.
- Mount vertically ensuring the sensor is not tilted.

Sensor direction can be changed by removing the cover and the direction locking part and then turning the sensor. After changing the sensor direction replace the direction locking part and cover.







Detection length can be changed from the default 40 feet (12m) detection length to a 8.2 feet (2.5m) detection length by adjusting sensitivity knob. Do not remove the upper lens.

MW sensitivity adjustment knob

Test the motion using **walk test mode** which is defaulted to be ON.

Turn OFF walk test mode once installation is complete. (Refer to Selectable Modes)

Replace the battery by removing the mounting plate and replacing the battery.

Pro Tips

Selectable Modes of operation are controlled by DIP switches that can be accessed by removing the cover.

Walk Test Mode will turn the LED on for 2 seconds when an object is detected and allows the motion to be tripped again every 5 seconds. Select normal mode after the sensor is installed and tested. Default: Walk Test Mode

Battery-Saving Timer controls how often the sensor can be tripped again and can be either 120 seconds or 5 seconds. Setting to 5 seconds will reduce battery life.

Default: 120 seconds

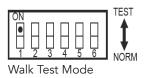
Alarm and Trouble Output should be set to N.C. Default: N.C.

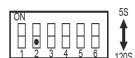
The LED can be turned ON to light when motion is detected. If OFF and the LED is lighting check if walk test mode is disabled.

Default: OFF

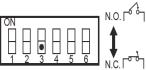
PIR Sensitivity is selectable between the standard sensitivity and low sensitivity.

Default: Standard Sensitivity

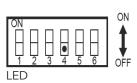


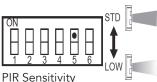


Battery Saving Timer



Alarm and Trouble Output





Motion catch performance is best when the motion sensor is positioned so a person would typically walk across the front of the motion sensor instead of directly toward the motion sensor.

Motion Detection Tips

- Provide a clear line-of-sight to the monitored area and remember that glass blocks infrared energy.
- Aim away from windows and sunlight.
- Aim away from air conditioners, heaters or heating/cooling vents.

Install in accordance with the Standard for Installation and Classification of Burglar and Holdup Alarm Systems, UL 681.

Zone Configuration

Location	Alarm Output			Panel Ch	Chime	Report to CS	
	Disarm	Away	Stay	Event		Alarm	Trouble
Front Porch, Gate Entrance, Deck	No	No	No	Yes	Toggle On or Off	No	Yes
Basement, Crawl Space, Storage Shed	No	Instant Alarm	Instant Alarm	Yes	On during disarm	Yes	Yes
Garage, Sunroom, Screened in Porch	No	Entry Delay	Entry Delay	Yes	On during disarm	Yes	Yes
Driveway, Sidewalk, Public Areas	No	No	No	No	Toggle On or Off	No	Yes

Top View (Sensor Direction)

Specifications

Side View

SIDE VIEW Position 1 (Default) 5m (16.7 ft) 10m 12m (33.3 ft) (40 ft) TOP VIEW Area of horizontal position D 5m (16.7 ft) 10m 12m (33.3 ft) (40 ft) MW 12m (40 ft) 10m 12m (33.3 ft) (40 ft) 5m (16.7 ft) 10m 12m (33.3 ft) (40 ft) 5m (16.7 ft) 10m 12m (33,3 ft) (40 ft) 12m 10m (40 ft) (33,3 ft) 10m 12m (33.3 ft) (40 ft) 5m (16.7 ft) 5m (16.7 ft)

Specifications

Physical				
Housing Dimensions	7.0 x 2.7 x 2.1 inches (17.7 x 6.8 x 5.2 cm)			
Weight with Battery	6.4 ounces (180 grams)			
Mounting Fasteners	#4 or #6 screws (not provided)			
Environmental				
Operating Temperature Maximum Humidity Weatherproof	-4 to 140°F (-20 to 60°C) 95% non-condensing relative humidity IP55			
Sensor Specifications				
Frequency	433.92 MHz			
Replacement Battery	One Panasonic CR123A			
Nominal Battery Life	2 years (500 trips per day), 5 years (150 trips per day)			
Battery Voltage	3.0 VDC (Nominal), 2.3 VDC (Low)			
Current Draw	30 mA (Maximum), 11.2 uA (Quiescent)			
Mounting Height	2.5 to 4 feet (0.8 to 1.2m)			
Detection Length	Default: 40 feet (12m), Optional: 8.2 feet (2.5m)			
Detectable Speed	1 to 5 feet per second (0.3 to 1.5 metres per second)			
Transmitted Indications	Motion, Cover Tamper, Wall Tamper, Low Battery, Supervision			
Certification				
RE160, RE260, RE260T,	UL639, ULC-S309-03, ETL, FCC, IC, RCM			
RE360, RE660	EN 50131-2-2, EN 60950-1, EN 300 220, EN 301 489,			
	CE Security Grade 2, CE Environmental Class 2			

Specifications subject to change without notice

WARRANTY

Alula will replace all non-portable products that are defective in their first five (5) years, and all portable products that are defective in their first two (2) years.

TRADEMARKS

Alula and Connect+ are trademarks owned by Alula Holdings, LLC.

IC NOTICE

This device complies with Industry Canada license-exempt RSS standard(s). Operation is subject to the following two conditions:

- (1) This device may not cause interference, and
- (2) This device must accept any interference, including interference that may cause undesired operation of the device.

Le présent appareil est conforme aux cnr d'Industrie Canada applicables aux appareils radio exempts de licence. L'exploitation est autorisée aux deux conditions suivantes:

- (1) L'appareil ne doit pas produire de brouillage, et
- (2) L'utilisateur de l'appareil doit accepter tout brouillage radioélectrique subi, même si le brouillage est susceptible d'en compromettre le fonctionnement.

IC: 8310A-RE107, 8310A-RE207, 8310A-RE307

FCC NOTICE

This device complies with Part 15 of the FCC rules. Operation is subject to the following two conditions:

- (1) This device may not cause harmful interference.
- (2) This device must accept any interference that may be received, including interference that may cause undesired operation.

Changes or modifications not expressly approved by Alula could void the user's authority to operate this equipment.

FCC ID: U5X-RE107, U5X-RE207, U5X-RE307

CE DECLARATION OF CONFORMITY

Hereby, Alula declares that this RE653-CE is in compliance with the essential requirements and other relevant provisions of directive 1999/5/EC.

(This declaration can be translated to other languages via a myriad of translation tools found on the Internet.)