


# **Photographs of the Test Configuration**

**Conducted Emission Test (Adapter mode) (Mode 1)** 






Report No.: FD942301-02 Page: : 1 of 10



# Conducted Emission Test (USB mode)\_(Mode 2)






Report No.: FD942301-02 Page: : 2 of 10



## Conducted Emission Test (Cradle mode)\_(Mode 3)






Report No.: FD942301-02 Page: : 3 of 10



## Conducted Emission Test (Adapter mode) (Mode 4)






Report No.: FD942301-02 Page: : 4 of 10



# Conducted Emission Test (USB mode)\_(Mode 5)







Report No.: FD942301-02 Page: : 5 of 10



# Conducted Emission Test (Cradle mode)\_(Mode 6)







Report No.: FD942301-02 Page: : 6 of 10



#### Radiated Emission Below 1GHz Test (Cradle mode) (Mode 1)







Report No.: FD942301-02 Page: : 7 of 10



Radiated Emission Below 1GHz Test (Cradle mode) (Mode 2)







Report No.: FD942301-02 Page: : 8 of 10



#### Radiated Emission Above 1GHz Test (Cradle mode) (Mode 1)







Report No.: FD942301-02 Page: : 9 of 10



#### Radiated Emission Above 1GHz Test (Cradle mode) (Mode 2)





Report No.: FD942301-02 Page: : 10 of 10