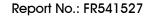


Appendix B. Radiated Emission Co-location Report

FCC ID: U2M-IAP8250AG Page No. : B1 of B3

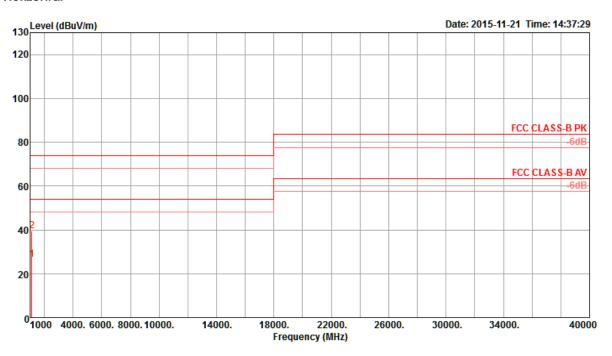




1. Results of Radiated Emissions for Co-located

Temperature	25 ℃	Humidity	55%
Test Engineer	Stim Sung	Configurations	2.4GHz + 5GHz

Horizontal

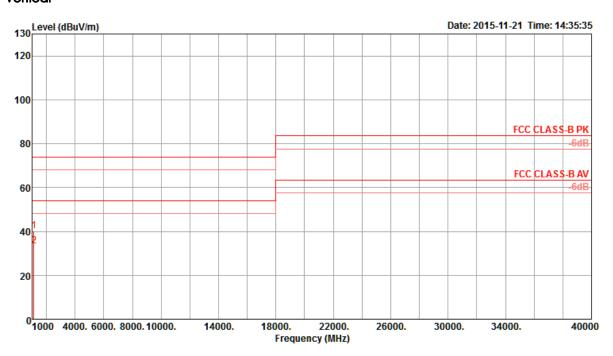


	Freq	Level	Limit Line					Preamp Factor	T/Pos	A/Pos	Remark	Pol/Phase
	MHz	$\overline{\text{dBuV/m}}$	$\overline{\mathtt{dBuV/m}}$	dB	dBu∀	dB	dB/m	dB	deg	Cm		
1 2	1124.95 1127.82										Average Peak	HORIZONTAL HORIZONTAL

FCC ID: U2M-IAP8250AG Page No. : B2 of B3



Vertical



F	req	Level		Over Limit					T/Pos	A/Pos	Remark	Pol/Phase
	MHz	dBuV/m	$\overline{dBuV/m}$	dB	dBu∀	dB	dB/m	dB	deg	Cm		
				-33.81 -20.74					120 120		Peak Average	VERTICAL VERTICAL

FCC ID: U2M-IAP8250AG Page No. : B3 of B3