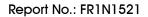


Appendix A. Test Photos

FCC ID: TX2RTL8192DEB8 Page No. : 1 of 12





1. Photographs of Conducted Emissions Test Configuration

Test Mode: Mode 1

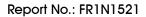


FRONT VIEW




REAR VIEW


FCC ID: TX2RTL8192DEB8 Page No. : 2 of 12







FCC ID: TX2RTL8192DEB8 Page No. : 3 of 12





Test Mode : Mode 2




FRONT VIEW



REAR VIEW


FCC ID: TX2RTL8192DEB8 Page No. : 4 of 12







FCC ID: TX2RTL8192DEB8 Page No. : 5 of 12





2. Photographs of Radiated Emissions Test Configuration

Test Configuration: 9kHz ~30MHz

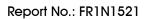


FRONT VIEW



REAR VIEW

FCC ID: TX2RTL8192DEB8 Page No. : 6 of 12






Test Configuration: 30MHz~1GHz / Mode 1




FRONT VIEW



REAR VIEW

FCC ID: TX2RTL8192DEB8 Page No. : 7 of 12





Test Configuration: 30MHz~1GHz / Mode 2




FRONT VIEW




REAR VIEW

FCC ID: TX2RTL8192DEB8 Page No. : 8 of 12





Test Configuration: Above 1GHz / Mode 1




FRONT VIEW




REAR VIEW


FCC ID: TX2RTL8192DEB8 Page No. : 9 of 12








FCC ID: TX2RTL8192DEB8 Page No. : 10 of 12





Test Configuration: Above 1GHz / Mode 2

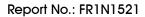


FRONT VIEW



REAR VIEW

FCC ID: TX2RTL8192DEB8 Page No. : 11 of 12







FCC ID: TX2RTL8192DEB8 Page No. : 12 of 12