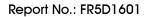


Appendix A. Test Photos

FCC ID: TX2-RTL8723DE Page No. : A1 of A13





1. Photographs of Conducted Emissions Test Configuration

Test Mode: Mode 1

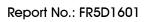


FRONT VIEW




REAR VIEW

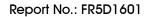
FCC ID: TX2-RTL8723DE Page No. : A2 of A13








FCC ID: TX2-RTL8723DE Page No. : A3 of A13





2. Photographs of Radiated Emissions Test Configuration

Test Configuration: 30MHz~1GHz / Test Mode: Mode 2



FRONT VIEW




REAR VIEW

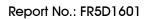
FCC ID: TX2-RTL8723DE Page No. : A4 of A13









FCC ID: TX2-RTL8723DE Page No. : A5 of A13





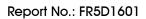


FRONT VIEW




REAR VIEW


FCC ID: TX2-RTL8723DE Page No. : A6 of A13









FCC ID: TX2-RTL8723DE Page No. : A7 of A13







FRONT VIEW




REAR VIEW


FCC ID: TX2-RTL8723DE Page No. : A8 of A13









FCC ID: TX2-RTL8723DE Page No. : A9 of A13







FRONT VIEW




REAR VIEW


FCC ID: TX2-RTL8723DE Page No. : A10 of A13









FCC ID: TX2-RTL8723DE Page No. : A11 of A13








FRONT VIEW




REAR VIEW

FCC ID: TX2-RTL8723DE Page No. : A12 of A13







FCC ID: TX2-RTL8723DE Page No. : A13 of A13