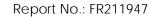


Appendix A. Test Photos

FCC ID: TX2-RTL8723AS Page No. : A1 of A11





1. Photographs of Conducted Emissions Test Configuration

Test Mode: Mode 1 / Mode 2

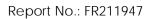


FRONT VIEW



REAR VIEW

FCC ID: TX2-RTL8723AS Page No. : A2 of A11

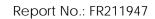






SIDE VIEW

FCC ID: TX2-RTL8723AS Page No. : A3 of A11





Test Mode: Mode 5 / Mode 6




FRONT VIEW



REAR VIEW

FCC ID: TX2-RTL8723AS Page No. : A4 of A11

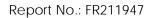






SIDE VIEW

FCC ID: TX2-RTL8723AS Page No. : A5 of A11





2. Photographs of Radiated Emissions Test Configuration

Test Configuration: 9kHz ~30MHz

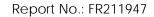


FRONT VIEW




REAR VIEW

FCC ID: TX2-RTL8723AS Page No. : A6 of A11






Test Configuration: 30MHz~1GHz
Test Mode: Mode 1 / Mode 2



FRONT VIEW




REAR VIEW

FCC ID: TX2-RTL8723AS Page No. : A7 of A11





Test Mode: Mode 5 / Mode 6




FRONT VIEW




REAR VIEW

FCC ID: TX2-RTL8723AS Page No. : A8 of A11









CLOSE VIEW

FCC ID: TX2-RTL8723AS Page No. : A9 of A11





Test Configuration: Above 1GHz
Test Mode: Mode 3 / Mode 4




FRONT VIEW



REAR VIEW

FCC ID: TX2-RTL8723AS Page No. : A10 of A11






Test Mode: Mode 7 / Mode 8



FRONT VIEW



REAR VIEW

FCC ID: TX2-RTL8723AS Page No. : A11 of A11