

## Appendix A. Test Photos

FCC ID: TX2-RTL8711AM Page No. : A1 of A13






## 1. Photographs of Conducted Emissions Test Configuration

Test Mode: Mode 3



**FRONT VIEW** 



**REAR VIEW** 

FCC ID: TX2-RTL8711AM Page No. : A2 of A13







FCC ID: TX2-RTL8711AM Page No. : A3 of A13





## 2. Photographs of Radiated Emissions Test Configuration

Test Configuration:  $9kHz \sim 30MHz$  / Test Mode: Mode 2



**FRONT VIEW** 



**REAR VIEW** 

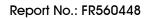
FCC ID: TX2-RTL8711AM Page No. : A4 of A13








FCC ID: TX2-RTL8711AM Page No. : A5 of A13





Test Configuration: 30MHz~1GHz / Test Mode: Mode 2



FRONT VIEW



**REAR VIEW** 

FCC ID: TX2-RTL8711AM Page No. : A6 of A13








FCC ID: TX2-RTL8711AM Page No. : A7 of A13






Test Configuration: Above 1GHz / Test Mode: Mode 1



**FRONT VIEW** 



**REAR VIEW** 

FCC ID: TX2-RTL8711AM Page No. : A8 of A13





FCC ID: TX2-RTL8711AM Page No. : A9 of A13





Test Configuration: Above 1GHz / Test Mode: Mode 2



**FRONT VIEW** 



**REAR VIEW** 

FCC ID: TX2-RTL8711AM Page No. : A10 of A13








FCC ID: TX2-RTL8711AM Page No. : A11 of A13






Test Configuration: Above 1GHz / Test Mode: Mode 3



**FRONT VIEW** 



**REAR VIEW** 

FCC ID: TX2-RTL8711AM Page No. : A12 of A13







FCC ID: TX2-RTL8711AM Page No. : A13 of A13