



Photographs of the Test Configuration

Dipole antenna

Conducted Emission Test







Report No.: FR531001 Page: : 1 of 16



Conducted Emission Test






Report No.: FR531001 Page: : 2 of 16



PIFA antenna

Conducted Emission Test






Report No.: FR531001 Page: : 3 of 16



Conducted Emission Test







Report No.: FR531001 Page: : 4 of 16



Dipole antenna, 100mm antenna cable

Radiated Emission Below 1GHz Test






Report No.: FR531001 Page: : 5 of 16



Radiated Emission Below 1GHz Test







Report No.: FR531001 Page: : 6 of 16



Dipole antenna, 265mm antenna cable

Radiated Emission Below 1GHz Test






Report No.: FR531001 Page: : 7 of 16



Radiated Emission Below 1GHz Test







Report No.: FR531001 Page: : 8 of 16



Dipole antenna, 100mm antenna cable


Radiated Emission Above 1GHz Test






Report No.: FR531001 Page: : 9 of 16








Report No.: FR531001 Page: : 10 of 16







Report No.: FR531001 Page: : 11 of 16



PIFA antenna

Radiated Emission Below 1GHz Test







Report No.: FR531001 Page: : 12 of 16



Radiated Emission Below 1GHz Test







Report No.: FR531001 Page: : 13 of 16



PIFA antenna


Radiated Emission Above 1GHz Test





Report No.: FR531001 Page: : 14 of 16








Report No.: FR531001 Page: : 15 of 16





Report No.: FR531001 Page: : 16 of 16