

#### PHOTOGRAPHS OF THE TEST CONFIGURATION

Conducted Emission Test (EUT with PIFA antenna)












# Conducted Emission Test (EUT with Dipole antenna)









Radiated Emissions Test
Above 1GHz (EUT with PIFA antenna)








# Radiated Emissions Test Above 1GHz (EUT with Dipole antenna)








#### Radiated Emissions Test Below 1GHz (EUT with PIFA antenna)











### Radiated Emissions Test Below 1GHz (EUT with Dipole antenna)



