


1. Photographs of Conducted Emissions Test Configuration - USB mode




Front view



Side view

Sporton International Inc. Page No. : H1 of H7



Under table view

Sporton International Inc. Page No. : H2 of H7



2. Photographs of Conducted Emissions Test Configuration - Adapter mode




Front view



Side view

Sporton International Inc. Page No. : H3 of H7



Under table view

Sporton International Inc. Page No. : H4 of H7



Appendix H **Test Photos**

3. Photographs of Radiated Emissions Test Configuration - USB mode For radiated emissions 30MHz~1GHz



Front view




Rear view

: H5 of H7 Sporton International Inc. Page No.

For radiated emissions above 1GHz



Front view




Rear view

Sporton International Inc. Page No. : H6 of H7



4. Photographs of Radiated Emissions Test Configuration - Adapter mode For radiated emissions 30MHz~1GHz



Front view



Rear view

Sporton International Inc.

-THE END---

Report No. : FR1N1703AD

: H7 of H7 Page No.