



Inside View of the EUT




Front View of the PCB

FCC Test Report Page 29 of 30



Rear View of the PCB

PCB antenna (marked by red line)



Closer view of the PCB antenna (from L2 to L1)

FCC Test Report Page 30 of 30