

# Test setup photos of EUT



## 1. Orthogonal plane of EUT

- The testing was set in the three orthogonal planes and measured for each position (X, Y, Z).

#### X-axis




#### Y-axis







## Z-axis





# 2. Photo of Radiated Spurious Emission Test (Below 1 ( )







# 3. Photo of Radiated Spurious Emission Test (Above 1 (社)



### 4. Photo of Conducted Test

