


Test setup photos of EUT



1. Orthogonal planes of EUT - The testing was set in the below orthogonal planes and measured.

X-axis



Y-axis











2. Photos of Radiated Spurious Emission Test (Below 1 🕮)







3. Photo of Radiated Spurious Emission Test (Above 1 🕀)

