


Test setup photos of EUT




1. Orthogonal plane of EUT

- The testing was set in the three orthogonal planes and measured for each position (X, Y, Z).

X-axis



Y-axis






Z-axis





2. Photos of Radiated Spurious Emission Test (Below 1 健)








3. Photo of Radiated Spurious Emission Test (Above 1 础)



4. Photo of Conducted test





5. Photo of DFS test

