

Test setup photos of EUT



1. Orthogonal plane of EUT


- The testing was set in the below orthogonal plane and measured.


X-axis






2. Photo of Radiated Spurious Emission Test (Below 1 健)







3. Photo of Radiated Spurious Emission Test (Above 1 @)



4. Photos of DFS Test

