

PHOTOGRAPHS OF THE TEST CONFIGURATION


CONDUCTED EMISSION TEST








RADIATED EMISSION TEST (Below 1GHz, CHIP antenna)














RADIATED EMISSION TEST (Above 1GHz, CHIP antenna)













RADIATED EMISSION TEST (Below 1GHz, Monopole antenna)








RADIATED EMISSION TEST (Above 1GHz, Monopole antenna)














RADIATED EMISSION TEST (Below 1GHz, PIFA antenna)









RADIATED EMISSION TEST (Above 1GHz, PIFA antenna)













RADIATED EMISSION TEST (Below 1GHz, Dipole antenna)







RADIATED EMISSION TEST (Above 1GHz, Dipole antenna)

