



Photographs of the Test Configuration

Conducted Emission Test (Chip Antenna)










Conducted Emission Test (Chip Antenna)



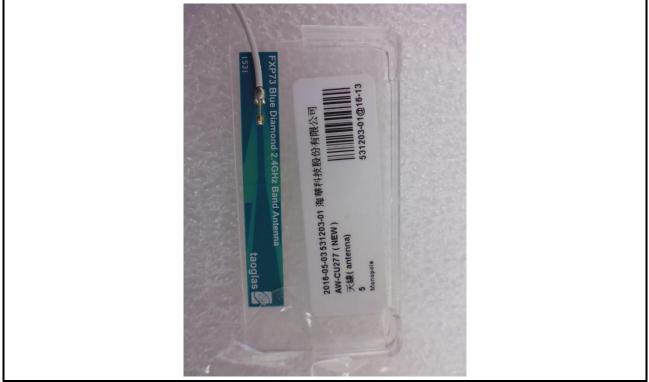
Conducted Emission Test (Monopole Antenna)








Conducted Emission Test (Monopole Antenna)





Conducted Emission Test (Dipole Antenna)










Conducted Emission Test (Dipole Antenna)




Conducted Emission Test (PIFA Antenna)








Conducted Emission Test (PIFA Antenna)










Radiated Emission Below 1GHz Test (Chip Antenna)





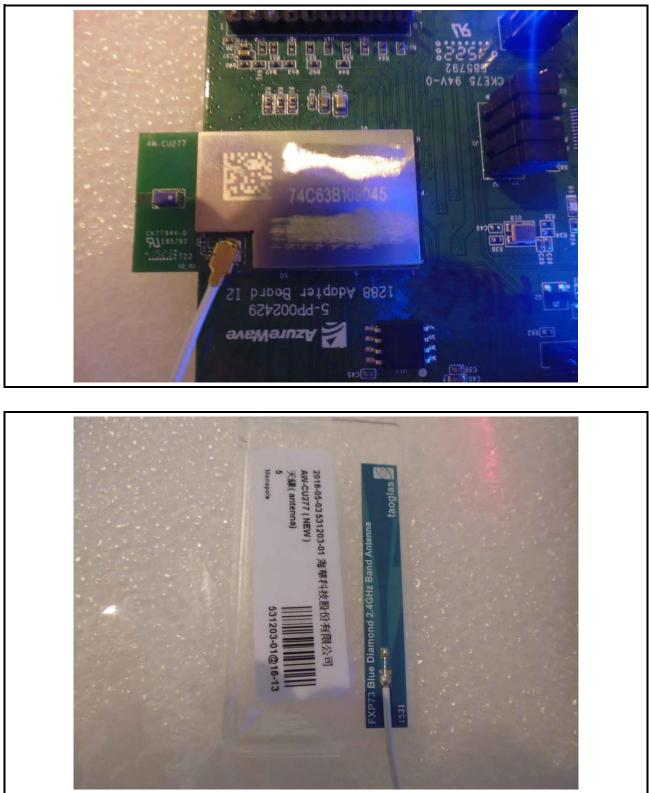
Radiated Emission Below 1GHz Test (Chip Antenna)






Radiated Emission Below 1GHz Test (Monopole Antenna)






Radiated Emission Below 1GHz Test (Monopole Antenna)





Radiated Emission Below 1GHz Test (Dipole Antenna)







Radiated Emission Below 1GHz Test (Dipole Antenna)



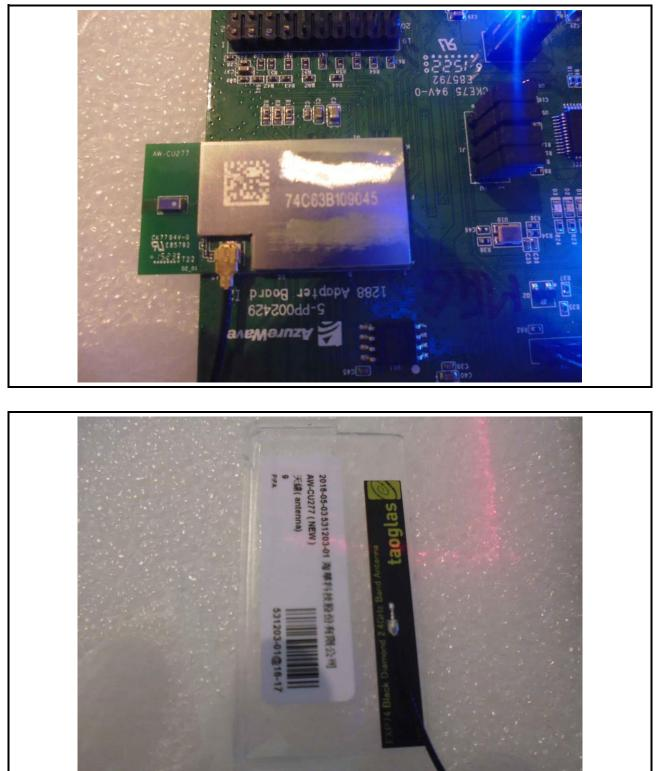




Radiated Emission Below 1GHz Test (PIFA Antenna)









Radiated Emission Below 1GHz Test (PIFA Antenna)





Radiated Emission Above 1GHz Test (Chip Antenna)






Radiated Emission Above 1GHz Test (Chip Antenna)








Radiated Emission Above 1GHz Test (Monopole Antenna)





Radiated Emission Above 1GHz Test (Monopole Antenna)















Radiated Emission Above 1GHz Test (Dipole Antenna)





Radiated Emission Above 1GHz Test (Dipole Antenna)









Radiated Emission Above 1GHz Test (Dipole Antenna)





Radiated Emission Above 1GHz Test (PIFA Antenna)





anemainz

Radiated Emission Above 1GHz Test (PIFA Antenna)

C38





Radiated Emission Above 1GHz Test (PIFA Antenna)