TEST SETUP PHOTO

1. Conducted Emission setup photo

1.1. Front




1.2 Rear




2. Radiated Emission setup photo

30 MHz ~ 1 000 MHz


2.1.1 Front



2.1.2 Rear



Above 1 GHz 2.2.1 Front



2.2.2 Front

